RIVER RIDGE

COMMUNITY DEVELOPMENT
DISTRICT
October 24, 2023
BOARD OF SUPERVISORS
REGULAR MEETING
AGENDA

AGENDA LETTER

River Ridge Community Development District OFFICE OF THE DISTRICT MANAGER

2300 Glades Road, Suite 410W • Boca Raton, Florida 33431 Phone (561) 571-0010 • Fax (561) 571-0013 • Toll-free: (877) 276-0889

October 17, 2023

Board of Supervisors River Ridge Community Development District

Dear Board Members:

ATTENDEES:

Please identify yourself each time you speak to facilitate accurate transcription of meeting minutes.

The Board of Supervisors of the River Ridge Community Development District will hold a Regular Meeting on October 24, 2023 at 1:00 p.m., in the Sound Room at the River Club Conference Center (Second Floor of Fitness Center), 4784 Pelican Sound Boulevard, Estero, Florida 33928, and via Zoom at https://us02web.zoom.us/j/83318572513, Meeting ID: 833 1857 2513 or telephonically at 1-929-205-6099, Meeting ID: 833 1857 2513. The agenda is as follows:

- 1. Call to Order/Roll Call
- 2. Public Comments: Agenda Items (5 minutes per speaker)
- 3. Update: Premier Lakes, Inc. [Alex Kurth]
 - Update: Canna Lilly Trimming of River 7 and River 8
- 4. Continued Discussion: Safety Hazard Request Letter [Pelican Sound Dr. and Pelican Sound Blvd. Intersection]
 - Discussion: Traffic Calming
 - Consideration of Quote to Conduct Traffic Count During Season
- 5. Continued Discussion/Consideration of Proposals to Install Geo-Filter Tube Erosion Barrier System and Sod at Lake E-8A
- 6. Ratification of NPDES Year 6 Annual Report
- 7. Continued Discussion/Update: Irrigation Water Resource [Eric Long PSGRC]
- 8. Acceptance of Unaudited Financial Statements as of September 30, 2023
 - A. Budget Variance
 - B. Breakdown
 - C. Proposed Budget 2023-2029 [5 Year Plan]

- 9. Approval of September 26, 2023 Regular Meeting Minutes
 - Active Action and Agenda Items
- 10. Staff Reports
 - A. District Counsel: Woodward Pires & Lombardo, P.A.
 - B. District Engineer: *Hole Montes, Inc.*
 - C. District Manager: Wrathell, Hunt and Associates, LLC
 - I. Key Activity Dates
 - II. NEXT MEETING DATE: November 28, 2023 at 1:00 PM
 - o QUORUM CHECK

SEAT 1	James (Jim) Gilman	IN PERSON	PHONE	No
SEAT 2	BOB SCHULTZ	In Person	PHONE	☐ N o
SEAT 3	Kurt Blumenthal	☐ In Person	PHONE	□No
SEAT 4	TERRY MOUNTFORD	In Person	PHONE	□No
SEAT 5	Bob Twombly	In Person	PHONE	□No

- 11. Supervisors' Requests and Public Comments (5 minutes per speaker)
- 12. Adjournment

les Adams

Should you have any questions, please do not hesitate to contact me directly at (239) 989-2939.

Sincerely,

Cleo Adams
District Manager

5

8360 CURRENCY DR., SUITE 1 / RIVIERA BEACH, FLORIDA 33404 - (561) 845-6381 WWW.ANCHORMARINESERVICES.COM (561) 845-7361 (FAX) (877) 844-6381 Toll Free

TO: Wrathell, Hunt. & Assocociates

ATTN: Shane Willis

FROM: ANCHOR MARINE SERVICES

DATE: August 21, 2023

PROPOSAL#: 2295

LOCATION: River Ridge Lake #E8A

Anchor Marine Services, Inc. is pleased to provide the following quotation for the installation of Geo-Filter™ Tube (GFT™) erosion barrier as follows:

Anchor Marine Services, Inc. will provide all labor, material, equipment, crew, mobilization and demobilization necessary to install Geo-Filter™ Tube Erosion Barrier System.

This process includes 1 runs of GFT™ and will restore a total of 1,130 linear feet of shoreline. The bottom GFT will consist of Non Woven material.

The exposed GFT installation will be graded into the existing bank grade and covered with Coco Mat. Sod is not included in the price.

Our prices are based on mobilizing to the site one time and performing all work continuously. Should customers' schedule result in additional mobilization, fees will apply.

No heavy equipment will be used and little if any disruption of normal property use will be necessary.

The project start date is subject to work in progress and previously scheduled work. Scheduling is upon receipt of signed contract.

The estimated progress is 100 to 150 ft. of GFT™ installed per day.

Upon request, Anchor Marine Services will supply you with a Certificate of Insurance prior to the start of work.

In the event of any unforeseen conditions, contractor must give customer immediate notification. Contractor will provide a reasonable market price for the additional work. If acceptable, it will be incorporated into the contract as a change order. If it is not acceptable, the contract will be null and void. No monies will be refunded to the customer and any additional costs expended will be the responsibility of the customer.

Applicable law: This agreement will be governed by and construed in accordance with the laws of the State of Florida. Venue and jurisdiction of any action or proceeding arising out of or connected with this agreement shall lie exclusively in the state courts of competent jurisdiction, in and for Palm Beach County Florida. The parties expressly waive all other jurisdiction and venue. Parties also waive trial by jury.

Attorney Fees and cost: In connection with any litigation, including appellate and bankruptcy proceedings, arising out of this agreement, the prevailing party will be entitled to recover reasonable attorney's fees and costs.

Interest Provision: By signing this contract I/We agree to pay all purchases when due and/or by the time specified in the contract. If the purchaser is a corporation, the corporation agrees to be responsible and pay for any purchases made pursuant to this application.

If it becomes necessary to affect collections, both I/we and the corporation will pay reasonable attorney's fees and court costs. Interest shall be due and payable at the rate of 1 ½ per month on the balance of each purchase which remains unpaid after the last day of the month. A designation of payment is required on jobs where real property is being improved. This agreement will remain in effect until a new contract is submitted or until revoked, in writing, regardless of any subsequent change in the legal status of the purchaser.

Thank you for allowing Anchor Marine Services the opportunity to bid on your erosion control project. Anchor Marine Services has been established for over 30 years.

We developed and trademarked the Geo-Filter™ Tube.

Please note – all invoicing will be based on actual measured amount of GFT™ installed.

PROPOSAL TOTAL \$51,980.00

PAYMENT TERMS: Completed work will be invoiced monthly and paid by the tenth of the following month.

SUBMITTED ACCEPTED

BRIAN HOOCK, PRESIDENT ANCHOR MARINE SERVICES

AUTHORIZED SIGNATURE

Please visit our web site at www.anchormarineservices.com

6

2300 Glades Road, Suite 410W; Boca Raton, FL 33431 October 25, 2023

Anna Lomasney NPDES Stormwater Program Florida Department of Environmental Protection 2600 Blair Stone Road, MS 3585, Tallahassee, FL 32399

Re: Lee County NPDES Permit FLS000035-004

River Ridge Community Development District Year 6 Annual Report

Dear Ms. Lomasney,

This letter is an attachment to the approved Annual Report form for Year 5 and is intended to address the items listed below:

- · Any changes to Responsible Authority and Designated Stormwater Management Program Contact
- Identification of previously unidentified waterbodies receiving discharges
- Summary of pollutant loading reductions due to changes in stormwater system
- Revisions to SWMP in response to past 2 permit cycle pollutant loading increases
- Existing Monitoring Plan
- TMDL Implementation for prioritized waterbodies with a nutrient TMDL

River Ridge Community Development District (RR CDD) became a Lee County NPDES permit co-permittee in 2004 when Cycle 2 of FLS000035 became effective. RR CDD has fully participated to the extent of its stormwater structural controls ownership allows and intends to continue as needed to meet future Cycle 5 permit requirements.

Both the Responsible Authority and Designated Stormwater Management Program contacts remain the same as recent Year 4 and 5 annual reports. The Responsible Authority and Designated Stormwater Management Contact has been the District Manager and would be subject to change by Board of Supervisor decision in the future.

RR CDD is a completed residential development with all discharges limited to unchanged waterbodies since becoming a co-permittee.

The RR CDD stormwater system remains unchanged with regular operation and maintenance activities only to maintain the established stormwater ponds and other structural controls that provide pollutant reduction benefits.

Pollutant loading calculations included in the Cycle 3 and 4 permits remain essentially the same due to no changes in land uses within RR CDD.

For the previous cycles and Cycle 4 of the permit, RR CDD has used the Lee County Monitoring Station 47A-4GR and intends to continue this reliance on Lee County Monitoring Plan.

RR CDD does not discharge into a nutrient prioritized waterbody and monitors the development of prioritized water bodies by Lee County.

Sincerely.

Chesley E. Adams, Jr.

District Manager

River Ridge Community Development District



Annual Report Form For Individual NPDES Permits For Municipal Separate Storm Sewer Systems (RULE 62-624.600(2), F.A.C.)

- This Annual Report Form must be completed and submitted to the Department to satisfy the annual reporting requirements established in Rule 62-624.600, F.A.C.
- Submit this fully completed and signed form and any REQUIRED attachments by email to the NPDES Stormwater Program Administrator or to the MS4 coordinator (http://www.dep.state.fl.us/water/stormwater/npdes/contacts.htm). Files larger than 10MB may be placed on the FTP site at: ftp://ftp.dep.state.fl.us/pub/NPDES Stormwater/. After uploading files, email the MS4 coordinator or NPDES Program Administrator to notify them the report is ready for downloading; or by mail to the address in the box at right.
- Refer to the Form Instructions for guidance on completing each section.
- Please print or type information in the appropriate areas below.

Submit the form and attachments to: Florida Department of Environmental Protection Mail Station 3585 2600 Blair Stone Road Tallahassee, Florida 32399-2400

A.	Permittee Name: River Ridge Co	mmunity Deve	elopment Dis	trict			
В.	Permit Name: Lee County MS4						
C.	Permit Number: FLS000035-004	(Cycle 4)					
D.	Annual Report Year: Year 1	☐ Year 2	☐ Year 3	☐ Year 4	☐ Year 5	Other, specify Year: 6	
E.	Reporting Time Period (month/ye	ar): 05/2022 t	hrough 04/2	023			
	Name of the Responsible Author	ty: Chesley E	Adams, Jr.				
Title: District Manager							
_	Mailing Address: 9220 Bonita Be	ach Rd, Suite	214				
F.	City: Bonita Springs	Z	ip Code: 34°	135	County	: Lee	
	Telephone Number: 239-464-711	4		Fax Num	ber: n/a		
	E-mail Address: adamsc@whass	ociates.com					
	Name of the Designated Stormw	ater Managem	ent Program	Contact (if d	ifferent from	Section I.F above):	
	Title:						
	Department:						
	Mailing Address:						
G.	Mailing Address:						
G.	City:	Z	ip Code:		County	i	
G.	HISTORY TO STATE OF THE STATE O	Z	ip Code:	Fax Num		1	

SEC	TION III. PART V.B. ASSESSMENT PROGRAM
	Provide a brief statement as to the status of water quality monitoring plan implementation. Status may include sampling frequency changes, monitoring location changes, or sampling waiver conditions.
	<u>DEP Note:</u> If permittee participates in a collaborative monitoring plan, permittee may refer to a joint response as defined by the interlocal agreement.
Α.	Name and date of the approved plan: Lee County Water Monitoring Program, 1992 Status: Water quality monitoring for River Ridge CDD uses data from the Lee County Water Monitoring Program since implementation in 1992. Lee County's 47A-4GR water quality monitoring station on Estero River is used to monitor the water quality from River Ridge CDD to U.S. Waters. Monitoring typically occurs monthly for the following constituents: Chlorophyll-a, Biochemical Oxygen Demand, Cadmium, Chloride, Color, Specific Conductance, Copper, Dissolved Oxygen, Fecal Coliform, Enterococci, Ammonia, Nitrite, Nitrate, Nitrate+Nitrite, Ortho-Phosphorus, Lead, pH, Silica, Temperature, Total Kjeldahl Nitrogen, Total Nitrogen, Total Phosphorus, Total Suspended Solids, Turbidity, and Zinc.
	Provide a brief discussion of the monitoring and loading results to date which includes a summary of the water quality monitoring data and / or stormwater pollutant loading changes from the reporting year. <u>DEP Note:</u> Results must be specific to the permittee's SWMP. N/A
В.	
Б.	
	Attach a monitoring data summary as required by the permit. An analysis of the data discussing changes in water quality
c.	and/or stormwater pollutant loading from previous reporting years. <u>DEP Note:</u> Analysis must be specific to the permittee's SWMP. See Attachment #1

A.	Total expenditures for the NPDES stormwater management program for the current reporting year: \$334,000
В.	Total budget for the NPDES stormwater management program for the subsequent reporting year: \$363,000
C.	Did subsequent program resources decrease from the current reporting period? NO If program resources decreased, provide a discussion of the impacts on the implementation of the SWMP.

SECTION V. MATERIALS TO BE SUBMITTED WITH THIS ANNUAL REPORT FORM Only the following materials are to be submitted to the Department along with this fully completed and signed Annual Report Form (check the appropriate box to indicate whether the item is attached or is not applicable): Attachment Attached Required Attachments **Permit Citation** Number/Title Any additional information required to be submitted in this current \boxtimes annual reporting year in accordance with Part III.A of your permit Part III.A that is not otherwise included in Section VII below. If program resources have decreased from the previous year, a \boxtimes Part II.F discussion of the impacts on the implementation of the SWMP. An explanation of why the minimum inspection frequency in M Part II.A.1 Table II.A.1.a. was not met, if applicable. A list of the flood control projects that did not include stormwater M treatment and an explanation for each of why it did not (if Part III.A.4 applicable). A monitoring data summary as directed in Section III.C above X П Part VI.B.2. 1 and in accordance with Rule 62-624.600(2)(c), F.A.C. YEAR 1 ONLY: An inventory of all known major outfalls and a \boxtimes map depicting the location of the major outfalls (hard copy or CD-Part III.A.1 ROM) in accordance with Rule 62-624.600(2)(a), F.A.C. YEAR 2: A summary review of codes and regulations to reduce X Part III.A.2 the stormwater impact from development. Year 3 ONLY: The estimates of pollutant loadings and event X mean concentrations for each major outfall or each major Part V.A watershed in accordance with Rule 62-624.600(2)(b), F.A.C. X Part VIII.B.2 YEAR 3: Summary of TMDL Monitoring Results (if applicable). X YEAR 3: Bacteria Pollution Control Plan (if applicable). Part VIII.B.3 YEAR 4: A follow-up report on plan implementation of changes to X codes and regulations to reduce the stormwater impact from Part III.A.2 development. YEAR 4: A report on any amendments to the applicable legal \boxtimes Part III.A.7.a authority (if applicable). YEAR 4: Permit re-application information in accordance with Rule 62-624.420(2), F.A.C. Part V.B.3 The monitoring plan (with revisions, if applicable). X Cover Letter Part V.A.3 If the total annual pollutant loadings have not decreased over the past two permit cycles, revisions to the SWMP, as appropriate. \boxtimes YEAR 4: TMDL Supplemental SWMP (if applicable). Part VIII.B.3 DO NOT SUBMIT ANY OTHER MATERIALS (such as records and logs of activities, monitoring raw data, public outreach materials, etc.) CERTIFICATION STATEMENT AND SIGNATURE SECTION VI. The Responsible Authority listed in Section I.F above must sign the following certification statement, as per Rule 62-620.305, F.A.C: I certify under penalty of law that this document and all attachments were prepared under my direction or supervision in accordance with a system designed to assure that qualified personnel properly gathered and evaluated the information submitted. Based upon my inquiry of the person or persons who manage the system, or those persons directly responsible for gathering the information, the information submitted is, to the best of my knowledge and belief, true, accurate and complete. I am aware that there are significant penalties for submitting false information, including the possibility of fine and imprisonment for knowing violations. Name of Responsible Authority (type or print): Chesley E. Adams jr. Title: Manager/Secretary 10/10/23 Date: Signature:

SECTION VII.	STORMWATER MANAGEMENT PROGRAM (SWMP) SUMM	ARY TA	BLE								
A.	В.		7-12		C.		D,	E.	F.		
Permit Citation/ SWMP Element	Permit Requirement/Quantifiable SWMP Ac	tivity			Number Activiti Perform	es	Documentation / Record	Entity Performing the Activity	Comments		
Part III.A.1	Structural Controls and Stormwater Collection Systems Operation										
	Report the current known inventory.										
	Report the number of inspection and maintenance activities of the total inventory of each type of structure inspected and maintenance. Delete structures that are not in your MS4's inventory. To consistent with the unit of measurement in the documentation.	intained. The pem	nittee ma	y choos	se its own	unit of r	measurement for ea		50 (10 kg 1.) 4명, 5명 시민 (12 kg 1.) 4 (1.) 4 (1.) 4 (1.) 4 (1.) 4 (1.) 4 (1.) 4 (1.) 4 (1.) 4 (1.) 4 (1.) 4 (1.)		
	Type of Structure	Number of Structures	Number of Inspections	Percent Inspected	Number of Maintenance Activities	Percent Maintained					
	Wet retention systems	18	18	100	18	100	Lake Reports	SOLitude			
	Major outfalls	2	2	100	0		Cycle 4, Year 6	Johnson	Inspected YR		
	Weirs or other control structures	4	4	100	0	0	Weir Inspection	Engineering			
	pipes / culverts (feet)	5924	1	100	1	100	Management	District	Inspected YR		
	Inlets / catch basins / grates	135	1	100	1	100	Report	Management	Inspected YR		
	Ditches / conveyance swales (miles)	2.2	1	100	1	100	report	wanagement	Inspected YR		
	If the minimum inspection frequencies set forth in Table II.A.1.a. were not met, provide as an attachment an explanation of why they were not and a description of the actions that will be taken to ensure that they will be met.										

A.	В.	C.	D.	E.	F.					
Permit Citation/ SWMP Element	Permit Requirement/Quantifiable SWMP Activity	Number of Activities Performed	Documentation / Record	Entity Performing the Activity	Comments					
	Provide an evaluation of the Stormwater Management Program according to Part VI.	.B.3 of the permit.			-					
Part III.A.1	Strengths: Active storm water maintenance program in place									
Summary	Limitations: None SWMP revisions implemented to address limitations: N/A									
	SWMP revisions implemented to address limitations: N/A									
Part III.A.2	Areas of New Development and Significant Redevelopment									
Part III.A.3	Roadways									
	Report on the litter control program, including the frequency of litter collection, an est covered by the activities, and an estimate of the quantity of litter collected.	timate of the total	number of road miles	cleaned or amou	nt of area					
	Note: If the permittee does not contract activities, delete CONTRACTOR activities.									
	PERMITTEE Litter Control: Frequency of litter collection	0			Landscape					
	PERMITTEE Litter Control: Estimated amount of area maintained (If)	0			Contractor					
	PERMITTEE Litter Control: Estimated amount of litter collected (cy)	0	011-1		Blower					
	CONTRACTOR Litter Control: Frequency of litter collection CONTRACTOR Litter Control: Estimated amount of area maintained (If)	Weekly 31,620	Contracted District Map							
	CONTRACTOR Litter Control: Estimated amount of litter collected (cy)	7.7	Contractor Log	Greenscapes	52 x 30-gal					
İ	OPTIONAL: If an Adopt-A-Road or similar program is implemented, report the total number of road miles cleaned and an estimate of the quantity of litter collected. If you do not participate in an Adopt-A-Road program, report "0".									
	Trash Pick-up Events: Total miles cleaned	0			Landscape					
	Trash Pick-up Events: Estimated amount of litter collected (cy)	0			contractors in					
	Adopt-A-Road: Total miles cleaned	0			neighborhood					
	Adopt-A-Road: Estimated amount of litter collected (cy)	0			pick-up litter					
	Report on the street sweeping program, including the frequency of the sweeping, total total nitrogen and total phosphorus loadings that were removed by the collection of sexplanation of why not in column F.	ai miles swept, an weepings. If no st	estimate of the quan reet sweeping progra	m is implemented	collected, and th , provide the					
	Frequency of street sweeping	Bi-weekly	Sweeping log	Bayside CDD						
	Total miles swept	26	Road map	and Precision						
	Estimated quantity of sweeping material collected (cy)	6.5	Sweeping log	Sweeping District Mgmt						
l l	Total phosphorous loadings removed (pounds)	5			FSA Calculato					
	Total nitrogen loadings removed (pounds)	9	number of in							
	Report the equipment yards and maintenances shops that support road maintenance		number of inspection	ons conducted for	each facility.					
	Name of Facility	Number of Inspections								
	None on site	n/a								

A.	В.	C.	D.	E.	F.					
Permit Citation/ SWMP Element	Permit Requirement/Quantifiable SWMP Activity	Number of Activities Performed	Documentation / Record	Entity Performing the Activity	Comments					
	Provide an evaluation of the Stormwater Management Program according to Part VI	.B.3 of the permit.		,						
Part III.A.3	Strengths: Active street sweeping program in-place									
Summary	Limitations: None									
	SWMP revisions implemented to address limitations: N/A									
Part III.A.4	Flood Control Projects									
	Report the total number of flood control projects that were constructed by the permitt NOT include stormwater treatment. The permittee shall provide a list of the projects of why it was not. Report on any stormwater retrofit planning activities and the associated implementat existing drainage systems that do not have treatment BMPs.	where stormwater	treatment was not inc	cluded with an ex	planation for ea					
	Flood control projects completed during the reporting period	0								
	Flood control projects completed that did not include stormwater treatment	0			No projects or					
	Stormwater retrofit projects planned/under construction	0			stormwater					
	Stormwater retrofit projects completed			system modifications						
	If there were projects that did not include stormwater treatment, provide as an attachment a list of the projects and an explanation for each of why it did not.				within District					
	Provide an evaluation of the Stormwater Management Program according to Part VI.B.3 of the permit.									
Part III.A.4	Strengths: Entire stormwater system constructed to SFWMD ERP criteria with	finished floors a	bove 100-year, 3-day	v storm event						
Summary	Limitations: None		, , , , , , , , , , , , , , , , , , , ,	,						
	SWMP revisions implemented to address limitations: N/A									
Part III.A.5	Municipal Waste Treatment, Storage, and Disposal Facilities Not Covered by a	n NPDES Stormw	ater Permit							
	Report the facilities and the number of the inspections conducted for each facility.									
	Name of Facility	Number of Inspections								
	None on site	n/a								
	Provide an evaluation of the Stormwater Management Program according to Part VI.	.B.3 of the permit.								
Part III.A.5	Strengths: None									
Summary	Limitations: None									
	SWMP revisions implemented to address limitations: N/A									
Part III.A.6	Pesticides, Herbicides, and Fertilizer Application									
	Report the number of permittee personnel applicators and contracted commercial ap	plicators of pestici	des and herbicides w	ho are FDACS ce	ertified / licensed					
1	Report the number of permittee personnel who have been trained through the Green	0								

A.	В.	C.	D.	E.	F.
Permit Citation/ SWMP Element	Permit Requirement/Quantifiable SWMP Activity	Number of Activities Performed	Documentation / Record	Entity Performing the Activity	Comments
	PERSONNEL: FDACS public applicators of pesticides/herbicides	0			Contracted
	CONTRACTORS: FDACS certified / licensed applicators of fertilizer	2	Coning of		
	CONTRACTORS: FDACS commercial applicators of pesticides/ herbicides	2	Copies of licenses and	River Ridge	
	PERSONNEL: Green Industry BMP Program training completed	2	certifications	CDD/Master HOA	
	CONTRACTORS: Green Industry BMP Program training completed	2			contracted
	Year 2 ONLY: Attach copy of adopted Florida-friendly ordinance		Not applicable to CDD	s WCDs and DE)
	distributed, and the number of Web site visits (if applicable). Refer to Lee County's Brochures/Flyers/Fact sheets distributed	Annual Report 1	for FYN information.		
	Public displays (e.g., kiosks, storyboards, posters, etc.)				
	Radio or television Public Service Announcements (PSAs)		-		
	WETPLAN Special events: Number conducted				
	Number of visitors to stormwater-related pages				
	FYN: Brochure/Flyers/Fact sheets distributed FYN: Newspapers & newsletters: Number of articles/notices published FYN: Newsletters: Number of newsletters distributed FYN: Seminars/Workshops: Number conducted FYN: Seminars/Workshops: Number of participants FYN: Special events: Number of participants				

A.	В.	C.	D.	E.	F.					
Permit Citation/ SWMP Element	Permit Requirement/Quantifiable SWMP Activity	Number of Activities Performed	Documentation / Record	Entity Performing the Activity	Comments					
	Provide an evaluation of the Stormwater Management Program according to Part VI.I	B.3 of the permit.								
Part III.A.6	Strengths: Contractors operating within District Boundaries need Lee County licensing/certifications									
Summary	Limitations: None									
	SWMP revisions implemented to address limitations: N/A									
Part III.A.7.a	Illicit Discharges and Improper Disposal — Inspections, Ordinances, and Enforcement Measures									
	Report amendments in Year 4.									
	Year 4 ONLY: Attach a report on amendments to applicable legal authority									
Part III.A.7.c	Illicit Discharges and Improper Disposal — Investigation of Suspected Illicit Dis	scharges and/or	Improper Disposal							
	Report on the proactive inspection program, including the number of inspections cond number and type of enforcement actions taken.			illicit activities fou	nd, and the					
	Proactive inspections for suspected illicit discharges	24	SOLitude and Premier							
	Inspections performed by Lee County SQG Program Illicit discharges found during a proactive inspection	0			ILA with Lee					
		0			Enforcemen					
	NOV/WL/citation/fines issued for illicit discharges found during proactive inspection	0								
	Report on the reactive investigation program as it relates to responding to reports of suspected illicit discharges, including the number of reports received, the number of investigations conducted, the number of illicit activities found, and the number and type of enforcement actions taken.									
	Reports of suspected illicit discharges received	0	Lake inspection report							
	Reactive investigations of reports of suspected illicit discharges etc.	0			None reporte					
	Illicit discharges etc. found during reactive investigation	0			Trong reporte					
	NOV/WL/citation/fines issued for illicit discharges etc. found during reactive investigation	0								
	Report the type of training activities, and the number of permittee personnel and contractors trained (both in-house and outside training) within the reporting year.									
	Personnel trained	0			No on site District personnel					
	Contractors trained	2			SOLitude and Premier					
	Premier									
Part III.A.7.d	Illicit Discharges and Improper Disposal — Spill Prevention and Response									
Part III.A.7.d	Illicit Discharges and Improper Disposal — Spill Prevention and Response Report on the spill prevention and response activities, including the number of spills a	addressed.								

A.	В.	C.	D,	E.	F.				
ermit Citation/ SWMP Element	Permit Requirement/Quantifiable SWMP Activity	Number of Activities Performed	Documentation / Record	Entity Performing the Activity	Comments				
	Report the type of training activities, and the number of permittee personnel and cont year.	tractors trained (b	oth in-house and outs	side training) with	in the reporting				
	Personnel trained	0			No on-site District personnel				
	Contractors trained				Estero Fire District				
		0			On-site Golf Course Maintenance first responder with containment k				
Part III.A.7.e	Illicit Discharges and Improper Disposal — Public Reporting								
	Report on the public education and outreach activities that are performed or sponsore	ed by the permitte	ee within the permittee	s's jurisdiction to e	encourage the				
		ed by the permitte luding the type ar	ee within the permitteend number of activities District Website	District	encourage the ype and number				
	Report on the public education and outreach activities that are performed or sponsore public reporting of suspected illicit discharges and improper disposal of materials, incommaterials distributed, and the number of Web site visits (if applicable). Publicize the Lee County Complaint Hotline	luding the type ar	nd number of activities	conducted, the t	encourage the ype and number				
	Report on the public education and outreach activities that are performed or sponsore public reporting of suspected illicit discharges and improper disposal of materials, incommendate of materials distributed, and the number of Web site visits (if applicable).	luding the type ar	nd number of activities	District	encourage the ype and number				
	Report on the public education and outreach activities that are performed or sponsore public reporting of suspected illicit discharges and improper disposal of materials, incommaterials distributed, and the number of Web site visits (if applicable). Publicize the Lee County Complaint Hotline Brochures/Flyers/Fact sheets distributed	luding the type ar	nd number of activities	District	encourage the ype and number				
	Report on the public education and outreach activities that are performed or sponsore public reporting of suspected illicit discharges and improper disposal of materials, incommaterials distributed, and the number of Web site visits (if applicable). Publicize the Lee County Complaint Hotline Brochures/Flyers/Fact sheets distributed Neighborhood presentations: Number conducted	luding the type ar	nd number of activities	District	encourage the ype and number				
	Report on the public education and outreach activities that are performed or sponsore public reporting of suspected illicit discharges and improper disposal of materials, incommaterials distributed, and the number of Web site visits (if applicable). Publicize the Lee County Complaint Hotline Brochures/Flyers/Fact sheets distributed Neighborhood presentations: Number conducted Neighborhood presentations: Number of participants Newspapers & newsletters: Number of articles/notices published Newsletters: Number of newsletters distributed	1 0 0	nd number of activities	District	ype and number				
	Report on the public education and outreach activities that are performed or sponsore public reporting of suspected illicit discharges and improper disposal of materials, incommaterials distributed, and the number of Web site visits (if applicable). Publicize the Lee County Complaint Hotline Brochures/Flyers/Fact sheets distributed Neighborhood presentations: Number conducted Neighborhood presentations: Number of participants Newspapers & newsletters: Number of articles/notices published Newsletters: Number of newsletters distributed Public displays (e.g., kiosks, storyboards, posters, etc.)	1 0 0 0	nd number of activities	District	JLA with Lee				
	Report on the public education and outreach activities that are performed or sponsore public reporting of suspected illicit discharges and improper disposal of materials, incommeterials distributed, and the number of Web site visits (if applicable). Publicize the Lee County Complaint Hotline Brochures/Flyers/Fact sheets distributed Neighborhood presentations: Number conducted Neighborhood presentations: Number of participants Newspapers & newsletters: Number of articles/notices published Newsletters: Number of newsletters distributed Public displays (e.g., kiosks, storyboards, posters, etc.) Radio or television Public Service Announcements (PSAs)	1 0 0 0 0 0 0 0 0 0	nd number of activities	District	ILA with Lee County for Public				
	Report on the public education and outreach activities that are performed or sponsore public reporting of suspected illicit discharges and improper disposal of materials, incommeterials distributed, and the number of Web site visits (if applicable). Publicize the Lee County Complaint Hotline Brochures/Flyers/Fact sheets distributed Neighborhood presentations: Number conducted Neighborhood presentations: Number of participants Newspapers & newsletters: Number of articles/notices published Newsletters: Number of newsletters distributed Public displays (e.g., kiosks, storyboards, posters, etc.) Radio or television Public Service Announcements (PSAs) School presentations: Number conducted	1 0 0 0 0 0 0 0 0 0 0 0 0	nd number of activities	District	ILA with Lee County for Public Education and				
	Report on the public education and outreach activities that are performed or sponsore public reporting of suspected illicit discharges and improper disposal of materials, incommeterials distributed, and the number of Web site visits (if applicable). Publicize the Lee County Complaint Hotline Brochures/Flyers/Fact sheets distributed Neighborhood presentations: Number conducted Neighborhood presentations: Number of participants Newspapers & newsletters: Number of articles/notices published Newsletters: Number of newsletters distributed Public displays (e.g., kiosks, storyboards, posters, etc.) Radio or television Public Service Announcements (PSAs) School presentations: Number of participants	1 0 0 0 0 0 0 0 0 0 0 0 0 0 0	nd number of activities	District	ILA with Lee County for Public				
	Report on the public education and outreach activities that are performed or sponsore public reporting of suspected illicit discharges and improper disposal of materials, incommeterials distributed, and the number of Web site visits (if applicable). Publicize the Lee County Complaint Hotline Brochures/Flyers/Fact sheets distributed Neighborhood presentations: Number conducted Neighborhood presentations: Number of participants Newspapers & newsletters: Number of articles/notices published Newsletters: Number of newsletters distributed Public displays (e.g., kiosks, storyboards, posters, etc.) Radio or television Public Service Announcements (PSAs) School presentations: Number conducted School presentations: Number of participants Seminars/Workshops: Number conducted	1 0 0 0 0 0 0 0 0 0 0 0 0 0 0 0 0 0 0 0	nd number of activities	District	ILA with Lee County for Public Education and				
	Report on the public education and outreach activities that are performed or sponsore public reporting of suspected illicit discharges and improper disposal of materials, incommeterials distributed, and the number of Web site visits (if applicable). Publicize the Lee County Complaint Hotline Brochures/Flyers/Fact sheets distributed Neighborhood presentations: Number conducted Neighborhood presentations: Number of participants Newspapers & newsletters: Number of articles/notices published Newsletters: Number of newsletters distributed Public displays (e.g., kiosks, storyboards, posters, etc.) Radio or television Public Service Announcements (PSAs) School presentations: Number conducted School presentations: Number of participants Seminars/Workshops: Number conducted Seminars/Workshops: Number of participants	1 0 0 0 0 0 0 0 0 0	nd number of activities	District	ILA with Lee County for Public Education and				
	Report on the public education and outreach activities that are performed or sponsore public reporting of suspected illicit discharges and improper disposal of materials, incommeterials distributed, and the number of Web site visits (if applicable). Publicize the Lee County Complaint Hotline Brochures/Flyers/Fact sheets distributed Neighborhood presentations: Number conducted Neighborhood presentations: Number of participants Newspapers & newsletters: Number of articles/notices published Newsletters: Number of newsletters distributed Public displays (e.g., kiosks, storyboards, posters, etc.) Radio or television Public Service Announcements (PSAs) School presentations: Number conducted School presentations: Number of participants Seminars/Workshops: Number conducted Seminars/Workshops: Number of participants Special events: Number conducted	1 0 0 0 0 0 0 0 0 0 0	nd number of activities	District	ILA with Lee County for Public Education and				
	Report on the public education and outreach activities that are performed or sponsore public reporting of suspected illicit discharges and improper disposal of materials, incommeterials distributed, and the number of Web site visits (if applicable). Publicize the Lee County Complaint Hotline Brochures/Flyers/Fact sheets distributed Neighborhood presentations: Number conducted Neighborhood presentations: Number of participants Newspapers & newsletters: Number of articles/notices published Newsletters: Number of newsletters distributed Public displays (e.g., kiosks, storyboards, posters, etc.) Radio or television Public Service Announcements (PSAs) School presentations: Number conducted School presentations: Number of participants Seminars/Workshops: Number of participants Seminars/Workshops: Number of participants Special events: Number of participants	1 0 0 0 0 0 0 0 0 0 0 0	nd number of activities	District	ILA with Lee County for Public Education and Outreach				
	Report on the public education and outreach activities that are performed or sponsore public reporting of suspected illicit discharges and improper disposal of materials, incomparities of materials distributed, and the number of Web site visits (if applicable). Publicize the Lee County Complaint Hotline Brochures/Flyers/Fact sheets distributed Neighborhood presentations: Number conducted Neighborhood presentations: Number of participants Newspapers & newsletters: Number of articles/notices published Newsletters: Number of newsletters distributed Public displays (e.g., kiosks, storyboards, posters, etc.) Radio or television Public Service Announcements (PSAs) School presentations: Number conducted School presentations: Number of participants Seminars/Workshops: Number of participants Special events: Number conducted Special events: Number of participants Number of visitors to stormwater-related pages	1 0 0 0 0 0 0 0 0 0 0 0	District Website	District	ILA with Lee County for Public Education and				
Part III.A.7.f	Report on the public education and outreach activities that are performed or sponsore public reporting of suspected illicit discharges and improper disposal of materials, incommeterials distributed, and the number of Web site visits (if applicable). Publicize the Lee County Complaint Hotline Brochures/Flyers/Fact sheets distributed Neighborhood presentations: Number conducted Neighborhood presentations: Number of participants Newspapers & newsletters: Number of articles/notices published Newsletters: Number of newsletters distributed Public displays (e.g., kiosks, storyboards, posters, etc.) Radio or television Public Service Announcements (PSAs) School presentations: Number conducted School presentations: Number of participants Seminars/Workshops: Number of participants Seminars/Workshops: Number of participants Special events: Number of participants	1 0 0 0 0 0 0 0 0 0 0 0 0 0 0 0 0 0 0 0	District Website	District Manager	ILA with Lee County for Public Education and Outreach				

A.	B. B. Committee and the second of the second	C.	D.	E.	F.
Permit Citation/ SWMP Element	Permit Requirement/Quantifiable SWMP Activity	Number of Activities Performed	Documentation / Record	Entity Performing the Activity	Comments
	Publicize the Lee County Home Chemical Collection Program	1	District Website	District Manager	
	Brochures/Flyers/Fact sheets distributed	0			
	Neighborhood presentations: Number conducted	0			
	Neighborhood presentations: Number of participants	0			
	Newspapers & newsletters: Number of articles/notices published	0			
	Newsletters: Number of newsletters distributed	0			
	Public displays (e.g., kiosks, storyboards, posters, etc.)	0			ILA with Lee
	Radio or television Public Service Announcements (PSAs)	0			County for
	School presentations: Number conducted	0			Public Education an
	School presentations: Number of participants	0			Outreach
	Seminars/Workshops: Number conducted	0			Outreach
	Seminars/Workshops: Number of participants	0			
	Special events: Number conducted	0			
	Special events: Number of participants	0			
	Storm sewer inlets newly marked/replaced	0			
	Number of visitors to stormwater-related pages	0			Not Tracked
Part III.A.7.g	Illicit Discharges and Improper Disposal — Limitation of Sanitary Sewer Seepag	ge			
Part III.A.7.g	Report on the type and number of activities undertaken to reduce or eliminate SSOs a found and the number resolved, and the name of the owner of the sanitary sewer sys				
	infiltration incidents into the MS4.				
	Owner of the sanitary sewer system				
	Owner of the sanitary sewer system Activity to reduce/eliminate SSOs and I&I: (Sanitary sewer pipe inspected for infiltration (linear feet))				Owned and
	Owner of the sanitary sewer system Activity to reduce/eliminate SSOs and I&I: (Sanitary sewer pipe inspected for infiltration (linear feet)) Activity to reduce/eliminate SSOs and I&I: (Sanitary sewer pipe sealed, lined, and / or replaced (linear feet))				Owned and operated by
	Owner of the sanitary sewer system Activity to reduce/eliminate SSOs and I&I: (Sanitary sewer pipe inspected for infiltration (linear feet)) Activity to reduce/eliminate SSOs and I&I: (Sanitary sewer pipe sealed,				
	Owner of the sanitary sewer system Activity to reduce/eliminate SSOs and I&I: (Sanitary sewer pipe inspected for infiltration (linear feet)) Activity to reduce/eliminate SSOs and I&I: (Sanitary sewer pipe sealed, lined, and / or replaced (linear feet)) Activity to reduce/eliminate SSOs and I&I: (Sanitary sewer line breaks	0			operated by Lee County
	Owner of the sanitary sewer system Activity to reduce/eliminate SSOs and I&I: (Sanitary sewer pipe inspected for infiltration (linear feet)) Activity to reduce/eliminate SSOs and I&I: (Sanitary sewer pipe sealed, lined, and / or replaced (linear feet)) Activity to reduce/eliminate SSOs and I&I: (Sanitary sewer line breaks repaired)	0	CDD	CDD	operated by Lee County
	Owner of the sanitary sewer system Activity to reduce/eliminate SSOs and I&I: (Sanitary sewer pipe inspected for infiltration (linear feet)) Activity to reduce/eliminate SSOs and I&I: (Sanitary sewer pipe sealed, lined, and / or replaced (linear feet)) Activity to reduce/eliminate SSOs and I&I: (Sanitary sewer line breaks repaired) Activity to reduce/eliminate SSOs and I&I: (Septic systems removed)		CDD Management log	CDD Management	operated by Lee County
	Owner of the sanitary sewer system Activity to reduce/eliminate SSOs and I&I: (Sanitary sewer pipe inspected for infiltration (linear feet)) Activity to reduce/eliminate SSOs and I&I: (Sanitary sewer pipe sealed, lined, and / or replaced (linear feet)) Activity to reduce/eliminate SSOs and I&I: (Sanitary sewer line breaks repaired) Activity to reduce/eliminate SSOs and I&I: (Septic systems removed) SSO incidents discovered	0	- NOTE (1971)		operated by Lee County

Α.	В.		C.		D.	E.	F.			
Permit Citation/ SWMP Element	Permit Requirement/Quantifiable SWMP Activity		Numbe Activit Perforr	ies	Documentation / Record	Entity Performing the Activity	Comments			
	For activities required by Part III.A.7: Provide an evaluation of the Stormwater	Manag	ement Pro	gram a	cording to Part VI.B	.3 of the permit.				
Part III.A.7	Strengths: Gated entrances reduce risk									
Summary	Limitations: None SWMP Revisions implemented to address limitations: N/A									
Part III.A.8.a	Industrial and High-Risk Runoff — Identification of Priorities and Procedures for Inspections									
	Report on the high risk facilities inventory, including the type and total number	of high	risk facilit	ies and	the number of facilities	es newly added e	ach year.			
	Report on the high risk facilities inspection program, including the number of inspections conducted and the number and type of enforcement actions taken.									
	, , , , , , , , , , , , , , , , , , , ,	- 50		-						
	Type of Facility	0	Number of Inspections	Enforcement Actions						
	Operating municipal landfills	0								
	Hazardous waste treatment, storage, disposal and recovery (HWTSDR) facilities	0					None in			
	EPCRA Title III, Section 313 facilities (TRI)	0					District			
	Facilities determined as high risk by the permittee	0								
Part III.A.8.b	Industrial and High-Risk Runoff — Monitoring for High Risk Industries									
	Report the number of high risk facilities sampled.									
	High risk facilities sam	pled	0		T		None in distri			
	For activities required by Part III.A.8: Provide an evaluation of the Stormwater			gram ac	cording to Part VI.B.	3 of the permit.	THORIO III GIOCI			
Part III.A.8	Strengths: None									
Summary	Limitations: None									
	SWMP revisions implemented to address limitations: N/A									
Part III.A.9.a	Construction Site Runoff — Site Planning and Non-Structural and Struct Not applicable to CDDs, WCDs, and DD	ural Be	st Manag	ement P	Practices					
Part III.A.9.b	Construction Site Runoff — Inspection and Enforcement									
	Report on the inspection program for privately-operated and permittee-operate reporting year, the number of inspections of active construction sites, the percent of percent actions / referrals taken.	ed const entage	truction sit of active c	es, inclu onstruct	iding the number of a ion sites inspected, a	active construction and the number a	n sites during the nd type of			
9	PERMITTEE SITES: Active construction s	sites	0				District			
	PERMITTEE SITES: Pre-, During, and Post inspections of acconstruction sites for E&S and waste control B		0				Substantially built-out, No			

A.	В.	В.			E.	F.
Permit Citation/ SWMP Element	Permit Requirement/Quantifiable SWMP Activity	Number of Activities Performed	Documentation / Record	Entity Performing the Activity	Comments	
	PERMITTEE SITES: Percentage of active construction :	sites inspected	0			District projec
	PRIVATE SITES: Active con	struction sites	0			sites
	PRIVATE SITES: Pre-, During, and Post inspections of active sites for E&S and waste	0				
	PRIVATE SITES: Percentage of active construction s	0				
	Enfor	0				
		nlan roviouere an	d eita aparatore t	rained (both in house	and outside traini	inal
	Report the type of training activities, the number of inspectors, site	DEP Certification	d site operators t Annual Training	rained (both in-house	and outside traini	ing).
	Permittee construction site inspectors	DEP	Annual	rained (both in-house	and outside traini	2 previously certified
		DEP	Annual	rained (both in-house	and outside traini	2 previously
	Permittee construction site inspectors	DEP Certification	Annual	rained (both in-house	and outside traini	2 previously certified
	Permittee construction site inspectors Permittee construction site plan reviewers	DEP Certification 1 0	Annual Training			2 previously certified No District
Part III.A.9	Permittee construction site inspectors Permittee construction site plan reviewers Permittee construction site operators For activities required by Part III.A.9: Provide an evaluation of the site operators.	DEP Certification 1 0	Annual Training			2 previously certified No District
Part III.A.9 Summary	Permittee construction site inspectors Permittee construction site plan reviewers Permittee construction site operators	DEP Certification 1 0	Annual Training			2 previously certified No District

A.	Permit Citation/ SWMP Element	Proposed Changes to the Stormwater Management Program Activities Established as Specific Requirements Under Part III.A of the Permit (Including the Rationale for the Change) — REQUIRES DEP APPROVAL PRIOR TO CHANGE IF PROPOSING TO REPLACE OR DELETE AN ACTIVITY.
В.	Permit Citation/ SWMP Element	Changes to the Stormwater Management Program Activities NOT Established as Specific Requirements Under Part III.A of the Permit (Including the Rationale for the Change)

SEC	TION IX.	TMDL Status Rep	ort									
	YEAR 1 Provide a table summarizing the status of the TMDL process. Include a list of prioritized TMDLs and their monitoring and implementation schedule; and include the Identification number of the outfall prioritized for TMDL monitoring.											
Α.	WBID Number	Segment/ Waterbody/ Basin	Pollutant of Concern	TMDL DEP / EPA	Percent Reduction (WLA)	Priority Rank	Priority Outfall	Monitoring Summary / BPCP Due Date	Supplemental SWMP Due Date			
	No TMDL Waterbody			0/0		1		(Year 4 AR)	(Year 4 AR; N/A) if BPCP)			
				1 6/6								
	Year 3: Subm	it a Monitoring data	orting period and on a summary or BPC SWMP (if applicable)		ate the Supplemer	ntal SWMP was implen	nented.					
В.	WBID Number	Pollutant of Concern	Monitoring Summary / BPCP Submitted	Supplemental SWMP Submitted	į	Projected load reductions OR Actual load reductions to date						
	No TMDL Waterbody		(Year 4 AR)	(Year 4 AR; N/A if BPCP)								
C.	The receiving assist in the id	water for River Rid dentification of loca	dge Community De	implementation accordi velopment District storr or FDEP adopted TMDI no further action at this	mwater system is th	ne Estero River. A revi	ew of the web links	contained in the NP				

Provide a brief statement as to the status of monitoring plan implementation:

Water quality monitoring for River Ridge CDD uses data from the Lee County Water Monitoring Program at station 47A-4GR. This station is located along the tidal Estero River in Lee County, Florida. That tidal segment of the river is within Water Body Identification (WBID) boundary 3258D1, which is designated as "marine" by the Florida Department of Environmental Protection (FDEP). Monitoring at this station occurs monthly and is analyzed for Chlorophyll-a, Biochemical Oxygen Demand, Cadmium, Chloride, Color, Specific Conductance, Copper, Dissolved Oxygen, Fecal Coliform, Enterococci, Ammonia, Nitrite, Nitrate, Nitrate+Nitrite, Ortho-Phosphorus, Lead, pH, Silica, Temperature, Total Kjeldahl Nitrogen, Total Nitrogen, Total Phosphorus, Total Suspended Solids, Turbidity, and Zinc.

Reporting year summary:

River Ridge CDD uses data from Lee County monitoring station 47A-4GR to determine water quality. 47A-4GR is located near the community along the tidal section of the Estero River. Total nitrogen (TN), total phosphorus (TP), chlorophyll-a (Chl-a), and biochemical oxygen demand (BOD) data have been analyzed to summarize water quality. The wet and dry season concentrations were reviewed for the reporting period and include the 2022 wet season (July and August) and the 2023 dry season (January, February, and March). No samples were collected in September of 2022 due to Hurricane Ian.

The average TN concentrations observed during the reporting year for the wet season and dry season were 0.90 mg/L and 0.91 mg/L respectively. Those values are similar to the previous year but above the Estuary-Specific Numeric Nutrient Criteria (NNC) threshold value of 0.63 mg/L for Estero Bay. The NNC value represents an annual mean not to be exceeded more than once in a consecutive 3-year period.

The average TP concentrations observed during the reporting year for the wet season and dry season were 0.04 mg/L and 0.04 mg/L respectively. That value is below the applicable NNC threshold value of 0.07 mg/L. The NNC value represents an annual mean not to be exceeded more than once in a consecutive 3-year period.

The average Chl-a concentrations observed during the reporting year for the wet season and dry season were 5.7 μ g/L and 0.8 μ g/L respectively. Those values are similar to the previous year and are below the applicable NNC threshold value of 5.9 μ g/L. The NNC value represents an annual mean not to be exceeded more than once in a consecutive 3-year period.

The average BOD concentrations observed during the reporting year for the wet season and dry season were 0.95 mg/L and 1.37mg/L respectively. Those values are moderate and are similar to the previous year. There are no NNC water quality thresholds for BOD.

Long-term summary:

Water quality for River Ridge was analyzed using samples collected from nearby Lee County monitoring station 47A-4GR along the tidal Estero River. That tidal segment of the river is within WBID 3258D1, which is designated as "marine" by FDEP. Water quality data for TN, TP, Chl-a, and BOD was plotted and evaluated over a 10-year period from the wet season (July, August, and September) of 2013 through the dry season (January, February, and March) of 2023. No samples were collected in September of 2022 due to Hurricane Ian.

Average TN concentrations reported from samples collected in both the wet and dry seasons have remained relatively steady since 2014 and have remained above the NNC threshold value of 0.63 mg/L for Estero Bay.

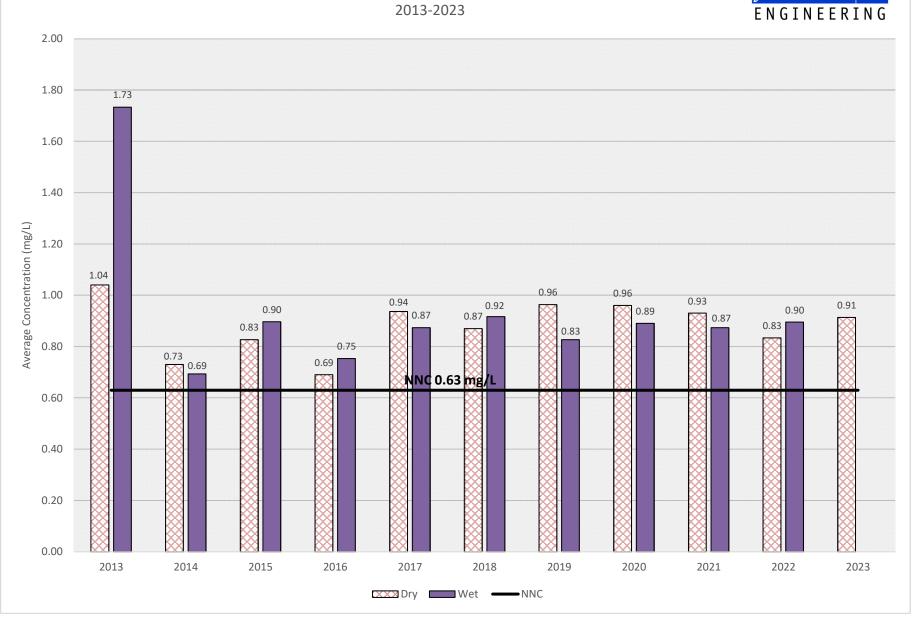
Average TP concentrations reported from samples collected in both the wet and dry seasons have been relatively steady and have consistently remained below the NNC threshold value of 0.07 mg/L for Estero Bay.

Average Chl-a concentrations reported from samples collected in both the wet and dry seasons have fluctuated but most have been below the NNC threshold value of $5.9 \mu g/L$ for Estero Bay.

Average BOD concentrations reported from samples collected in both the wet and dry seasons have fluctuated but have been relatively low to moderate. There are no numeric water quality standards for BOD.

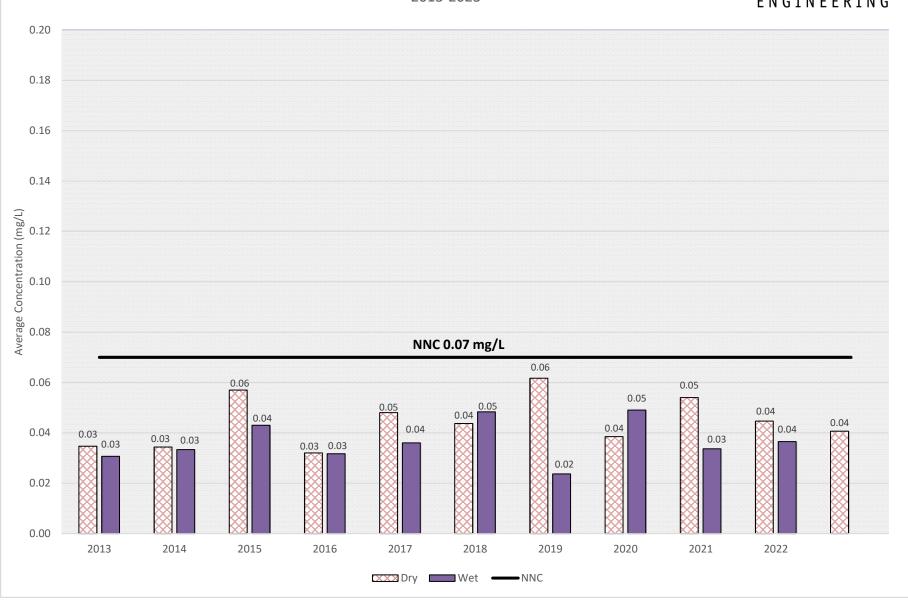
River Ridge (Estero River 47A-4GR) Total Nitrogen (TN) 2013-2023





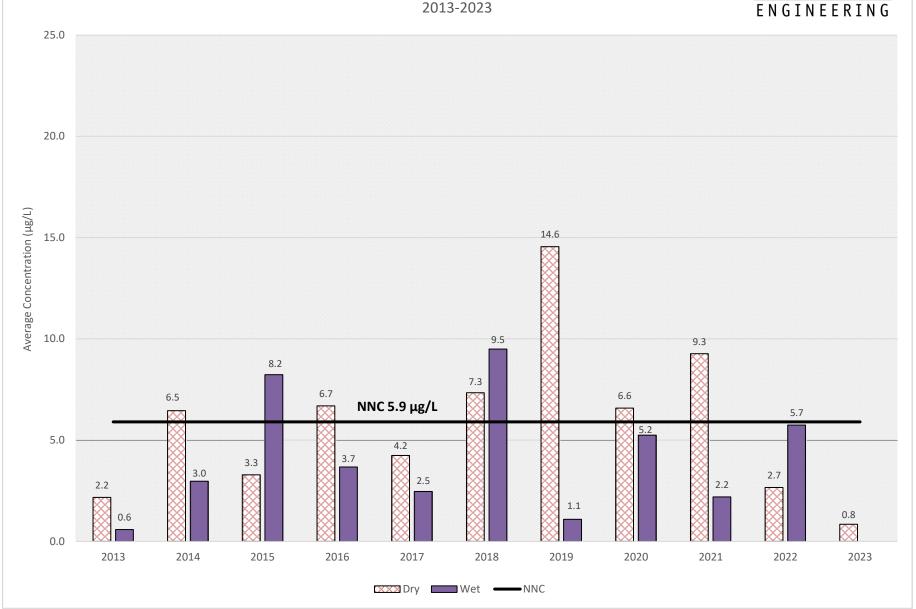
River Ridge (Estero River 47A-4GR) Total Phosphorus (TP) 2013-2023





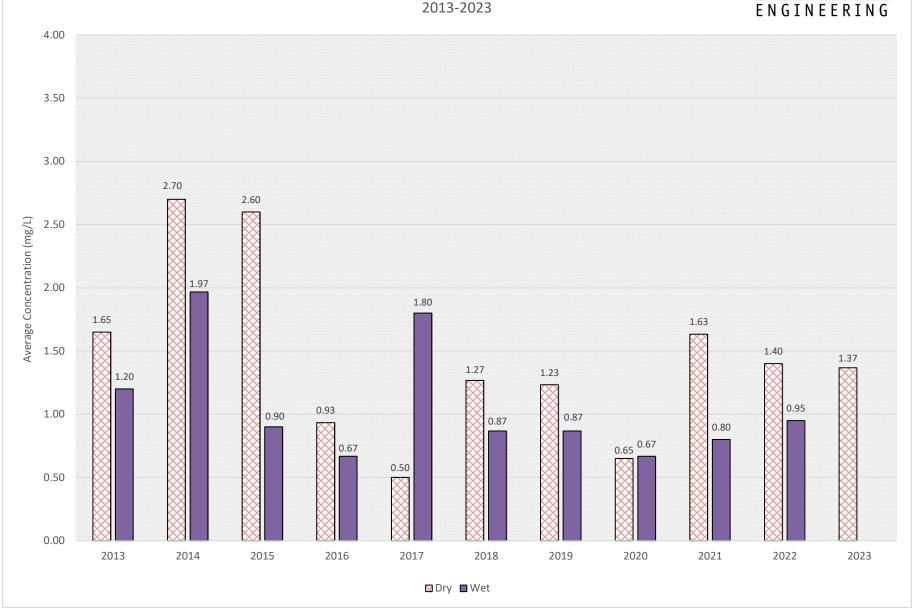












UNAUDITED FINANCIAL STATEMENTS

RIVER RIDGE
COMMUNITY DEVELOPMENT DISTRICT
FINANCIAL STATEMENTS
UNAUDITED
SEPTEMBER 30,2023

RIVER RIDGE COMMUNITY DEVELOPMENT DISTRICT BALANCE SHEET GOVERNMENTAL FUNDS SEPTEMBER 30, 2023

	General Fund		Special Revenue Fund		Series 2022A Note		Series 2022B Note		Total Governmenta Funds	
ASSETS										
Cash										
SunTrust										
Operating	\$	227,510	\$	-	\$	-	\$	-	\$	227,510
Loan account 2019		-		75,316		-		-		75,316
SRF - Pelican Sound		-		663,756		-		-		663,756
Series 2022A note		-		-		71,448		-		71,448
Series 2022B note		-		-		-	112,17	3		112,173
Note reserve 2019		-		10,004		-		-		10,004
Prepaid expense		7,779		1,789						9,568
Due from general fund				16,014						16,014
Total assets	\$	235,289	\$	766,879	\$	71,448	\$112,17	'3	\$	1,185,789
LIABILITIES										
Accounts payable		20,634		190,596		9,005		-		220,235
Accrued wages payable		1,000		-						1,000
Accrued Taxes payable		77		-						77
Deferred revenue		-		9,540						9,540
Due to SRF - Pelican Sound		16,014		-				-		16,014
Total liabilities		37,725		200,136		9,005		_		246,866
FUND BALANCE Assigned										
Working capital		59,565		271,120		_		-		330,685
Restricted for										
Debt service		-		-	(62,443	112,17	3		174,616
Unassigned		137,999		295,623		-		-		433,622
Total fund balance		197,564		566,743		62,443	112,17	3		938,923
Total liabilities and fund balance	\$	235,289	\$	766,879	\$	71,448	\$112,17	'3	\$	1,185,789

RIVER RIDGE COMMUNITY DEVELOPMENT DISTRICT STATEMENT OF REVENUES, EXPENDITURES, AND CHANGES IN FUND BALANCES - GENERAL FUND FOR THE PERIOD ENDED SEPTEMBER 30, 2023

	urrent ⁄lonth	Year to Date	Budget	% of Budget
REVENUES				
Assessment levy	\$ 1,392	\$ 239,763	\$ 237,510	101%
Interest & miscellaneous	9	79	750	11%
Total revenues	1,401	239,842	238,260	101%
EXPENDITURES				
Administrative				
Supervisors	1,077	11,626	10,918	106%
Management/accounting	4,284	51,408	51,408	100%
Audit	· -	4,544	7,100	64%
Special assessment preparation	-	· <u>-</u>	6,500	0%
Legal fees	3,451	12,555	10,000	126%
Engineering	380	14,887	10,000	149%
NPDES reporting filing	1,055	10,315	13,000	79%
Telephone	33	400	400	100%
Postage	340	1,779	1,000	178%
Insurance	-	7,480	7,800	96%
Printing & binding	63	750	750	100%
Legal advertising	674	1,460	1,000	146%
Office expenses & supplies	-	80	· -	N/A
Contingencies	61	454	3,880	12%
Subscriptions & memberships	-	175	175	100%
Website maintenance	-	705	705	100%
ADA website compliance	-	210	210	100%
Property taxes	-	9	-	N/A
Total administrative	11,418	118,837	124,846	95%
Field services				
Other contractual - field management				
Q & A	216	2,601	2,601	100%
Contingencies	6,638	44,325	1,000	4433%
Other contractual	-	-	40,000	0%
Electricity	_	2,373	-	N/A
Street lighting	_	2,611	4,500	58%
Plant replacement	_	_,	4,000	0%
Debt service (prin & int) 2022 note	_	_	19,500	0%
Street sweeping	_	3,375	15,000	23%
Roadway repairs	_	-	2,500	0%
Aquascaping	_	2,270	20,000	11%
Hurricane clean-up (Ian Recovery)	_	4,850	,	N/A
Total field services	 6,854	62,405	 109,101	57%

RIVER RIDGE COMMUNITY DEVELOPMENT DISTRICT STATEMENT OF REVENUES, EXPENDITURES, AND CHANGES IN FUND BALANCES - GENERAL FUND FOR THE PERIOD ENDED SEPTEMBER 30, 2023

	Current Month	Year to Date	Budget	% of Budget
Other fees and charges				
Property appraiser	-	-	1,725	0%
Tax collector	-	2,278	2,588	88%
Total other fees and charges	-	2,278	4,313	53%
Subtotal expenditures: general	18,272	183,520	238,260	77%
OTHER FINANCING SOURCES Transfers In Total other financing sources	<u>-</u>	10,000 10,000		N/A
Net change in fund balances Fund balances - beginning	(16,871)	66,322	-	
Unassigned Fund balances - ending Assigned	214,435	131,242	108,879	
Working capital	59,565	59,565	59,565	
Unassigned	137,999	137,999	49,314	
Fund balances - ending	\$ 197,564	\$ 197,564	\$ 108,879	

RIVER RIDGE COMMUNITY DEVELOPMENT DISTRICT STATEMENT OF REVENUES, EXPENDITURES, AND CHANGES IN FUND BALANCES: SPECIAL REVENUE FUND - PELICAN SOUND PROGRAM FOR THE PERIOD ENDED SEPTEMBER 30, 2023

	Current Month	Year to Date	Budget	% of Budget
REVENUES Assessment levy: Pelican Sound	\$ 6,353	\$ 1,084,078	\$ 1,083,981	100%
Interest & miscellaneous: Pelican Sound		2,798	500	560%
Total revenues	6,353	1,086,876	1,084,481	100%
EXPENDITURES Professional services				
Audit	-	2,556	3,400	75%
Legal	-	-	5,000	0%
Engineering Contingencies	-	14,162 296	20,000 600	71% 49%
Total professional services		17,014	29,000	59%
		,,,,,,,,,,,,,,,,,,,,,,,,,,,,,,,,,,,,,,,		
Field services				
Capital Outlay	54,927	57,168		N/A
Total Field services	54,927	57,168		N/A
Debt Service				
Principal expense	-	398,994	-	N/A
Interst expense	-	38,025		N/A
Total debt service		437,019		N/A
Other contractual				
Other contractual Acquascaping	8,361	8,361	_	N/A
Field management	416	5,000	5,000	100%
Lake/wetland	17,265	76,068	101,000	75%
Drainage pipe annual inspection and cleaning	77,800	83,975	50,000	168%
Drainage pipe repair	24,050	73,051	100,000	73%
Lake bank remediation	4,800	8,800	50,000	18%
2019 Note - capital outlay	-	-	90,000	0%
Debt service (prin & int) 2022 note Roadway RM/traffic calming	-	- 77,231	370,500 35,000	0% 221%
Aeration repair	1,393	5,687	33,000	N/A
Water Management	1,886	5,946	_	N/A
Contingencies	-	1,450	50,000	1%
Hurricane Ian recovery	-	9,540	-	N/A
Street Sweeping	1,450	5,075	-	N/A
Street Lighting	832	832	-	N/A
Field Services - Other Total other contractual	138,253	2,741 363,757	851,500	N/A 43%
Total other contractal	100,200	000,707	001,000	4070
Other fees and charges				
Total expenditures	193,180	874,958	880,500	99%
OTHER SINANOING COURSES				
OTHER FINANCING SOURCES Transfer out		(26.725)		N/A
Total other financing sources		(36,725)		N/A N/A
Total other interioring courses		(00,720)		14//
Net change in fund balances	(186,827)	175,193	203,981	
Fund balances - beginning				
Unassigned	753,570	391,550	327,516	
Fund balances - ending				
Assigned Working capital	271,120	271,120	271,120	
Unassigned	295,623	295,623	260,377	
Fund balances - ending	\$ 566,743	\$ 566,743	\$ 531,497	
-				

RIVER RIDGE

COMMUNITY DEVELOPMENT DISTRICT STATEMENT OF REVENUES, EXPENDITURES, AND CHANGES IN FUND BALANCES: SPECIAL REVENUE FUND - SERIES 2022A FOR THE PERIOD ENDED SEPTEMBER 30, 2023

	Current Month	Year to Date
REVENUES	\$ -	\$ -
Total revenues		
EXPENDITURES		
Capital Outlay		187,196
Total Field services		187,196
Debt Service		
Interst expense	-	11,890
Total debt service		11,890
Total expenditures		199,086
OTHER FINANCING SOURCES		
Transfer in	-	11,890
Total other financing sources		11,890
Net change in fund balances Fund balances - beginning	-	(187,196)
Unassigned	62,443	249,639
Fund balances - ending	\$ 62,443	\$ 62,443

RIVER RIDGE

COMMUNITY DEVELOPMENT DISTRICT STATEMENT OF REVENUES, EXPENDITURES, AND CHANGES IN FUND BALANCES: SPECIAL REVENUE FUND - SERIES 2022B FOR THE PERIOD ENDED SEPTEMBER 30, 2023

	Current Month	Year to Date
REVENUES	\$ -	\$ -
Total revenues		
EXPENDITURES		
Debt Service		
Interest expense	-	14,835
Total debt service		14,835
Other contractual		
Capital outlay	-	462,142
Total other contractual		462,142
Total expenditures		476,977
OTHER FINANCING SOURCES		
Transfer in	_	14,835
Total other financing sources		14,835
Net change in fund balances Fund balances - beginning	-	(462,142)
Unassigned	112,173	574,315
Fund balances - ending	\$ 112,173	\$ 112,173

RIVER RIDGE COMMUNITY DEVELOPMENT DISTRICT CHECK REGISTER SEPTEMBER 30, 2023

River Ridge CDD **Check Detail**

September 2023

Туре	Num	Date	Name	Item	Account	Paid Amount	Original Amount
Bill Pmt -Check	СВІ	09/05/2023	FPL		151.003 · SRF - Peli		-831.63
Bill Bill	55697 67220	09/05/2023 09/05/2023			539.024 · Street Lig 539.024 · Street Lig	-346.41 -485.22	346.41 485.22
TOTAL						-831.63	831.63
Bill Pmt -Check	СВІ	09/05/2023	FEDEX		151.003 · SRF - Peli		-178.69
Bill Bill	8-238 8-230	09/05/2023 09/05/2023			519.410 · Postage 519.410 · Postage	-21.97 -156.72	21.97 156.72
TOTAL						-178.69	178.69
Bill Pmt -Check	6333	09/05/2023	BENTLEY ELECTRI		151.003 · SRF - Peli		-1,100.00
Bill	2023	09/05/2023			539.026 · Aeration r	-1,100.00	1,100.00
TOTAL						-1,100.00	1,100.00
Bill Pmt -Check	6334	09/05/2023	JOHNSON ENGINE		151.003 · SRF - Peli		-825.00
Bill	20044	09/05/2023			538.300 · NPDES Pr	-825.00	825.00
TOTAL						-825.00	825.00
Bill Pmt -Check	6335	09/05/2023	LAZS LAWN SERVI		151.003 · SRF - Peli		-6,637.60
Bill Bill	7252 7254	09/05/2023 09/05/2023			538.340 · Other Con 538.340 · Other Con	-4,209.00 -2,428.60	4,209.00 2,428.60
TOTAL						-6,637.60	6,637.60
Bill Pmt -Check	6336	09/05/2023	M.R.I. CONSTRUCT		151.003 · SRF - Peli		-11,200.00
Bill	62	09/05/2023			539.025 · Drainage	-11,200.00	11,200.00
TOTAL						-11,200.00	11,200.00
Bill Pmt -Check	6337	09/05/2023	M.R.I. UNDERWAT		151.003 · SRF - Peli		-77,800.00
Bill	4117	09/05/2023			539.022 · Drainage	-77,800.00	77,800.00

River Ridge CDD **Check Detail**

September 2023

Туре	Num	Date	Name	Item	Account	Paid Amount	Original Amount
TOTAL						-77,800.00	77,800.00
Bill Pmt -Check	6338	09/05/2023	MCCULLERS CON		151.003 · SRF - Peli		-54,927.00
Bill Bill	09052 3007106	09/05/2023 09/05/2023			538.602 · Cap Outlay 538.602 · Cap Outlay	-40,527.00 -14,400.00	40,527.00 14,400.00
TOTAL						-54,927.00	54,927.00
Bill Pmt -Check	6339	09/05/2023	WOODWARD, PIRE		151.003 · SRF - Peli		-1,399.65
Bill	37044	09/05/2023			514.310 · Legal Fees	-1,399.65	1,399.65
TOTAL						-1,399.65	1,399.65
Bill Pmt -Check	6340	09/26/2023	EGIS INSURANCE		151.002 · Suntrust		-7,779.00
Bill	19744	09/26/2023			155.000 · Prepaid E	-7,779.00	7,779.00
TOTAL						-7,779.00	7,779.00
Bill Pmt -Check	6341	09/26/2023	FEDEX		151.002 · Suntrust		-153.82
Bill Bill	8-252 8-266	09/26/2023 09/26/2023			519.410 · Postage 519.410 · Postage	-7.80 -146.02	7.80 146.02
TOTAL						-153.82	153.82
Bill Pmt -Check	6342	09/26/2023	FL GIS SOLUTION		151.002 · Suntrust		-380.00
Bill	1255	09/26/2023			519.320 · Engineering	-380.00	380.00
TOTAL						-380.00	380.00
Bill Pmt -Check	6343	09/26/2023	M.R.I. CONSTRUCT		151.002 · Suntrust		-12,850.00
Bill	64	09/26/2023			539.025 · Drainage	-12,850.00	12,850.00
TOTAL						-12,850.00	12,850.00
Bill Pmt -Check	6344	09/26/2023	PRECISION CLEAN		151.002 · Suntrust		-1,450.00
Bill	84966	09/26/2023			538.500 · Street Sw	-1,450.00	1,450.00

River Ridge CDD Check Detail

September 2023

Туре	Num	Date	Name	Item	Account	Paid Amount	Original Amount
TOTAL						-1,450.00	1,450.00
Bill Pmt -Check	6345	09/26/2023	PREMIER LAKES		151.002 · Suntrust		-5,755.00
Bill	1173	09/26/2023			539.021 · Lake/Wetl	-5,755.00	5,755.00
TOTAL						-5,755.00	5,755.00
Bill Pmt -Check	6346	09/26/2023	UNIVEST CAPITAL		151.002 · Suntrust		-1,886.27
Bill	93459	08/31/2023			539.027 · Water Ma 155.000 · Prepaid E	-97.46 -1,788.81	97.46 1,788.81
TOTAL						-1,886.27	1,886.27
Bill Pmt -Check	6347	09/26/2023	WOODWARD, PIRE		151.002 · Suntrust		-1,116.85
Bill	37646	09/26/2023			514.310 · Legal Fees	-1,116.85	1,116.85
TOTAL						-1,116.85	1,116.85
Bill Pmt -Check	6348	09/26/2023	WRATHELL, HUNT		151.002 · Suntrust		-5,013.25
Bill	2023	09/26/2023			513.311 · Managem 519.411 · Telephone 519.470 · Printing a 539.020 · Field Man 538.336 · Q & A	-4,284.00 -33.33 -62.50 -416.67 -216.75	4,284.00 33.33 62.50 416.67 216.75
TOTAL						-5,013.25	5,013.25

UNAUDITED FINANCIAL STATEMENTS A

River Ridge CDD
Pelican Sound Program Updated 9.20.23

		YTD	Planned/		
	<u>Budget</u>	<u>Actual</u>	<u>Encumbered</u>	<u>Total</u>	<u>Variance</u>
Drainage Pipe Inspections & Cleaning	50,000	6,175	86,350	92,525	-42,525
Draianage Pipe Repair	100,000	33,151	39,900	73,051	26,949
Roadway	35,000	112,140		112,140	-77,140
Lake Bank Remediation/Dry Retention	50,000	12,575		12,575	37,425
Aeration Repairs	0	9,258		9,258	-9,258
Lakes/Wetlands	<u>101,000</u>	<u>-1,831</u>	<u>85,508</u>	<u>83,677</u>	<u>17,323</u>
_	336,000	171,468	211,758	383,226	-47,226
Contingencies	50,000	298		298	49,702
Grand Total					2,476

UNAUDITED FINANCIAL STATEMENTS B

River Ridge Breakdown September 20, 2023

Summary:

Drainage Pipe Annual Inspection & Cleaning Projects:

- Florida Painters Outfall Structure Painting \$875.00
- MRI, Inspection Annual Storm Structure Inspections \$5,300.00 (and includes Hammock Greens)
- MRI, Inspection Annual Storm Structure Cleaning (includes Hammock Greens) \$86,350 (completed 8/4/23)

Total: \$92,525.00

Planned Drainage Pipe Repair:

- MRI Construction May/June 2023 Repair Projects (approved 5/24/22 by the Board)
 - 1. CB103 6" crack in 18" Pipe \$12,850.00 (completed 9/13/23)
 - 2. CB213 Replacement of 2 grates \$1,850.00 (completed 7/12/23)
 - 3. CB132 Sink hole around box \$1,200.00
 - 4. CB104 & CB105 Replacement of riser on man-hole \$2,800.00
 - 5. CB96 Crack at first two sections of Pipe; replacing two, eight-foot sections of the pipe \$10,000.00
 - 6. CB4 Lining the pipe (off Southern Hills Drive) due to pipe broken \$11,200.00 (Completed 8/25/23)

Total: \$39,900 (Work to be completed during the months of May thru September)

- MRI Construction:
 - 7. Dry Retention @ River 4 drain repair \$8,200.00
 - 8. E-2 Weir Structure Repair adjacent to River Course #7 \$9,827.00
 - 9. Pinehurst CB-166 Swale Repair \$5,823.91
 - 10. Structure CB-255 Rip/Rap Drain Structure \$6,800.00 (approved 5.23.23)
 - 11. CB 96 C/O #2 Removal & Replacement of an additional 8' section of 24" RCP Pipe located @ H1-A/Turnberry Lake Drive (7/6/23) \$2,500.00

Total: \$33,150.91

Overall Total: \$73,050.91

Roadway Maintenance & Traffic Calming:

- Collier Paving October \$63,744.00 (Sidewalk/Grinding/Valley Gutter Curbs/Roots/& Asphalt)
- Collier Paving January \$3,467.25 (Sidewalk Replacement)
- Lykins Sign-Tek Hurricane Ian Sign Repairs/Replacements \$9,540.00 (PSGRC to reimburse and have been invoiced)
- Collier Paving December \$10,020.00 (Turnberry Repairs approved October 2021)
- Collier Paving May \$24,422.16 (Sidewalk Grinding/Repairs/Replacements)
- Collier Paving August \$10,486.42 (Turnberry/Asphalt/Car Stop Repairs)

Total: \$121,679.58 - \$9,540.00 = \$112,139.58

Lake Bank Remediation/Dry Retention Enhance:

- Solitude Lake Management November Cord Grass Trimming Along River Course #4, #6 - #8 - \$2,275.00
- Premier Lakes February Hurricane Ian Debris Removal Project Dry Retention & FPL Flowway - \$4,000.00
- Premier Lakes June Sound 9 Conservation Trimming \$650.00
- Premier Lakes May Mowing of River 6 \$850.00
- Premier Lakes August Sound 9 Conservation Area Tree Trimming \$4,800.00

Total: \$12,575.00

Lake/Wetland:

- Current Contract \$69,060.00
- Nano Bubblers Lease Equipment w/ Solitude \$16,448.00 (\$8,224.00 represents six months reimbursement request (H1-A, H1-B & E7-A) (Credit/reimbursement represents five months of \$6,853.34)
- Nano Bubbler Lease Agreement w Univest Capital Monthly Installments + Doc Fee \$3,577.62 represents invoices for the months of July/August & \$385.00 Doc Fee. \$3,962.62
- E1-C Talapia Fish Kill Cleanup Project (July 17th) \$1,060.00.

Total: \$90,530.62 - \$6,853.34 = \$83,677.28

Aeration Repairs:

- E4-A & H1-B Bio-Generator Repairs \$500.00
- H1-B, E4-A, H1-C, H2-A, E7-A, E3-C & E1-E \$2871.00
- E4-A, E7-A, E3-C & E1-E \$3,306.00
- H1-A \$350.00 (insulation and quiet muffler install)
- E8-A \$838.00 (Compressor Replacement July)
- E1-C \$1,100.00 (replacement of burnt panel and meter can/permitting and inspections)
- E4-A & E1-C Repairs: \$293.00

(Repairs include broken diffuser bases, diffuser stone replacements, compressor)

Total: \$9,258.00

Contingencies:

MINUTES

DRAFT

1 2 3 4	RIVI	S OF MEETING ER RIDGE VELOPMENT DISTRICT				
5	The River Ridge Community Development District Board of Supervisors held a Regular					
6	Meeting on September 26, 2023 at 1:00 p.m., in the Sound Room at the River Club Conference					
7	Center (Second Floor of Fitness Center), 4584	Pelican Sound Boulevard, Estero, Florida 33928, via				
8	Zoom at https://us02web.zoom.us/j/8208624	46862 and telephone at 1-929-205-6099, Meeting				
9	ID: 820 8624 6862 for both.					
10						
11 12	Present were:					
13	Bob Schultz (via phone/Zoom)	Chair				
14	Terry Mountford	Vice Chair				
15	Robert Twombly	Assistant Secretary				
16	Jim Gilman	Assistant Secretary				
17	Kurt Blumenthal	Assistant Secretary				
18						
19	Also present were:					
20						
21	Chuck Adams	District Manager				
22	Cleo Adams	District Manager				
23	Shane Willis	Operations Manager				
24	Tony Pires	District Counsel				
25	Charlie Krebs	District Engineer				
26	Eric Long	PSGRC General Manager				
27	Jim McGivern (via phone/Zoom)	PSGRC President				
28	Neil Collins (via phone/Zoom)	PSGRC Vice President				
29	Alex Kurth	Premier Lakes				
30	Bill Kurth	Premier Lakes				
31	Larry Fiesel	Resident				
32						
33	FIRST ORDER OF BUSINESS	Call to Carlo (Pall Call				
34	FIRST ORDER OF BUSINESS	Call to Order/Roll Call				
35 36	Mrs. Adams called the meeting to orde	r at 1:00 p.m. Supervisors Mountford, Blumenthal,				
37	Gilman and Twombly were present. Supervisor Schultz attended via telephone.					

68

twice a year in May and October.

On MOTION by Mr. Mountford and seconded by Mr. Blumenthal, with all in 39 favor, authorizing Mr. Schultz's attendance and full participation, via 40 telephone/Zoom, due to exceptional circumstances, was approved. 41 42 43 44 **SECOND ORDER OF BUSINESS** Public Comments: Agenda Items (5 minutes 45 per speaker) 46 47 There were no public comments. 48 49 THIRD ORDER OF BUSINESS **Update: Premier Lakes, Inc. [Alex Kurth]** 50 51 Mr. Alex Kurth and Mr. Bill Kurth reported the following: 52 \triangleright Lakes with minimal grass and algae were treated this month. Those with a small amount 53 of algae growth will be treated this week. Overall, the lakes look good. The wetland crews completed treatment of the conservation areas. 54 \triangleright 55 \triangleright The flow ways were treated again and most of the spike rush was eradicated to ensure 56 proper drainage. 57 Repairs to the bio-generator in Lake E4-A and the aeration system in Lake E1-C were 58 completed and both are in working condition. 59 \triangleright The downed buttonwoods in Conservation Area B2194-#9 were trimmed and are staked 60 and upright. 61 The wetland crews are on site today treating Conservation Area B2264, by the tennis court, in preparation of the scheduled replanting of native plants damaged by Hurricane Ian. 62 63 \triangleright Prior to the meeting, all the nano-bubbler equipment was inspected and is operational. Lakes H1-B and H1-C do not have algae, submersed vegetation or grasses and look as 64 good as they can possibly look. The problem lakes seem to be staying in good condition. 65 66 Asked about canna lilies by Rivers 7A and 8 being trimmed, Mrs. Adams stated that the 67 project will be scheduled during October and will include Lake H1-B; maintenance is performed

Asked about power to the Masters Lake, it was noted that Florida Power & Light (FPL) installed the replacement meter and crews will be rewiring and replacing damaged parts of the fountain and running tests before turning it on.

Mr. Long indicated that, after much effort, they were able to submit the wet well application to FPL's portal and is in FPL's que, under review.

A Board Member stated that the lake fountain east of the Edgewater community is not working. It was noted that FPL has planned several power outages for that area; the next one is scheduled for this Thursday. It will inspected it after the meeting.

FOURTH ORDER OF BUSINESS

Consideration of Anchor Marine Services Proposal #2295 to Install Geo-Filter™ Tube Erosion Barrier System at Lake #E8A

Mr. Willis presented the Anchor Marine Services proposal for lake bank remediation at Lake E8-A, on the residential side and a portion of the golf course side. He recalled that, during the annual audit, this is one of the lakes identified to monitor for the last four years.

Discussion ensued regarding the cause of the erosion, cost, 2024 budget, having the proposal also include replacing of sod on the residential side and coordinating grass installation with the Golf Club.

This item was deferred to the next meeting to clarify outstanding items on the proposal.

Mr. Pires pointed out that the proposal, if approved, is contrary to the legislative Prompt Payment Act. Mrs. Adams stated that the proposal will be an exhibit to the CDD's standard contract, which covers all CDD statutory requirements.

Regarding when the work will commence, once the proposal is approved, Mr. Willis will schedule the project for May 2024, once the season ends. The map and littoral planting proposal will be presented at the next meeting. It was noted that the littoral costs will be coded under a separate budget line item.

FIFTH ORDER OF BUSINESS

Continued Discussion: Safety Hazard Request Letter [Pelican Sound Dr. and Pelican Sound Blvd. Intersection]

- 101 Discussion: Traffic Calming
 - Consideration of Quote to Conduct Traffic Count During Season

Mr. Schultz stated that he, Mr. Long and Mr. Krebs discussed and agreed to proceed with the Traffic Survey. Mr. Krebs stated that Mr. Ted Treesch plans to do the survey during the season, over multiple days. He discussed the process and stated that a proposal will be submitted once they finalize the dates. Mr. Long noted that the in season is February, March and April and the highest traffic count days are Monday through Friday.

SIXTH ORDER OF BUSINESS

Discussion/Update: Operating Funds Investment Options

Mr. Adams reviewed investment options for the CDD's surplus funds. He thinks that the BankUnited Insured Cash Sweep (ICS) deposit program is the best option, as it is fully backed beyond FDIC limits, has no set minimum deposit requirement, rates are flat across the board, it is 100 basis points below the Federal Funds Rate and will automatically adjust monthly. He responded to questions about the ICS program and BankUnited and noted that BankUnited included the State Certificate of Qualified Public Depository (QPD) in the proposal package.

A Board Member noted the FDIC protection and BankUnited's mediocre credit rating. Mr. Pires stated that the public depository is part of a collateral pool with a number of banks and that it is the State's Chief Financial Officer that makes the determination for designating a bank as a QPD.

On MOTION by Mr. Blumenthal and seconded by Mr. Schultz, with all in favor, authorizing Staff and the Chair to take all steps necessary to open an ICS account with BankUnited, was approved.

SEVENTH ORDER OF BUSINESS

Acceptance of Unaudited Financial Statements as of August 31, 2023

- 131 A. Budget Variance
- 132 B. Breakdown
- 133 C. Proposed Budget 2023-2029 [5 Year Plan]

Asked if the Page 4, "Debt service (prin & int) 2022" note should be offset under Debt Service, Mr. Adams stated he will ask Accounting and also ask if opening multiple ICS accounts by fund is preferred for auditing purposes.

Mrs. Adams presented the Unaudited Financial Statements as of August 31, 2023.

The financials were accepted.

EIGHTH ORDER OF BUSINESS

Approval of August 22, 2023 Public Hearing and Regular Meeting Minutes

The following change was made:

Line 226: Delete "climate"

On MOTION by Mr. Blumenthal and seconded by Mr. Twombly, with all in favor, the August 22, 2023 Public Hearing and Regular Meeting Minutes, as amended, were approved.

Active Action and Agenda Items

Items 8, 10 and 14 were completed.

Item 6: Mr. Krebs will follow up on the status of the proposal.

Item 10: Mr. Willis noted the Board's decision for the letter to the homeowner to exclude the request to reimburse the CDD approximately \$1,200 to replace the littorals.

Item 13: Regarding the well program, Mr. Long stated that Water Science still has some testing to do once the contract is signed, thinks the CDD is moving in the correct direction of upsizing the current well and adding an additional well and confirmed that the CDD only has to update the South Florida Water Management District (SFWMD) permit to include the additional well. He is waiting for FPL to upgrade the power before commencing installation.

Asked about the condition of the new planting, Mr. Long stated that EarthBalance replaced about 150 plants that were past life expectancy at no charge and is still working on the irrigation valves.

166 167	NINTH	ORDER OF BUSINESS	Staff Reports
168	A.	District Counsel: Woods	ward Pires & Lombardo, P.A.
169		There was no report.	
170	В.	District Engineer: Hole I	Montes, Inc.
171		Mr. Krebs stated that Co	ollier is on site grinding and replacing sidewalks and will submit a
172	change	e order, as certain areas h	nave deteriorated to the point that grinding is no longer an option
173	and th	e pad will need to be r	epaired. Mrs. Adams suggested proceeding with the work and
174	ratifyir	ng it at the next meeting	
175	c.	District Manager: Wrat	hell, Hunt and Associates, LLC
176		I. Key Activity Dat	es
177		The September 2023 Ke	y Activity Dates list was included for informational purposes.
178		Mr. Schultz asked for co	nfirmation that street sweeping commenced.
179		The following questions	/items were answered and/or discussed:
180	>	Ask if the apartment cor	nplex 10-acres is part of the CDD, Mr. Adams replied affirmatively.
181	>	Regarding how assessm	ents will be billed to the Developer, the bill will be submitted to
182	the apa	artment complex owner,	who will collect payments from the 219 tenants.
183	>	The current assessment	amount for the apartment and commercial property is \$164.35;
184	219 ur	nits will be added to th	e General Fund, which will reduce the overall Operation and
185	Mainte	enance (O&M) costs.	
186	>	Regarding the CDD's res	ponsibility once it is developed, the CDD will continue to maintain
187	the lan	dscape and lighting off U	S 41, as usual; the only addition is drainage from the parcel, which
188	was alr	ready modeled into the p	permit.
189		Mr. Pires asked Mr. Kre	bs if he is monitoring the construction permit. Mr. Krebs stated
190	he will	add the CDD as an intere	ested party to the permit.
191	>	Regarding if the entra	nce and exit is just off Pelican Sound Drive, it is. The Florida
192	Depart	ment of Transportation ((FDOT) will need to conduct a Traffic Study once the parcel on the
193	other s	side of the street, east of	US 41, is developed.
194		II. NEXT MEETING	DATE: October 24, 2023 at 1:00 PM
195		o QUORUN	л снеск

DRAFT

September 26, 2023

RIVER RIDGE CDD

210 211 213	212 213		
	211 212		

DRAFT

RIVER RIDGE CDD

September 26, 2023

ACTIVE ACTION AND AGENDA ITEMS

RIVER RIDGE CDD ACTIVE ACTION AND AGENDA ITEMS

From 9.26.23 Meeting – for 10.24.23 Agenda

1.	CONTINUING	Speakers to identify themselves.
2.	ACTION/AGENDA	10.26.21 Mr. Childers: Follow up on request for FPL to install street light at Pelican Sound Dr & Southern Hills Dr. 03.22.22 Travis waiting for FPL to call. 12.13.22 Mr. Long: Ask FPL to repair & relocate street light to new preferred location. 02.28.23 FPL started repair work. ONGOING
3.	ACTION	12.14.21 PSGRC: Send periodical e-blast communications. ONGOING
4.	ACTION	Mr. Long: Continue sending e-blasts that CDD might take action if drivers do not adhere to stop signs and if violations increase. ONGOING
5.	ACTION	Mr. Krebs: Inspect SE corner of The Masters and request quotes for work. 02.28.23/03.28.23 Obtain quotes from MRI for stormwater management project, such as inspect inlet and grout the pipe in Pinehurst. Email Mrs. Adams location of Master Circle inlet in Pinehurst and include more details in stormwater improvement write up. 07.25.23 Project is on the surveyors' schedule to complete. 09.26.23 Mr. Krebs to follow up on status of proposal. ONGOING
6.	ACTION	05.23.23 Mr. Adams: For lakes, fountains and aerators, review/confirm Consent to Use Agreement is in order. 06.27.23 All completed except fountains. Mr. Pires: Provide Mr. Long with License Agreement template for the four fountains. 06.27.23 Mr. Pires sent the Agreement to Mr. Long. ONGOING
7.	ACTION	06.27.23 Mr. Krebs: Pelican Sound Dr & Pelican Sound Blvd intersection letter-inspect/ensure it is in compliance. Recommend proper study, ways to improve safety, traffic flow, costs and timeline. 09.26.23 Mr. Krebs: Provide traffic study dates to vender and present proposal at the next meeting. ONGOING
8.	ACTION	06.27.23 Mr. Willis: Obtain proposal for alternate crosswalk signage option & review requirements to alter crosswalk. ONGOING
9.	ACTION	06.27.23 Mr. Krebs: Present quote from Hydrologist Kirk Martin for ways to increase the CCD's water allocations to offset deficiency due to reduction by Three Oaks Water Reclamation Facility. COMPLETED 07.25.23 Mr. Krebs will work with Eric L. to reduce costs. 09.26.23 Mr. Krebs: Update the SFWMD permit to include additional well. ONGOING
10.	. ACTION	09.26.23 Mr. Kurth: Review Rivers 7 and 8 and commence canna lily

trimming project, to include Lake H1-B during October. ONGOING

RIVER RIDGE CDD ACTIVE ACTION AND AGENDA ITEMS

From 9.26.23 Meeting – for 10.24.23 Agenda

11. ACTION	09.26.23 Mr. Kurth: After meeting, confirm lake fountain in Edgewater community is working properly. ONGOING
12. ACTION	09.26.23 Mr. Willis: Clarify outstanding items in Anchor Marine proposal and provide updated map, an additional proposal and a proposal for littorals at the next meeting. Schedule project to commence May 2024. ONGOING
13. ACTION	09.26.23 Mr. Adams: Check with Accounting on offsetting Debt Service cost with revenue and if opening multiple ICS accounts is the preferred method for the annual audit. ONGOING
14. ACTION	09.26.23 Mr. Krebs: Submit Collier Paving Change Order to Mrs. Adams. ONGOING
15. ACTION	09.26.23 Mr. Willis: Confirm street sweeping project commenced. ONGOING
16. ACTION	09.26.23 Mr. Krebs: Add the CDD as interested party to the apartment complex construction permit. ONGOING

STAFF REPORTS CI

RIVER RIDGE CDD Key Activity Dates Updated: October 2023

Description	Reference	Submit To	Due Date	MONTH/DATE
FPL and Outfall Ditch	SOP	N/A	Quarterly reviews and maintenance performed as required. Maintenance performed/completed the week of September 11th.	Jan/May/July/Sept
Bubble-Up Structures located between Gleneagles/Golf Course within the Dry Retention	SOP	N/A	Quarterly reviews and maintenance performed as required. Maintenance performed/completed the week of September 11th.	Jan/April/July/Sept
Control Structure CB-166 adjacent to Pinehurst Greens Drive	SOP	N/A	Quarterly reviews and maintenance of any required debris removal. Completed the week of September 11th.	March/June/September/D ecember
Dry Retention River Course #6	SOP	N/A	50% Mowing of Zone 1 completed in the Spring 2022; 50% mowing of Zone 1 was completed June 9, 2023; with no mowing in the Spring of 2024.	Spring 2025
Dry Retention Cord Grass Trimming	SOP	N/A	Annual Cord Grass trimming was completed November 21, 2022. Cord Grass trimming has been scheduled for October 23, 2023.	10/1/2023
River (8) Tee Box Harvesting & H1-B Canna Lilly trimming	SOP	N/A	Harvesting completed May 2023. Staff to mow Canna Lilly at this location, as well as H1-B (resident side of pond) Completed in October, 2022; on an annual basis and may be necessary twice per year. May 2023 Not Needed.	October/May
Lake & Dry Retention Audit Report	SOP	N/A	Annual inspection and report of all District owned Lakes & Dry Retention. Report includes review of specific items related to water quality, lake maintenance deficiencies, littoral plant health and population, structural integrity of lake banks and pipework, aerator operation and any unauthorized activities in or adjacent to the lakes. Audit Completed on Monday, May 22,2023.	6/1/2024
Aeration Inspection Review and Reporting	SOP	N/A	Bi-Annual Inspections were completed in April.	October 2023/May 2024
Lake Littoral Plantings	SOP	N/A	Review of ponds for littoral supplemental planting during annual audit. The following lakes were identified June 2022: E1-B, E3-A, E3-C, E4-A (removed by H/O); E7-A, E8-A, H1-A, H1-B and H2-A.	6/1/2024 Project
Lake Bank Remediation	SOP	N/A	Continue to monitor H1-A for future repairs.	6/1/2024
Lake Bank Remediation	SOP	N/A	E8-A identified June 2023 for required bank restoration.	Will be scheduled under 2023/24 fiscal year budget

Street Sweeping @ 5 MPH		N/A	Weekly December 1 through February & 2 x's per week March thru April 31, Bi weekly remainder of the year. Street Sweeper provides their gate pass to the Foreman with each visit.	January thru December
Additional Street Sweeping by Precision Cleaning	SOP	N/A	Street Sweeping of all Roadways within the Boundaries of the District. Precision Cleaning is under contract for the weeks: Sep 15 & 29, Oct 13 & 27, Nov 10 & 24	Sep/Oct/Nov annually
Annual Letter to the Residents to include quarterly Letters submitted by Bob Twombly.	SOP	All Residents as well as PSGRC Staff & mailed to Estero Property Owners Association	Annual news letter to be distributed to all residents during the February time frame providing past projects & accomplishments as well as upcoming events. Board of Supervisors to provide information to District Staff in a timely manner in order to be included in the Newsletter. Newsletters are to be emailed to Pelican Sound GM, Meadows Representative and Mailed to Estero Property Owners Association only.	2/25/2024
Water Quality Sampling of Lake H1-B	SOP	N/A	Premier Lakes to provide a water quality analysis in order to see the parameters when the lake looks good, so if it goes bad again, we can compare what changed by obtaining an additional sample	January 2022 first sample
Lake E7-A Dye Treatments	SOP	N/A	Approved and budgeted commencing 2023 - Premier (new contractor) - Lake E7-A - Dye treatments January thru April - Premier Lakes, Inc. will commence at no charge for these services.	January through April 2024
Culvert/Interconnecting Drain Pipe Inspection and cleanout	SOP	N/A	Annual inspection and report of all District roadside catch basins, interconnect piping and outfall structures. Proposal approved at the April meeting to clean at 25%. To include Hammock Greens. Project completed mid August.	4/1/2024 thru 7/15/24
NPDES Report Filing	SOP	N/A	As mandated, the District must participate in the National Pollutant Discharge Elimination System Program. It is designed to improve storm water quality through construction activity monitoring, periodic facility review and inspection, public education, etc.	10/1/2023 - Agenda Item - Presentation in October
Certificate of District Registered Voters	190(3)(a)(d)	District receives annually from the local Supervisor of Elections	Due April 15th of each year and must be read into the record at a regularly scheduled meeting (no additional filing is required)	4/1/2024
Road & Gutter Inspections & Inspections of asphalt depressions	SOP	N/A	Annual Inspection to be completed by the District Engineer during the month of October. Including review of asphalt depressions in the event we need to ROV a pipe - MRI to inspect if necessary. Repairs completed in November 2022	Oct-23
Sidewalk & Line of Sight Inspections	SOP	N/A	Inspection completed in August & October by the PSGRC & by the District Engineer. Note: Sidewalk grinder to be rented @ a cost of \$750.00 per week as necessary. Last inspection May 2023.	October/May
Annual Financial Report	190.008/218.32 & 39	Florida Department of Financial Services	45 days after the completion of the Annual Financial Audit but no more than 9 month's after the end of Fiscal Year.	6/1/2024

Proposed Budget	189.016, 189.418		Due to local governing authority (county or municipality) by June 15 each year.	6/15/2024
	& 200.065		Long Range Capitol Improvements forecast to include landscape plans from the PSGRC.	
2022 Budget & Other Events	SOP		Filter & Install - Metro Pumping - \$141,287.Maxicon Wire & Ground Rod Install - Irrigation Concepts - \$195K. Controller Install - Global Irrigation Solutions - \$55,978. Landscape Renovation Projects - Hannula Landscape - \$598,432.	Commenced 6/1/2022
Assessment Roll Certification	Local County Requirement		For most counties, submission and certification of the annual assessment roll is due by September 15th of each year.	9/15/2024
Insurance Renewal	SOP	N/A	Bind Insurance for upcoming Fiscal year with an effective of October 1st thru September 30th	10/1/2023
Adopted Budget	189.016, 189.418 & 200.065	Due to local governing authority (county or municipality)	Due to local governing authority (county or municipality) by October 1st each	10/1/2023
Qualified Public Depositor Annual Report to CFO	280.17		By November 30 of each year, file annual report for the period ending September 30th.	11/30/2023
Fiscal Year Annual District Filing Fee and Update Form	190, 189.064 & 189.018 & Chapter 73C-24, F.A.C.	Florida department of Economic Opportunity (Special District Accountability	Annual filing fee of \$175.00 is paid to the Florida Department of Economic Opportunity. The filing of the Update Form is required to verify the status of the Special District and to update any changes (including changes to the registered agent). Filing Fee invoice and Update Form is mailed out by the State on October 1st of each year. The fee and form are due and must be postmarked by the following December 3rd.	12/1/2023
Letter of Explanation for the Assessment Levels	SOP	All Residents as well as PSGRC Staff	BOS requested staff to develop a letter to be sent to Residents explaining the increase in their assessments and is required to be distributed (30) days before the Public Hearing and received by WHA, Corporate fourty days in advance of the hearing date.	To be mailed no later than July 20th annually, and received by WHA, Corporate 6/26/24 as maybe necessary.

STAFF REPORTS CII

BOARD OF SUPERVISORS FISCAL YEAR 2023/2024 MEETING SCHEDULE

LOCATION

River Club Conference Center, Sound Room (Second Floor of Fitness Center) 4784 Pelican Sound Boulevard, Estero, Florida 33928

DATE	POTENTIAL DISCUSSION/FOCUS	TIME
October 24, 2023	Regular Meeting	1:00 PM
	https://us02web.zoom.us/j/83318572513 Meeting ID: 8	
Dial by	your location 1 929 205 6099 Meeting ID: 833 1857 251	.3
November 28, 2023	Regular Meeting	1:00 PM
Join Zoom Meeting,	https://us02web.zoom.us/j/83318572513 Meeting ID: 8	833 1857 2513
Dial by	your location 1 929 205 6099 Meeting ID: 833 1857 251	.3
December 12, 2023*	Regular Meeting	1:00 PM
	https://us02web.zoom.us/j/81617925983 Meeting ID:	816 1792 5983
	your location 1 929 205 6099 Meeting ID: 816 1792 598	
,		
January 23, 2024	Regular Meeting	1:00 PM
Join Zoom Meeting,	https://us02web.zoom.us/j/89848208244 Meeting ID:	898 4820 8244
Dial by	your location 1 929 205 6099 Meeting ID: 898 4820 824	14
February 27, 2024	Regular Meeting	1:00 PM
Join Zoom Meeting,	https://us02web.zoom.us/j/89848208244 Meeting ID:	898 4820 8244
Dial by	your location 1 929 205 6099 Meeting ID: 898 4820 824	14
March 26, 2024	Regular Meeting	1:00 PM
	https://us02web.zoom.us/j/89848208244 Meeting ID:	
	your location 1 929 205 6099 Meeting ID: 898 4820 824	
Diarby	your rocation 1 323 203 0033 Weeting 15. 030 4020 024	
April 23, 2024	Regular Meeting	1:00 PM
Join Zoom Meeting,	https://us02web.zoom.us/j/89848208244 Meeting ID:	898 4820 8244
Dial by	your location 1 929 205 6099 Meeting ID: 898 4820 824	14
May 28, 2024	Regular Meeting	1:00 PM
Join Zoom Meeting,	https://us02web.zoom.us/j/89848208244 Meeting ID:	898 4820 8244
Dial by	your location 1 929 205 6099 Meeting ID: 898 4820 824	14

DATE	POTENTIAL DISCUSSION/FOCUS	TIME
June 25, 2024	Regular Meeting	1:00 PM
Join Zoom Meeting, <u>h</u>	ttps://us02web.zoom.us/j/89848208244 Meeting ID:	898 4820 8244
Dial by y	our location 1 929 205 6099 Meeting ID: 898 4820 824	4
July 23 <i>,</i> 2024	Regular Meeting	1:00 PM
Join Zoom Meeting, <u>h</u>	ttps://us02web.zoom.us/j/89848208244 Meeting ID:	898 4820 8244
Dial by y	our location 1 929 205 6099 Meeting ID: 898 4820 824	.4
August 27, 2024	Public Hearing and Regular Meeting	1:00 PM
Join Zoom Meeting, <u>h</u>	ttps://us02web.zoom.us/j/89848208244 Meeting ID:	898 4820 8244
Dial by y	our location 1 929 205 6099 Meeting ID: 898 4820 824	.4
September 24, 2024	Regular Meeting	1:00 PM
Join Zoom Meeting, <u>h</u>	ttps://us02web.zoom.us/j/89848208244 Meeting ID:	898 4820 8244
Dial by y	our location 1 929 205 6099 Meeting ID: 898 4820 824	.4

^{*}Exception

December meeting is two (2) weeks earlier to accommodate the Christmas holiday.