RIVER RIDGE

COMMUNITY DEVELOPMENT DISTRICT

October 25, 2022
BOARD OF SUPERVISORS
REGULAR MEETING
AGENDA

AGENDA LETTER

River Ridge Community Development District OFFICE OF THE DISTRICT MANAGER

2300 Glades Road, Suite 410W • Boca Raton, Florida 33431 Phone (561) 571-0010 • Fax (561) 571-0013 • Toll-free: (877) 276-0889

October 18, 2022

Board of Supervisors River Ridge Community Development District

Dear Board Members:

ATTENDEES:

Please identify yourself each time you speak to facilitate accurate transcription of meeting minutes.

The Board of Supervisors of the River Ridge Community Development District will hold a Regular Meeting on October 25, 2022 at 1:00 p.m., at the Golf Clubhouse (Lakesview Room), 4561 Pelican Sound Blvd., Estero, Florida 33928, and via Zoom at https://us02web.zoom.us/j/82086246862, Meeting ID: 820 8624 6862 or telephonically at 1-929-205-6099, Meeting ID: 820 8624 6862. The agenda is as follows:

- 1. Call to Order/Roll Call
- 2. Public Comments: Agenda Items (5 minutes per speaker)
- 3. Update: SOLitude Lake Management
- 4. Discussion: Comments Regarding Speed Hump at Corkscrew Round-a-Bout
- 5. Discussion: Cars and Golf Carts Not Stopping at Stop Signs and Potential Safety Issues
- 6. Discussion: Detention Pond Drain Blockage
- 7. Update: Landscape and Irrigation Progress Report
- 8. Consideration of Annual NPDES Report
- Discussion: District Engineer's Draft Report Regarding Handling of Water Retention Concerns, Solutions for Areas Along Seaside, The Masters and Other Areas and Engineer's Cost Estimates
- 10. Acceptance of Unaudited Financial Statements as of September 30, 2022
 - 2022 Operations Financial Impact Analysis
- 11. Approval of August 23, 2022 Public Hearings and Regular Meeting Minutes
 - Active Action and Agenda Items

Board of Supervisors River Ridge Community Development District October 25, 2022, Regular Meeting Agenda Page 2

12. Staff Reports

A. District Counsel: Woodward Pires & Lombardo, P.A.

B. District Engineer: *Hole Montes, Inc.*

C. District Manager: Wrathell, Hunt and Associates, LLC

I. Key Activity Dates

II. NEXT MEETING DATE: November 8, 2022 at 1:00 P.M.

QUORUM CHECK

James (Jim) Gilman	IN PERSON	PHONE	☐ No
Bob Schultz	IN PERSON	PHONE	No
Kurt Blumenthal	IN PERSON	PHONE	No
Terry Mountford	IN PERSON	PHONE	☐ No
Bob Twombly	IN PERSON	PHONE	☐ No

13. Supervisors' Requests and Public Comments (5 minutes per speaker)

14. Adjournment

Please feel free to contact me directly at 239-464-7114 with any questions and/or concerns.

Sincerely,

Chesley E. Adams, Jr.

District Manager

River Ridge CDD - Speed Hump at Corkscrew Round-a-Bout Comments:

- Wow this was taken away before and now your doing again.
 Someone isn't doing their job correctly. We will be punished for what the vender do? Anina Bachrach aninabach@aol.com
- 2. This Speed Hump is way too severe. Cars will be torn up going over it. We got along for over a year, including all the times since the brick pavers were put down. Why now with the Speed Hump. Did any accidents happen? – Jerry Weisenauer jlweisenauer@gmail.com
- 3. To Whom it may Concern, What about a 'speed cushion' on the road coming out of Pinehurst area (I believe that road is Pinehurst Greens Drive). I have almost been in 3 car accidents and one golf cart accident with individuals NOT slowing down coming from Pinehurse. WHY NOT A SPEED CUSHION THERE??????!! Who made the decision to only install ONE SPEED CUSHION. God forbid an accident occurs on that side someone will have some serious explaining to do!! Leo Manz leomanz@comcast.net
- 4. The speed bump wasn't necessary. Take it away **David Allen** dandgallen@comcast.net
- 5. Speed bumps overdone nuisance. Round-about adequately slows traffic on its own. **William Byrt wtbyrt@aol.com**
- 6. Thank You Jack Crotty jackcrotty@msn.com

From: K MONDE < kenmon82@comcast.net > Date: September 22, 2022 at 10:56:33 AM EDT

To: Eric Long <<u>elong@psgrc.org</u>>
Subject: Speed bump at roundabout

Eric:

Can we do something about the speed bump near Corkscrew Rd.entrance roundabout? It really is not necessary (you cannot force common sense on people). The biggest issue for me is the bump is too severe or extreme. No matter how slow I am going it jars my back every time I go over it, and I MUST go over it. The ;placement insures that any car passing over it, the driver feels it. Golf carts can pass it to the right, automobiles cannot.

If River Ridge is so inclined to address this perceived need to slow traffic, have them install something less severe and have it extend across the full width of the road. I already have issues with my back as I am sure other elderly members do also.

The purpose of traffic control devices should be to promote a free and even flow of traffic not impede it.

By way of suggestion, 1 or 2 items smaller than a fire hose, placed across the road should be much less severe than the present arrangement, and serve the purpose River Ridge feels necessary to address.

Thank you for your attention to this matter.

Ken Monde

6

Sent: Thursday, September 22, 2022 1:28 PM

To: Eric Long <<u>elong@psgrc.org</u>> **Cc:** <u>sharidperkins@gmail.com</u>

Subject: Re: Detention Pond Drain Blockage

Hi Eric, Fred here. Wanted to let you know that the water in the detention pond has not dropped since the last large rainfall. , 4 or 5 days ago. No water is draining thru the storm grate at the end of the basin by the pond along the drive. Pretty confident it is clogged with debris, as it is unlikely MRI came out and cleaned even though you requested same as per your note to me.

But the drain needs to be attended to asap before the next storm. Not sure if your maintenance team can take a look and attempt to clean off the debris likely impeding water flow.

I saw our NVR Sherri Perkins yesterday. She expressed concern, shared by her neighbors, that the Pinehurst Greens Drive has never experienced flooding that they experienced with the last rain. And while the two Pinehurst drains belching water has slowed down, one has to wonder if something is just not quite right with the storm sewers, despite what MRI engineers are assuring.

Probably more to follow on these issues, Eric, but it does seem feasible that someone could minimally examine that pond drain to get water moving to where it's supposed to go.

Hate to be a burden, but trying to stay ahead of bigger problems for the homeowners and the community.

I've copied Sherri to keep her in the loop as NVR, as she expressed the above-noted concerns yesterday when we conversed. Thank you.

Sent from my iPad

On Aug 15, 2022, at 2:46 PM, Eric Long < elong@psgrc.org > wrote:

I did get confirmation that was inspected and was cleaned.

I asked them to take another look

Eric Long
General Manager/COO, CAM
Pelican Sound Golf & River Club
4569 Pelican Sound Blvd.
Estero, FL 33928
Ofc. 239.948.5232

Cell <u>239.289.5580</u>

www.pelicansoundgrc.com

Email elong@psgrc.org



On Aug 15, 2022, at 2:31 PM, Fred AOL < mlkohnke51@aol.com > wrote:

Thanks, Eric. Let's hope they have a sense of urgency when they see the pic.

Sent from my iPad

On Aug 15, 2022, at 11:10 AM, Eric Long <<u>elong@psgrc.org</u>> wrote:

This is conducted by MRI through River Ridge CDD. I sent the pictures to them to review. But I believe the clean out has occurred inside the pipe.

Thanks,

Eric Long
General Manager/COO, CAM
Pelican Sound Golf & River Club
4569 Pelican Sound Blvd.
Estero, FL 33928
Ofc. 239.948.5232
Cell 239.289.5580
www.pelicansoundgrc.com
Email elong@psgrc.org
image002.jpg



Confidentiality Notice: This email is intended only for the individual/s to whom it is addressed and may contain information that is confidential or privileged. If you are not the intended recipient/s, or the employee or person responsible for delivering it to the intended recipient/s you are hereby notified that any dissemination, distribution, copying or use is strictly prohibited. If you have received this communication in error, please notify the sender immediately by telephone and return the original email to the sender.

From: Fred AOL <<u>mlkohnke51@aol.com</u>>
Sent: Monday, August 15, 2022 11:05 AM

To: Eric Long <<u>elong@psgrc.org</u>>

Subject: Re: Detention Pond Drain Blockage

Thanks for your reply, Eric. Except from the pic I took and sent yesterday, the great is totally covered with debris, rendering the drain useless, as best I can tell. Maybe they will do a once a year intensive "deep clean", but surely someone should be keeping this and other non street grates debris free. Any thoughts on who that might be, and when it is done?

Thanks again, the community is looking great.

Sent from my iPad

On Aug 15, 2022, at 9:28 AM, Eric Long <<u>elong@psgrc.org</u>> wrote:



I checked on the list of River Ridge CDD cleaning and it was scheduled in May and June to be cleaned. I am getting it verified but I believe this has been addressed. Part of the inspection is to review the areas and if needed they are cleaned every year.

Eric Long
General Manager/COO, CAM
Pelican Sound Golf & River Club

4569 Pelican Sound Blvd. Estero, FL 33928

Ofc. 239.948.5232 Cell 239.289.5580

www.pelicansoundgrc.com

Email <u>elong@psgrc.org</u>

image002.jpg



Confidentiality Notice: This email is intended only for the individual/s to whom it is addressed and may contain information that is confidential or privileged. If you are not the intended recipient/s, or the employee or person responsible for delivering it to the intended recipient/s you are hereby notified that any dissemination, distribution, copying or use is strictly prohibited. If you have received this communication in error, please notify the sender immediately by telephone and return the original email to the sender.

From: Fred AOL <<u>mlkohnke51@aol.com</u>>
Sent: Sunday, August 14, 2022 11:32 AM


To: Eric Long < elong@psgrc.org >

Subject: Detention Pond Drain Blockage

Hi Eric, Fred Kohnke here hoping you are enjoying your Sunday. I wanted to draw your attention to the severely blocked drain along in subject detention pond between River 8 and 9, next to the cart path running along Pinehurst Greens Dr. I'm not certain whose responsibility it is to keep it debris free, but it sure looks to create a flood hazard in current state in the event of a serious weather event.

I believe in February I shared some concerns a few of us had in Pinehurst as to the buildup of sediment in the pond, and it's diminishing capacity to retain/detain water, to avoid potential homeowner flooding. I believe someone responded to me that the matter was being looked into, but haven't seen any demonstrable work or communication on moving forward to address.

We are hopeful you can address both matters as timely as possible. Thank you.



Sent from my iPad



RIVER RIDGE

COMMUNITY DEVELOPMENT DISTRICT

2300 Glades Road, Suite 410W; Boca Raton, FL 33431 October 25, 2022

Anna Lomasney NPDES Stormwater Program Florida Department of Environmental Protection 2600 Blair Stone Road, MS 3585, Tallahassee, FL 32399

Re: Lee County NPDES Permit FLS000035-004
River Ridge Community Development District Year 5 Annual Report

Dear Ms. Lomasney,

This letter is an attachment to the approved Annual Report form for Year 5 and is intended to address the items listed below:

- Any changes to Responsible Authority and Designated Stormwater Management Program Contact
- Identification of previously unidentified waterbodies receiving discharges
- Summary of pollutant loading reductions due to changes in stormwater system
- Revisions to SWMP in response to past 2 permit cycle pollutant loading increases
- Existing Monitoring Plan
- TMDL Implementation for prioritized waterbodies with a nutrient TMDL

River Ridge Community Development District (RR CDD) became a Lee County NPDES permit co-permittee in 2004 when Cycle 2 of FLS000035 became effective. RR CDD has fully participated to the extent of its stormwater structural controls ownership allows and intends to continue as needed to meet future Cycle 5 permit requirements.

Both the Responsible Authority and Designated Stormwater Management Program contacts remain the same as recent Year 3 and 4 annual reports. The Responsible Authority and Designated Stormwater Management Contact has been the District Manager and would be subject to change by Board of Supervisor decision in the future.

RR CDD is a completed residential development with all discharges limited to unchanged waterbodies since becoming a co-permittee.

The RR CDD stormwater system remains unchanged with regular operation and maintenance activities only to maintain the established stormwater ponds and other structural controls that provide pollutant reduction benefits.

Pollutant loading calculations included in the Cycle 3 and 4 permits remain essentially the same due to no changes in land uses within RR CDD.

For the previous cycles and Cycle 4 of the permit, RR CDD has used the Lee County Monitoring Station 47A-4GR and intends to continue this reliance on Lee County Monitoring Plan.

RR CDD does not discharge into a nutrient prioritized waterbody and monitors the development of prioritized water bodies by Lee County.

Sincerely,

Chesley E. Adams, Jr.
District Manager
River Ridge Community Development District



Annual Report Form For Individual NPDES Permits For **Municipal Separate Storm Sewer Systems**

(RULE 62-624.600(2), F.A.C.)

- This Annual Report Form must be completed and submitted to the Department to satisfy the annual reporting requirements established in Rule 62-624.600, F.A.C.
- Submit this fully completed and signed form and any REQUIRED attachments by email to the NPDES Stormwater Program Administrator or to the MS4 coordinator (http://www.dep.state.fl.us/water/stormwater/npdes/contacts.htm). Files larger than 10MB may be placed on the FTP site at: ftp://ftp.dep.state.fl.us/pub/NPDES Stormwater/. After uploading files, email the MS4 coordinator or NPDES Program Administrator to notify them the report is ready for downloading; or by mail to the address in the box at right.
- Refer to the Form Instructions for guidance on completing each section.
- Please print or type information in the appropriate areas below.

Submit the form and attachments to: Florida Department of Environmental Protection Mail Station 3585 2600 Blair Stone Road Tallahassee, Florida 32399-2400

SECT	ION I. BACKGROUND INFORMATION								
A.	Permittee Name: River Ridge Community Development District								
B.	Permit Name: Lee County MS4								
C.	Permit Number: FLS000035-004 (Cycle 4)								
D.	Annual Report Year: 🗌 Year 1 🔲 Year 2 🔲 Year 3 🔲 Year 4 🔯 Year 5 🔲 Other, specify Year:								
E.	Reporting Time Period (month/year): 05/2021 through 04/2022								
	Name of the Responsible Authority: Chesley	E Adams, Jr.							
	Title: District Manager								
_	Mailing Address: 9220 Bonita Beach Rd, Suit	te 214							
F.	City: Bonita Springs	Zip Code: 3413	5	County: Lee					
	Telephone Number: 239-464-7114		Fax Number	r: n/a					
	E-mail Address: adamsc@whassociates.com	١							
	Name of the Designated Stormwater Manage	ement Program C	ontact (if differ	erent from Section I.F above):					
	Title:								
	Department:								
G.	Mailing Address:								
	City:	Zip Code:		County:					
	Telephone Number:		Fax Number	,					
	E-mail Address:								
SECT	ION II. MS4 MAJOR OUTFALL INVENT	ORY (Not Appli	cable In Year	r 1)					
A.	Number of outfalls ADDED to the outfall inve (Does this number include non-major outfalls	•		ear (insert "0" if none): 0 Applicable)					
В.	Number of outfalls REMOVED from the outfalls (Does this number include non-major outfalls	-	-	rting year (insert "0" if none): 0 Applicable)					
C.	Is the change in the total number of outfalls of	lue to lands anne	xed or vacated	ed? ☐ Yes ☐ No ☒ Not Applicable					

SECTION III. PART V.B. ASSESSMENT PROGRAM Provide a brief statement as to the status of water quality monitoring plan implementation. Status may include sampling frequency changes, monitoring location changes, or sampling waiver conditions. DEP Note: If permittee participates in a collaborative monitoring plan, permittee may refer to a joint response as defined by the interlocal agreement. Name and date of the approved plan: Lee County Water Monitoring Program, 1992 Status: Water quality monitoring for River Ridge CDD uses data from the Lee County Water Monitoring Program since implementation in 1992. Lee County's 47A-4GR water quality monitoring station on Estero River is used to monitor the water quality from River Ridge CDD to U.S. Waters. Monitoring typically occurs monthly for the following constituents: Chlorophyll-a, Biochemical Oxygen Demand, Cadmium, Chloride, Color, Specific Conductance, Copper, Dissolved Oxygen, Fecal Coliform, Enterococci, Ammonia, Nitrite, Nitrate, Nitrate, Ortho-Phosphorus, Lead, pH, Silica, Temperature, Total Kjeldahl Nitrogen, Total Nitrogen, Total Phosphorus, Total Suspended Solids, Turbidity, and Zinc. Provide a brief discussion of the monitoring and loading results to date which includes a summary of the water quality monitoring data and / or stormwater pollutant loading changes from the reporting year. DEP Note: Results must be specific to the permittee's SWMP. N/A B. Attach a monitoring data summary as required by the permit. An analysis of the data discussing changes in water quality and/or stormwater pollutant loading from previous reporting years. DEP Note: Analysis must be specific to the permittee's SWMP. C. See Attachment #1

SECT	TION IV. FISCAL ANALYSIS
A.	Total expenditures for the NPDES stormwater management program for the current reporting year: \$190,000
В.	Total budget for the NPDES stormwater management program for the subsequent reporting year: \$334,000
C.	Did subsequent program resources decrease from the current reporting period? Y / N X If program resources decreased, provide a discussion of the impacts on the implementation of the SWMP.

SECTION V. MATERIALS TO BE SUBMITTED WITH THIS ANNUAL REPORT FORM Only the following materials are to be submitted to the Department along with this fully completed and signed Annual Report Form (check the appropriate box to indicate whether the item is attached or is not applicable): **Attachment** Attached **Required Attachments Permit Citation** N/A Number/Title Any additional information required to be submitted in this current \boxtimes annual reporting year in accordance with Part III.A of your permit Part III.A that is not otherwise included in Section VII below. If program resources have decreased from the previous year, a \boxtimes Part II.F discussion of the impacts on the implementation of the SWMP. An explanation of why the minimum inspection frequency in \boxtimes Part II.A.1 Table II.A.1.a. was not met, if applicable. A list of the flood control projects that did not include stormwater \boxtimes treatment and an explanation for each of why it did not (if Part III.A.4 applicable). A monitoring data summary as directed in Section III.C above \boxtimes Part VI.B.2. 1 and in accordance with Rule 62-624.600(2)(c), F.A.C. YEAR 1 ONLY: An inventory of all known major outfalls and a \boxtimes map depicting the location of the major outfalls (hard copy or CD-Part III.A.1 ROM) in accordance with Rule 62-624.600(2)(a), F.A.C. YEAR 2: A summary review of codes and regulations to reduce \boxtimes Part III.A.2 the stormwater impact from development. Year 3 ONLY: The estimates of pollutant loadings and event mean concentrations for each major outfall or each major \boxtimes Part V.A watershed in accordance with Rule 62-624.600(2)(b), F.A.C. \boxtimes YEAR 3: Summary of TMDL Monitoring Results (if applicable). Part VIII.B.2 \boxtimes YEAR 3: Bacteria Pollution Control Plan (if applicable). Part VIII.B.3 YEAR 4: A follow-up report on plan implementation of changes to \boxtimes codes and regulations to reduce the stormwater impact from Part III.A.2 development. YEAR 4: A report on any amendments to the applicable legal \boxtimes Part III.A.7.a authority (if applicable). YEAR 4: Permit re-application information in accordance with Rule 62-624.420(2), F.A.C. Part V.B.3 The monitoring plan (with revisions, if applicable). \boxtimes Cover Letter If the total annual pollutant loadings have not decreased Part V.A.3 over the past two permit cycles, revisions to the SWMP, as appropriate. \boxtimes YEAR 4: TMDL Supplemental SWMP (if applicable). Part VIII.B.3 DO NOT SUBMIT ANY OTHER MATERIALS (such as records and logs of activities, monitoring raw data, public outreach materials, etc.) SECTION VI. **CERTIFICATION STATEMENT AND SIGNATURE** The Responsible Authority listed in Section I.F above must sign the following certification statement, as per Rule 62-620.305, F.A.C: I certify under penalty of law that this document and all attachments were prepared under my direction or supervision in accordance with a system designed to assure that qualified personnel properly gathered and evaluated the information submitted. Based upon

SECTION VI. CERTIFICATION STATEMENT AND SIGNATURE The Responsible Authority listed in Section I.F above must sign the following certification statement, as per Rule 62-620.305, F.A.C: I certify under penalty of law that this document and all attachments were prepared under my direction or supervision in accordance with a system designed to assure that qualified personnel properly gathered and evaluated the information submitted. Based upon my inquiry of the person or persons who manage the system, or those persons directly responsible for gathering the information, the information submitted is, to the best of my knowledge and belief, true, accurate and complete. I am aware that there are significant penalties for submitting false information, including the possibility of fine and imprisonment for knowing violations. Name of Responsible Authority (type or print): Chesley E. Adams jr. Title: Manager/Secretary Signature: Date: / /

SECTION VII.	STORMWATER MANAGEMENT PROGRAM (SWMP) SUMM	ARY TA	BLE							
A.	В.				C.		D.	E.	F.	
Permit Citation/ SWMP Element	Pormit Rodiliromont/Ciliantitianio SWIND Activity					of es ed	Documentation / Record	Entity Performing the Activity	Comments	
Part III.A.1	Structural Controls and Stormwater Collection Systems Operation									
	Report the current known inventory.									
	Report the number of inspection and maintenance activities conducted for each applicable type of structure included in Table II.A.1.a, and the percentage of the total inventory of each type of structure inspected and maintained.									
	Note: Delete structures that are not in your MS4's inventory. To consistent with the unit of measurement in the documentation.							nch structural cont	rol to be	
	Type of Structure	Number of Structures	Number of Inspections	Percent Inspected	Number of Maintenance Activities	Percent Maintained				
	Wet retention systems	18	18	100	18	100	Lake Reports	SOLitude		
	Major outfalls	2	2	100	0		Cycle 4, Year 5	Johnson	Inspected YR 5	
	Weirs or other control structures	4	4	100	0	0	Weir Inspection	Engineering	'	
	pipes / culverts (feet)	5924	1	100	1	100	Managanant	District	Inspected YR 5	
	Inlets / catch basins / grates	135	1	100	1	100	Management Report	Management	Inspected YR 5	
	Ditches / conveyance swales (miles)	2.2	1	100	1	100	Report	Management	Inspected YR 5	
	If the minimum inspection frequencies set forth in Table II.A.1.a. were not met, provide as an attachment an explanation of why they were not and a description of the actions that will be taken to ensure that they will be met.									

SECTION VII.	STORMWATER MANAGEMENT PROGRAM (SWMP) SUMMARY TABLE									
A.	В.	C.	D.	E.	F.					
Permit Citation/ SWMP Element	Permit Requirement/Quantifiable SWMP Activity	Number of Activities Performed	Documentation / Record	Entity Performing the Activity	Comments					
	Provide an evaluation of the Stormwater Management Program according to Part V	.B.3 of the permit.		_						
Part III.A.1	Strengths: Active storm water maintenance program in place									
Summary	Limitations: None									
	SWMP revisions implemented to address limitations: N/A									
Part III.A.2	Areas of New Development and Significant Redevelopment									
Part III.A.3	Roadways									
	Report on the litter control program, including the frequency of litter collection, an escovered by the activities, and an estimate of the quantity of litter collected.	timate of the total r	number of road miles	s cleaned or amo	unt of area					
	Note: If the permittee does not contract activities, delete CONTRACTOR activities.									
	PERMITTEE Litter Control: Frequency of litter collection	0			Landscape					
	PERMITTEE Litter Control: Estimated amount of area maintained (If)	0			Contractor					
	PERMITTEE Litter Control: Estimated amount of litter collected (cy)	0			Blower					
	CONTRACTOR Litter Control: Frequency of litter collection	Weekly	Contracted							
	CONTRACTOR Litter Control: Estimated amount of area maintained (If)	31,620	District Map	Greenscapes						
	CONTRACTOR Litter Control: Estimated amount of litter collected (cy)	7.7	Contractor Log		52 x 30-gal bags					
	OPTIONAL: If an Adopt-A-Road or similar program is implemented, report the total number of road miles cleaned and an estimate of the quantity of litter collected. If you do not participate in an Adopt-A-Road program, report "0".									
	Trash Pick-up Events: Total miles cleaned	0			Landscape					
	Trash Pick-up Events: Estimated amount of litter collected (cy)	0			contractors in					
	Adopt-A-Road: Total miles cleaned	0			neighborhoods					
	Adopt-A-Road: Estimated amount of litter collected (cy)	0			pick-up litter					
	Report on the street sweeping program, including the frequency of the sweeping, to total nitrogen and total phosphorus loadings that were removed by the collection of explanation of why not in column F.									
	Frequency of street sweeping	Bi-weekly	Sweeping log	Payraida CDD						
	Total miles swept	26	Road map	Bayside CDD District Mgmt						
	Estimated quantity of sweeping material collected (cy)	6.5	Sweeping log	District ivigitit						
	Total phosphorous loadings removed (pounds)	5			FSA Calculator					
	Total nitrogen loadings removed (pounds)	9	<u> </u>	<u> </u>						
	Report the equipment yards and maintenances shops that support road maintenance	e activities, and the	e number of inspecti	ons conducted fo	r each facility.					
	Name of Facility	Number of Inspections								
	None on site	n/a								

SECTION VII.	STORMWATER MANAGEMENT PROGRAM (SWMP) SUMMARY TABLE				
Α.	B.	C.	D.	E.	F.
Permit Citation/ SWMP Element	Permit Requirement/Quantifiable SWMP Activity	Number of Activities Performed	Documentation / Record	Entity Performing the Activity	Comments
	Provide an evaluation of the Stormwater Management Program according to Part V	I.B.3 of the permit.		•	
Part III.A.3	Strengths: Active street sweeping program in-place				
Summary	Limitations: None				
	SWMP revisions implemented to address limitations: N/A				
Part III.A.4	Flood Control Projects				
	Report the total number of flood control projects that were constructed by the permit NOT include stormwater treatment. The permittee shall provide a list of the projects of why it was not.	where stormwater	treatment was not ir	ncluded with an ex	planation for each
	Report on any stormwater retrofit planning activities and the associated implementa existing drainage systems that do not have treatment BMPs.	tion of retrofitting p	rojects to reduce sto	rmwater pollutant	loads from
	Flood control projects completed during the reporting period	0			No projects or
	Flood control projects completed that did <u>not</u> include stormwater treatment	0			stormwater
	Stormwater retrofit projects planned/under construction Stormwater retrofit projects completed	0			system
	If there were projects that did not include stormwater treatment, provide as an	0			modifications within District
	attachment a list of the projects and an explanation for each of why it did not.				WITHIN DISTRICT
	Provide an evaluation of the Stormwater Management Program according to Part V	I.B.3 of the permit.			
Part III.A.4	Strengths: Entire stormwater system constructed to SFWMD ERP criteria wit	h finished floors a	bove 100-vear. 3-d	av storm event	
Summary	Limitations: None		<u>, , , , , , , , , , , , , , , , , , , </u>	•	
	SWMP revisions implemented to address limitations: N/A				
Part III.A.5	Municipal Waste Treatment, Storage, and Disposal Facilities Not Covered by a	an NPDES Stormw	ater Permit		
	Report the facilities and the number of the inspections conducted for each facility.				
	Name of Facility	Number of			
	-	Inspections			
	None on site Provide an evaluation of the Stormwater Management Program according to Part V	n/a			
Part III.A.5		i.b.5 of the permit.			
Summary	Strengths: None Limitations: None				
	SWMP revisions implemented to address limitations: N/A				
Part III.A.6	Pesticides, Herbicides, and Fertilizer Application				
	Report the number of permittee personnel applicators and contracted commercial a	pplicators of pestici	des and herbicides	who are FDACS of	ertified / licensed.
	Report the number of permittee personnel who have been trained through the Gree				
	applicators of fertilizer who are FDACS certified / licensed.	II IIIdusti y Divir Fit	gram and the numb		ommercial

SECTION VII.	STORMWATER MANAGEMENT PROGRAM (SWMP) SUMMARY TABLE				
A.	B.	C.	D.	E.	F.
Permit Citation/ SWMP Element	Permit Requirement/Quantifiable SWMP Activity	Number of Activities Performed	Documentation / Record	Entity Performing the Activity	Comments
	PERSONNEL: FDACS public applicators of pesticides/herbicides	0			Contracted
	CONTRACTORS: FDACS certified / licensed applicators of fertilizer	2	Copies of		
	CONTRACTORS: FDACS commercial applicators of pesticides/ herbicides	2	licenses and	River Ridge	
	PERSONNEL: Green Industry BMP Program training completed CONTRACTORS: Green Industry BMP Program training completed 2 2	2	certifications	CDD/Master HOA	
				contracted	
	Year 2 ONLY: Attach copy of adopted Florida-friendly ordinance	N	Not applicable to CDI	I Ds, WCDs, and D	D
	Report on the public education and outreach activities that are performed or sponso citizens to reduce their use of pesticides, herbicides and fertilizers including the type distributed, and the number of Web site visits (if applicable).				
	Brochures/Flyers/Fact sheets distributed	33,383	S:\NPDES\Annu		
	Public displays (e.g., kiosks, storyboards, posters, etc.)	13,644,224	al Reports\Cycle 4, Year 5, 2021- 2022\Public	DNR, Kurt Harclerode	Fertilize Smart Campaign (Billboards,TV
	Radio or television Public Service Announcements (PSAs) WETPLAN Special events: Number conducted	15,082,937	Education\2021 Fertilize Smart Campaign	KHarclerode @leegov.com	spots, direct mail)
		475,870	Maria Romero mromero@leego v.com 7/13/22mromero @leegov.com 7/13/22	DNR, Romero	Pond Workshop, Webinars, Youtube and Facebook hits
	Number of visitors to stormwater-related pages	5,393	Jeff Bistrow JBristow@leego v.com 7/1/22; Kurt Harclerode KHarclerode@le egov.com 8/5/22	IT, DNR	Fertilizesmart.co m Lee County Home and Yard Care
	FYN: Brochure/Flyers/Fact sheets distributed	386			Consultations
	FYN: Newspapers & newsletters: Number of articles/notices published	336,600	S:\Natural		Newspaper
	FYN: Newsletters: Number of newsletters distributed	37,820	Resources\NPD		
	FYN: Seminars/Workshops: Number conducted FYN: Seminars/Workshops: Number of participants	16 413	ES\Annual	FYN,	
	FYN: Special events: Number conducted	62	Reports\Cycle 4,	Stephen	
	FYN: Special events: Number of participants	3,253	Year 5, 2021- 2022Lee County Extension Services.docx	Brown	

SECTION VII.	STORMWATER MANAGEMENT PROGRAM (SWMP) SUMMARY TABLE								
A.	B.	C.	D.	E.	F.				
Permit Citation/ SWMP Element	Permit Requirement/Quantifiable SWMP Activity	Number of Activities Performed	Documentation / Record	Entity Performing the Activity	Comments				
	Provide an evaluation of the Stormwater Management Program according to Part V	I.B.3 of the permit.							
Part III.A.6	Strengths: Contractors operating within District Boundaries need Lee Co	unty licensing/cer	tifications						
Summary	Limitations: None								
	SWMP revisions implemented to address limitations: N/A								
Part III.A.7.a	Illicit Discharges and Improper Disposal — Inspections, Ordinances, and Enfo	orcement Measure	s						
	Report amendments in Year 4.								
	Year 4 ONLY: Attach a report on amendments to applicable legal authority								
Part III.A.7.c	Illicit Discharges and Improper Disposal — Investigation of Suspected Illicit D	ischarges and/or	Improper Disposal						
	Report on the proactive inspection program, including the number of inspections co number and type of enforcement actions taken.	nducted by the perr	nittee, the number o	of illicit activities fo	und, and the				
	Proactive inspections for suspected illicit discharges	24	SOLitude						
	Inspections performed by Lee County SQG Program	0			ILA with Lee				
	Illicit discharges found during a proactive inspection	0			County				
	NOV/WL/citation/fines issued for illicit discharges found during proactive inspection	0			Enforcement				
	Report on the reactive investigation program as it relates to responding to reports of suspected illicit discharges, including the number of reports received, the number of investigations conducted, the number of illicit activities found, and the number and type of enforcement actions taken.								
	Reports of suspected illicit discharges received	0	Lake inspection report						
	Reactive investigations of reports of suspected illicit discharges etc.	0	-		None reported				
	Illicit discharges etc. found during reactive investigation	0			None reported				
	NOV/WL/citation/fines issued for illicit discharges etc. found during reactive investigation	0							
	Report the type of training activities, and the number of permittee personnel and contractors trained (both in-house and outside training) within the reporting year.								
	Personnel trained	0			No on site District personnel				
	Contractors trained	2			SOLitude				
Part III.A.7.d	Illicit Discharges and Improper Disposal — Spill Prevention and Response								
	Report on the spill prevention and response activities, including the number of spills	addressed.							
	Hazardous and non-hazardous material spills responded to	0							
	Report the type of training activities, and the number of permittee personnel and co year.	ntractors trained (bo	oth in-house and ou	tside training) with	in the reporting				

A.	B.	C.	D.	E.	F.
Permit Citation/ SWMP Element	Permit Requirement/Quantifiable SWMP Activity	Number of Activities Performed	Documentation / Record	Entity Performing the Activity	Comments
	Personnel trained				No on-site
		0			District
					personnel
	Contractors trained				Estero Fire
					District
					On-site Golf
		0			Course
					Maintenance
					first responders
					with containmer
					kit
Part III.A.7.e	Illicit Discharges and Improper Disposal — Public Reporting				
	Report on the public education and outreach activities that are performed or sponso public reporting of suspected illicit discharges and improper disposal of materials, in of materials distributed, and the number of Web site visits (if applicable).				
	Publicize the Lee County Complaint Hotline		5	District	
		1	District Website	Manager	
	Brochures/Flyers/Fact sheets distributed	0	District Website		
	, ·	•	District Website		
	Brochures/Flyers/Fact sheets distributed Neighborhood presentations: Number conducted Neighborhood presentations: Number of participants	0 0	District Website		
	Brochures/Flyers/Fact sheets distributed Neighborhood presentations: Number conducted Neighborhood presentations: Number of participants Newspapers & newsletters: Number of articles/notices published	0 0 0 0	District Website		
	Brochures/Flyers/Fact sheets distributed Neighborhood presentations: Number conducted Neighborhood presentations: Number of participants Newspapers & newsletters: Number of articles/notices published Newsletters: Number of newsletters distributed	0 0 0 0 0	District Website		II A with I oo
	Brochures/Flyers/Fact sheets distributed Neighborhood presentations: Number conducted Neighborhood presentations: Number of participants Newspapers & newsletters: Number of articles/notices published Newsletters: Number of newsletters distributed Public displays (e.g., kiosks, storyboards, posters, etc.)	0 0 0 0 0	District Website		ILA with Lee
	Brochures/Flyers/Fact sheets distributed Neighborhood presentations: Number conducted Neighborhood presentations: Number of participants Newspapers & newsletters: Number of articles/notices published Newsletters: Number of newsletters distributed Public displays (e.g., kiosks, storyboards, posters, etc.) Radio or television Public Service Announcements (PSAs)	0 0 0 0 0 0	District Website		County for
	Brochures/Flyers/Fact sheets distributed Neighborhood presentations: Number conducted Neighborhood presentations: Number of participants Newspapers & newsletters: Number of articles/notices published Newsletters: Number of newsletters distributed Public displays (e.g., kiosks, storyboards, posters, etc.) Radio or television Public Service Announcements (PSAs) School presentations: Number conducted	0 0 0 0 0 0 0	District Website		County for Public Education
	Brochures/Flyers/Fact sheets distributed Neighborhood presentations: Number conducted Neighborhood presentations: Number of participants Newspapers & newsletters: Number of articles/notices published Newsletters: Number of newsletters distributed Public displays (e.g., kiosks, storyboards, posters, etc.) Radio or television Public Service Announcements (PSAs) School presentations: Number conducted School presentations: Number of participants	0 0 0 0 0 0 0 0	District Website		
	Brochures/Flyers/Fact sheets distributed Neighborhood presentations: Number conducted Neighborhood presentations: Number of participants Newspapers & newsletters: Number of articles/notices published Newsletters: Number of newsletters distributed Public displays (e.g., kiosks, storyboards, posters, etc.) Radio or television Public Service Announcements (PSAs) School presentations: Number conducted School presentations: Number of participants Seminars/Workshops: Number conducted	0 0 0 0 0 0 0 0 0	District Website		County for Public Education
	Brochures/Flyers/Fact sheets distributed Neighborhood presentations: Number conducted Neighborhood presentations: Number of participants Newspapers & newsletters: Number of articles/notices published Newsletters: Number of newsletters distributed Public displays (e.g., kiosks, storyboards, posters, etc.) Radio or television Public Service Announcements (PSAs) School presentations: Number conducted School presentations: Number of participants Seminars/Workshops: Number of participants	0 0 0 0 0 0 0 0 0 0	District Website		County for Public Education
	Brochures/Flyers/Fact sheets distributed Neighborhood presentations: Number conducted Neighborhood presentations: Number of participants Newspapers & newsletters: Number of articles/notices published Newsletters: Number of newsletters distributed Public displays (e.g., kiosks, storyboards, posters, etc.) Radio or television Public Service Announcements (PSAs) School presentations: Number conducted School presentations: Number of participants Seminars/Workshops: Number of participants Seminars/Workshops: Number of participants Special events: Number conducted	0 0 0 0 0 0 0 0 0 0 0	District Website		County for Public Education
	Brochures/Flyers/Fact sheets distributed Neighborhood presentations: Number conducted Neighborhood presentations: Number of participants Newspapers & newsletters: Number of articles/notices published Newsletters: Number of newsletters distributed Public displays (e.g., kiosks, storyboards, posters, etc.) Radio or television Public Service Announcements (PSAs) School presentations: Number conducted School presentations: Number of participants Seminars/Workshops: Number conducted Seminars/Workshops: Number of participants Special events: Number conducted	0 0 0 0 0 0 0 0 0 0 0 0	District Website		County for Public Education and Outreach
	Brochures/Flyers/Fact sheets distributed Neighborhood presentations: Number conducted Neighborhood presentations: Number of participants Newspapers & newsletters: Number of articles/notices published Newsletters: Number of newsletters distributed Public displays (e.g., kiosks, storyboards, posters, etc.) Radio or television Public Service Announcements (PSAs) School presentations: Number conducted School presentations: Number of participants Seminars/Workshops: Number conducted Seminars/Workshops: Number of participants Special events: Number of participants Number of visitors to stormwater-related pages	0 0 0 0 0 0 0 0 0 0 0 0			County for Public Education
Part III.A.7.f	Brochures/Flyers/Fact sheets distributed Neighborhood presentations: Number conducted Neighborhood presentations: Number of participants Newspapers & newsletters: Number of articles/notices published Newsletters: Number of newsletters distributed Public displays (e.g., kiosks, storyboards, posters, etc.) Radio or television Public Service Announcements (PSAs) School presentations: Number conducted School presentations: Number of participants Seminars/Workshops: Number of participants Seminars/Workshops: Number of participants Special events: Number conducted Special events: Number of participants Number of visitors to stormwater-related pages Illicit Discharges and Improper Disposal — Oils, Toxics, and Household Hazar	0 0 0 0 0 0 0 0 0 0 0 0 0 0	rol	Manager	County for Public Education and Outreach
Part III.A.7.f	Brochures/Flyers/Fact sheets distributed Neighborhood presentations: Number conducted Neighborhood presentations: Number of participants Newspapers & newsletters: Number of articles/notices published Newsletters: Number of newsletters distributed Public displays (e.g., kiosks, storyboards, posters, etc.) Radio or television Public Service Announcements (PSAs) School presentations: Number conducted School presentations: Number of participants Seminars/Workshops: Number conducted Seminars/Workshops: Number of participants Special events: Number of participants Number of visitors to stormwater-related pages	0 0 0 0 0 0 0 0 0 0 0 0 0 0 0 0 0 0 0	rol e within the permitter of activities conduct	Manager e's jurisdiction to ted, the type and	County for Public Education and Outreach Not tracked

SECTION VII.	STORMWATER MANAGEMENT PROGRAM (SWMP) SUMMARY TABLE				
A.	B.	C.	D.	E.	F.
Permit Citation/ SWMP Element	Permit Requirement/Quantifiable SWMP Activity	Number of Activities Performed	Documentation / Record	Entity Performing the Activity	Comments
	Brochures/Flyers/Fact sheets distributed	0			
	Neighborhood presentations: Number conducted	0			
	Neighborhood presentations: Number of participants	0			
	Newspapers & newsletters: Number of articles/notices published	0			
	Newsletters: Number of newsletters distributed	0			
	Public displays (e.g., kiosks, storyboards, posters, etc.)	0			ILA with Lee
	Radio or television Public Service Announcements (PSAs)	0			County for
	School presentations: Number conducted	0			Public Education
	School presentations: Number of participants	0			and Outreach
	Seminars/Workshops: Number conducted	0			
	Seminars/Workshops: Number of participants	0			
	Special events: Number conducted	0			-
	Special events: Number of participants	0			=
	Storm sewer inlets newly marked/replaced	0			
	Number of visitors to stormwater-related pages	0			Not Tracked
	found and the number resolved, and the name of the owner of the sanitary sewer synfiltration incidents into the MS4. Owner of the sanitary sewer system	ystern within the per	militee's jurisuiction.	Treport only the v	550s and innow /
	Activity to reduce/eliminate SSOs and I&I: (Sanitary sewer pipe inspected for infiltration (linear feet))				
	Activity to reduce/eliminate SSOs and I&I: (Sanitary sewer pipe sealed, lined, and / or replaced (linear feet))				Owned and operated by Lee
	Activity to reduce/eliminate SSOs and I&I: (Sanitary sewer line breaks repaired)				County Utilities
	Activity to reduce/eliminate SSOs and I&I: (Septic systems removed)	0			
	SSO incidents discovered	0	CDD	CDD	
	SSO incidents resolved	0	Management log	Management	
	Inflow / infiltration incidents discovered	0			
	Inflow / infiltration incidents resolved	0			
	For activities required by Part III.A.7: Provide an evaluation of the Stormwater Mana	agement Program a	ccording to Part VI.E	3.3 of the permit.	
Part III.A.7 Summary	Strengths: Gated entrances reduce risk Limitations: None				
	SWMP Revisions implemented to address limitations: N/A				
Part III.A.8.a	Industrial and High-Risk Runoff — Identification of Priorities and Procedures	-		_	
	Report on the high risk facilities inventory, including the type and total number of high	gh risk facilities and	the number of facilit	ies newly added	each year.

SECTION VII.	STORMWATER MANAGEMENT PROGRAM (SWMP) SUMMARY TABLE									
A.	B.		C.		D.	E.	F.			
Permit Citation/ SWMP Element	Pormit Requirement/Ciliantitianie SWMP Activity		ies	Documentation / Record	Entity Performing the Activity	Comments				
	Report on the high risk facilities inspection program, including the number of inspections conducted and the number and type of enforcement									
	Type of Facility	0	Number of Inspections	Enforcement Actions						
	Operating municipal landfills	0								
	Hazardous waste treatment, storage, disposal and recovery (HWTSDR) facilities	0					None in District			
	EPCRA Title III, Section 313 facilities (TRI)	0								
	Facilities determined as high risk by the permittee	0								
Part III.A.8.b	Industrial and High-Risk Runoff — Monitoring for High Risk Industries									
	Report the number of high risk facilities sampled.									
	High risk facilities sam	pled	0				None in district			
	For activities required by Part III.A.8: Provide an evaluation of the Stormwater Management Program according to Part VI.B.3 of the permit.									
Part III.A.8 Summary	Strengths: None Limitations: None SWMP revisions implemented to address limitations: N/A									
Part III.A.9.a	Construction Site Runoff — Site Planning and Non-Structural and Struct Not applicable to CDDs, WCDs, and DD	ural Be	est Manag	ement l	Practices					
Part III.A.9.b	Construction Site Runoff — Inspection and Enforcement									
	Report on the inspection program for privately-operated and permittee-operat reporting year, the number of inspections of active construction sites, the percent actions / referrals taken.									
	PERMITTEE SITES: Active construction	sites	0							
	PERMITTEE SITES: Pre-, During, and Post inspections of a construction sites for E&S and waste control B		0				District			
	PERMITTEE SITES: Percentage of active construction sites inspe		0				Substantially			
	PRIVATE SITES: Active construction	<u> </u>	0				built-out, No			
	PRIVATE SITES: Pre-, During, and Post inspections of active constructions sites for E&S and waste control B	MPs	0				District project sites			
	PRIVATE SITES: Percentage of active construction sites inspe	cted	0							
	Enforcement Ad	ction	0							

SECTION VII.	STORMWATER MANAGEMENT PROGRAM (SWMP) SUMMARY	TABLE							
A.	В.		C.	D.	E.	F.			
Permit Citation/ SWMP Element	Permit Requirement/Quantifiable SWMP Activity	/	Number of Activities Performed	Documentation / Record	Entity Performing the Activity	Comments			
Part III.A.9.c	Construction Site Runoff — Site Operator Training								
	Report the type of training activities, the number of inspectors, site	plan reviewers a	nd site operators tr	ained (both in-house	e and outside train	ing).			
		DEP Certification	Annual Training						
	Permittee construction site inspectors	1				2 previously certified			
	Permittee construction site plan reviewers	0				No District			
	Permittee construction site operators	0				project sites			
	For activities required by Part III.A.9: Provide an evaluation of the Stormwater Management Program according to Part VI.B.3 of the permit.								
Part III.A.9	Strengths: Construction 100% complete								
Summary	Limitations: None								
	SWMP revisions implemented to address limitations: N/A								

SEC	SECTION VIII. CHANGES TO THE STORMWATER MANAGEMENT PROGRAM (SWMP) ACTIVITIES (Not Applicable In Year 4)									
Α.	Permit Citation/ SWMP Element	Proposed Changes to the Stormwater Management Program Activities Established as Specific Requirements Under Part III.A of the Permit (Including the Rationale for the Change) — REQUIRES DEP APPROVAL PRIOR TO CHANGE IF PROPOSING TO REPLACE OR DELETE AN ACTIVITY.								
В	Permit Citation/ SWMP Element	Changes to the Stormwater Management Program Activities NOT Established as Specific Requirements Under Part III.A of the Permit (Including the Rationale for the Change)								
В.										

SEC	TION IX.	TMDL Status Rep	ort								
	YEAR 1 Provide a table summarizing the status of the TMDL process. Include a list of prioritized TMDLs and their monitoring and implementation schedule; and include the Identification number of the outfall prioritized for TMDL monitoring.										
A.	WBID Number	Segment/ Waterbody/ Basin	Pollutant of Concern	TMDL DEP / EPA	Percent Reduction (WLA)	Priority Rank	Priority Outfall	Monitoring Summary / BPCP Due Date	Supplemental SWMP Due Date		
	No TMDL Waterbody					1		(Year 4 AR)	(Year 4 AR; N/A) if BPCP)		
	YEAR 3 and annually thereafter, provide a summary of the estimated load reductions that have occurred for the pollutant(s) of concern being discharged from the MS4 to the TMDL water body during the reporting period and cumulatively since the date the Supplemental SWMP was implemented. Year 3: Submit a Monitoring data summary or BPCP (if applicable). Year 4: Submit a Supplemental SWMP (if applicable).										
	Todi 4. Odbii	it a oupplemental	Ovvivii (ii applicabl								
В.	WBID Number	Pollutant of Concern	Monitoring Summary / BPCP Submitted	Supplemental SWMP Submitted	Projected load reductions OR Actual load reductions to date						
	No TMDL Waterbody		(Year 4 AR)	(Year 4 AR; N/A if BPCP)							
C.	The receiving assist in the id	water for River Ridentification of local	dge Community De	velopment District stor	mwater system is t Ls was conducted	of the permit (e.g. statu ne Estero River. A revi and the Estero River is	iew of the web link	s contained in the NF			

Provide a brief statement as to the status of monitoring plan implementation:

Water quality monitoring for River Ridge CDD uses data from the Lee County Water Monitoring Program at station 47A-4GR. This station is located on the Estero River in Lee County, Florida. Monitoring at this station occurs monthly and is analyzed for Chlorophyll-a, Biochemical Oxygen Demand, Cadmium, Chloride, Color, Specific Conductance, Copper, Dissolved Oxygen, Fecal Coliform, Enterococci, Ammonia, Nitrite, Nitrate+Nitrite, Ortho-Phosphorus, Lead, pH, Silica, Temperature, Total Kjeldahl Nitrogen, Total Nitrogen, Total Phosphorus, Total Suspended Solids, Turbidity, and Zinc.

Reporting year summary:

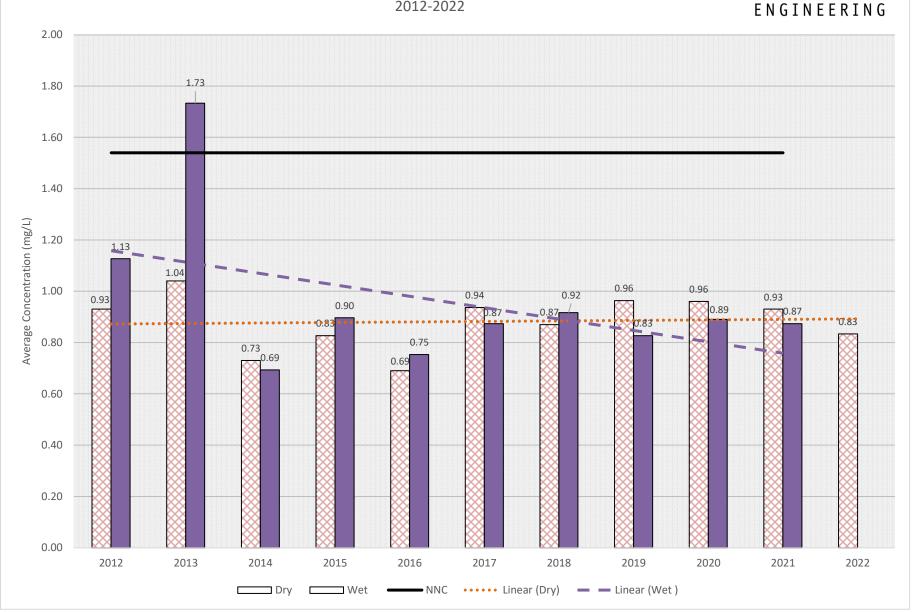
River Ridge CDD uses data from Lee County monitoring station 47A-4GR to determine water quality. 47A-4GR is located nearby the community on the Estero River. Total nitrogen (TN), total phosphorus (TP), chlorophyll-a (Chl-a), and biochemical oxygen demand (BOD) data have been analyzed to summarize water quality. The wet and dry season concentrations were reviewed for the reporting period and include July, August, and September of 2021, and January, February, and March of 2022. The average TN, TP, and Chl-a concentrations observed in the wet season of 2021 were slightly lower than the average concentrations from the previous wet season: TN (down from 0.89 mg/L to 0.87 mg/L), TP (down from 0.05 mg/L to 0.03 mg/L), Chl-a (down from 5.2mg/m³ to 2.2 mg/m³). The average BOD concentration observed in the wet season of 2021 was slightly higher than the average concentration from the previous wet season: (up from 0.7 mg/L to 0.8 mg/L). TN and TP were both well below their respective Numeric Nutrient Criteria (NNC) threshold values of 1.54 mg/L and 0.12 mg/L respectively. Chl-a was also well below the threshold of 20 mg/m³. Although there is no specific threshold for the BOD parameter, these amounts are comparable to historic values. Dry season concentrations for TN, TP, Chl-a, and BOD were lower than the average concentrations from the previous year: TN (down from 0.93 mg/L to 0.83 mg/L) TP (down from 0.05 mg/L to 0.04 mg/L), Chl-a (down from 9.3 mg/m³ to 2.7 mg/m³), and BOD (down from 1.6 mg/L to 1.4 mg/L).

Long-term summary:

Water quality for River Ridge was analyzed using samples collected from nearby Lee County monitoring station 47A-4GR on the Estero River over a 10-year period from the wet season of 2012 through the dry season of 2022. Wet season trends for TN and BOD concentrations show a decrease over the 10-year period, while the trends for Chl-a and BOD are relatively stable. Dry season concentrations of TN and TP are relatively stable over the 10-year period. Dry season concentrations for Chl-a shows an increasing trend, while concentrations of BOD shows a decreasing trend.

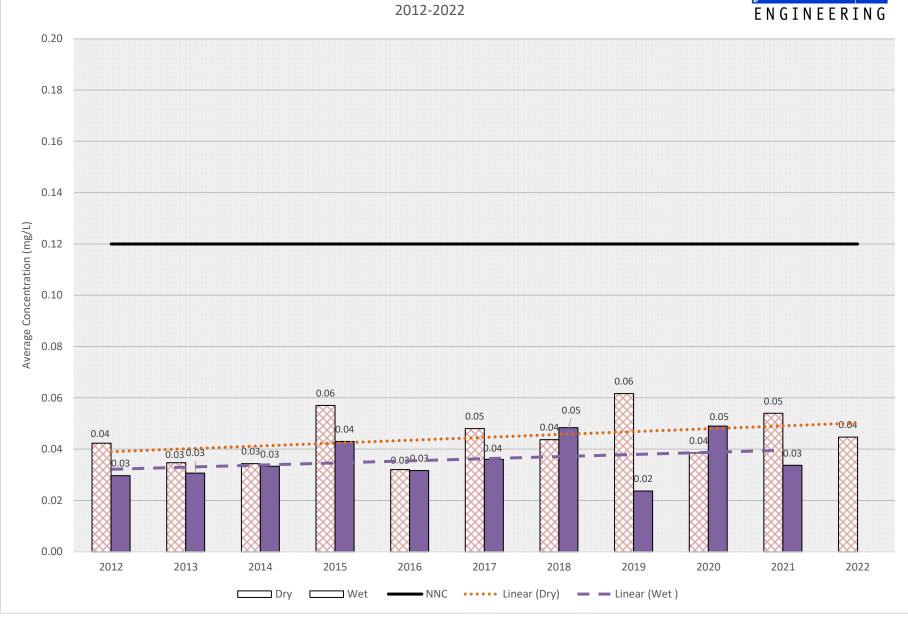
River Ridge (Estero River 47A-4GR) Total Nitrogen (TN) 2012-2022





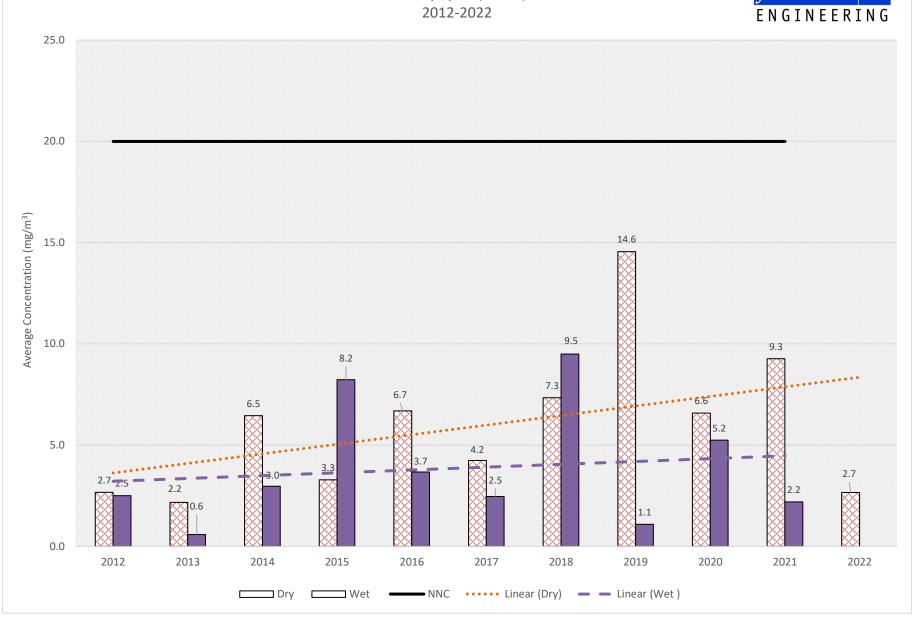
River Ridge (Estero River 47A-4GR) Total Phosphorous (TP) 2012-2022





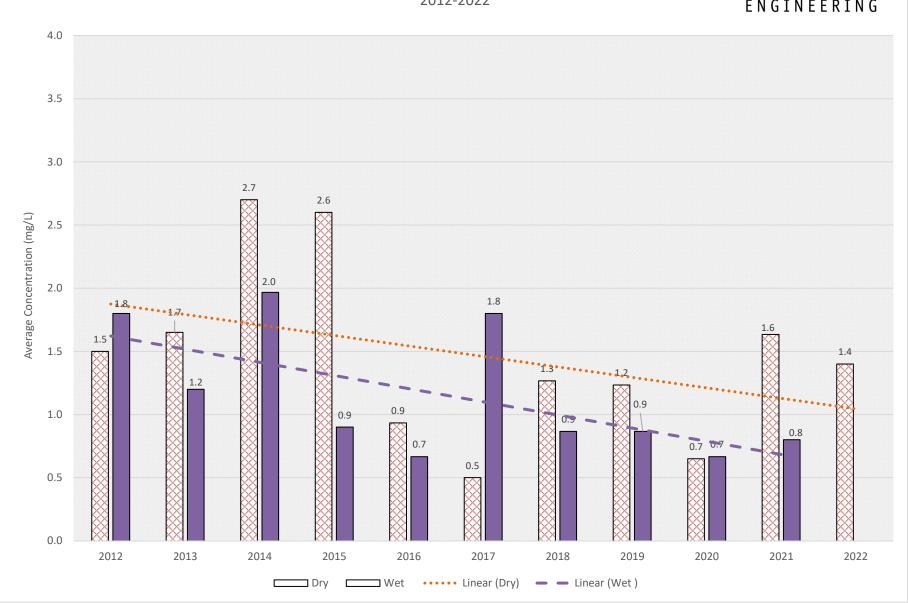












UNAUDITED FINANCIAL STATEMENTS

RIVER RIDGE COMMUNITY DEVELOPMENT DISTRICT FINANCIAL STATEMENTS UNAUDITED SEPTEMBER 30, 2022

RIVER RIDGE COMMUNITY DEVELOPMENT DISTRICT BALANCE SHEET GOVERNMENTAL FUNDS SEPTEMBER 30, 2022

	General Fund		Special Revenue Fund		Series 2022A Note		Series 2022B Note		Total Governmental Funds	
ASSETS										
Cash										
SunTrust										
Operating	\$	150,115	\$	-	\$	-	\$	-	\$	150,115
Loan account 2019		-		75,316		-		-		75,316
SRF - Pelican Sound		-		306,419		-		-		306,419
Series 2022A note		-		-	252,321		-			252,321
Series 2022B note		-		-		-	574,	315		574,315
Florida Community Bank										
Note reserve 2016		-		10,001		_		-		10,001
Note reserve 2019		-		10,001		_		_		10,001
Prepaid expense		7,480		, -						7,480
Total assets	\$	157,595	\$	401,737	\$252	,321	\$574,	315	\$	1,385,968
LIABILITIES										
Liabilities										
Accounts payable	\$	16,537	\$	7,277	\$		\$		\$	23,814
Total liabilities	Ψ		Ψ_		Ψ	<u> </u>	Ψ		Ψ_	
rotar nabilities		16,537		7,277						23,814
FUND BALANCE										
Assigned										
Working capital		53,775		271,120		-		-		324,895
Restricted for										
Debt service		_		-	252	,321	574,	315		826,636
Unassigned		87,283		123,340		_	,	_		210,623
Total fund balance		141,058		394,460	252	,321	574,	315		1,362,154
Total liabilities and fund balance	\$	157,595	\$	401,737	\$252	2,321_	\$574,	315	\$	1,385,968

RIVER RIDGE COMMUNITY DEVELOPMENT DISTRICT STATEMENT OF REVENUES, EXPENDITURES, AND CHANGES IN FUND BALANCES - GENERAL FUND FOR THE PERIOD ENDED SEPTEMBER 30, 2022

	Current Month	Year to Date	Budget	% of Budget
REVENUES				
Assessment levy	\$ -	\$ 216,947	\$ 214,350	101%
Interest & miscellaneous	4	102	750	14%
Total revenues	4	217,049	215,100	101%
EXPENDITURES				
Administrative				
Supervisors	-	9,258	10,918	85%
Management/accounting	4,284	51,408	51,408	100%
Audit	-	4,544	7,100	64%
Special assessment preparation	-	6,500	6,500	100%
Legal fees	835	7,884	10,000	79%
Line of credit - costs	-	9,000	-	N/A
Engineering	5,551	13,996	10,000	140%
NPDES reporting filing	13,100	25,370	13,000	195%
Telephone	33	400	400	100%
Postage	258	5,153	1,000	515%
Insurance	-	6,958	7,100	98%
Printing & binding	63	750	750	100%
Legal advertising	-	984	1,000	98%
Office expenses & supplies	-	189	-	N/A
Contingencies	18	1,472	3,880	38%
Subscriptions & memberships	-	175	175	100%
Website maintenance	-	705	705	100%
ADA website compliance	-	409	210	195%
Property taxes	-	10	-	N/A
Total administrative	24,142	145,165	124,146	117%
Field services				
Other contractual - field management				
Q & A	217	2,601	2,601	100%
Contingencies	-	-	1,000	0%
Other contractual	-	37,149	40,000	93%
Street lighting	630	3,715	4,500	83%
Plant replacement	731	731	4,000	18%
Street sweeping	-	-	10,000	0%
Roadway repairs	64	664	2,500	27%
Aquascaping	-	135	20,000	1%
Total field services	1,642	44,995	84,601	53%

RIVER RIDGE COMMUNITY DEVELOPMENT DISTRICT STATEMENT OF REVENUES, EXPENDITURES, AND CHANGES IN FUND BALANCES - GENERAL FUND FOR THE PERIOD ENDED SEPTEMBER 30, 2022

	Current Month	Year to Date	Budget	% of Budget
Other fees and charges				
Property appraiser	-	-	1,725	0%
Tax collector	-	2,278	2,588	88%
Total other fees and charges	-	2,278	4,313	53%
Subtotal expenditures: general	25,784	192,438	213,060	90%
Net change in fund balances Fund balances - beginning	(25,780)	24,611	2,040	
Unassigned	166,838	116,447	75,868	
Fund balances - ending Assigned				
Working capital	53,775	53,775	53,775	
Unassigned	87,283	87,283	24,133	
Fund balances - ending	\$ 141,058	\$ 141,058	\$ 77,908	

RIVER RIDGE

COMMUNITY DEVELOPMENT DISTRICT STATEMENT OF REVENUES, EXPENDITURES, AND CHANGES IN FUND BALANCES: SPECIAL REVENUE FUND - PELICAN SOUND PROGRAM FOR THE PERIOD ENDED SEPTEMBER 30, 2022

Assessment levy: Pelican Sound \$ - \$1,085,569 \$1,083,980 100% Interest & miscellaneous: Pelican Sound 11 102 500 20% Total revenues 11 1,085,671 1,084,480 100% EXPENDITURES Professional services Audit		Current Month	Year to Date	Budget	% of Budget
EXPENDITURES Professional services Audit	Assessment levy: Pelican Sound Interest & miscellaneous: Pelican Sound	11	102	500	20%
Professional services	lotal revenues	11	1,085,671	1,084,480	100%
Audit - 2,556 3,400 75% Legal - 3,000 5,000 60% Engineering 691 26,626 20,000 133% Contingencies 46 625 600 104% Total professional services 737 32,807 29,000 113% Other contractual Field management 417 5,000 5,000 100% Lake/wetland - 91,013 95,000 96% Drainage pipe annual inspection and cleaning - 107,141 45,000 238% Drainage pipe annual inspection and cleaning - 18,675 50,000 37% 2019 Note - capital outlay - 89,739 90,000 100% Capital outlay 70,643 583,853 674,000 87% Roadway RM/traffic calming 1,200 33,508 35,000 96% Aeration repair 7,206 18,834 - N/A Contingencies 782 2,768 25,000 3% Total other contractual 80,248 <					
Legal - 3,000 5,000 60% Engineering 691 26,626 20,000 133% Contingencies 46 625 600 104% Total professional services 737 32,807 29,000 113% Other contractual Field management 417 5,000 5,000 100% Lake/wetland - 91,013 95,000 96% Drainage pipe annual inspection and cleaning - 107,141 45,000 238% Lake bank remediation - 18,675 50,000 37% 2019 Note - capital outlay - 89,739 90,000 100% Capital outlay 70,643 583,853 674,000 87% Roadway RM/traffic calming 1,200 33,508 35,000 96% Aeration repair 7,206 18,834 - N/A Contingencies 782 2,768 25,000 3% Total other contractual 80,248 950,531 <td></td> <td></td> <td>0.550</td> <td>2.400</td> <td>750/</td>			0.550	2.400	750/
Engineering 691 26,626 20,000 133% Contingencies 46 625 600 104% Total professional services 737 32,807 29,000 113% Other contractual Field management 417 5,000 5,000 100% Lake/wetland - 91,013 95,000 96% Drainage pipe annual inspection and cleaning - 107,141 45,000 238% Lake bank remediation - 18,675 50,000 37% 2019 Note - capital outlay - 89,739 90,000 100% Capital outlay 70,643 583,853 674,000 87% Roadway RM/traffic calming 1,200 33,508 35,000 96% Aeration repair 7,206 18,834 - N/A Contingencies 782 2,768 25,000 3% Total other contractual 80,248 950,531 1,019,000 93% Net change in fund balances (-	•	,	
Contingencies 46 625 600 104% Total professional services 737 32,807 29,000 113% Other contractual Field management 417 5,000 5,000 100% Lake/wetland - 91,013 95,000 96% Drainage pipe annual inspection and cleaning - 107,141 45,000 238% Lake bank remediation - 18,675 50,000 37% Lake bank remediation - 18,675 50,000 37% 2019 Note - capital outlay - 89,739 90,000 100% Capital outlay 70,643 583,853 674,000 87% Roadway RM/traffic calming 1,200 33,508 35,000 96% Aeration repair 7,206 18,834 - N/A Contingencies 782 2,768 25,000 3% Total other contractual 80,248 950,531 1,019,000 93% Fund balances - beginning	•	-	,		
Other contractual 417 5,000 5,000 100% Lake/wetland - 91,013 95,000 100% Drainage pipe annual inspection and cleaning - 107,141 45,000 238% Lake bank remediation - 18,675 50,000 37% 2019 Note - capital outlay - 89,739 90,000 100% Capital outlay 70,643 583,853 674,000 87% Roadway RM/traffic calming 1,200 33,508 35,000 96% Aeration repair 7,206 18,834 - N/A Contingencies 782 2,768 25,000 3% Total other contractual 80,248 950,531 1,019,000 93% Net change in fund balances (80,974) 102,333 36,480 Fund balances - beginning 475,434 292,127 299,406 Fund balances - ending 475,434 292,127 299,406 Fund balances - ending 271,120 271,120 271,120					
Other contractual Field management 417 5,000 5,000 100% Lake/wetland - 91,013 95,000 96% Drainage pipe annual inspection and cleaning - 107,141 45,000 238% Lake bank remediation - 18,675 50,000 37% 2019 Note - capital outlay - 89,739 90,000 100% Capital outlay 70,643 583,853 674,000 87% Roadway RM/traffic calming 1,200 33,508 35,000 96% Aeration repair 7,206 18,834 - N/A Contingencies 782 2,768 25,000 3% Total other contractual 80,248 950,531 1,019,000 93% Net change in fund balances (80,974) 102,333 36,480 Fund balances - beginning 475,434 292,127 299,406 Fund balances - ending 475,434 292,127 299,406 Fund balances - ending 271,120 <td< td=""><td></td><td></td><td></td><td></td><td></td></td<>					
Field management 417 5,000 5,000 100% Lake/wetland - 91,013 95,000 96% Drainage pipe annual inspection and cleaning - 107,141 45,000 238% Lake bank remediation - 18,675 50,000 37% 2019 Note - capital outlay - 89,739 90,000 100% Capital outlay 70,643 583,853 674,000 87% Roadway RM/traffic calming 1,200 33,508 35,000 96% Aeration repair 7,206 18,834 - N/A Contingencies 782 2,768 25,000 3% Total other contractual 80,248 950,531 1,019,000 93% Net change in fund balances (80,974) 102,333 36,480 Fund balances - beginning 475,434 292,127 299,406 Fund balances - ending 271,120 271,120 271,120 Assigned 271,120 271,120 271,120 Unassigned	rotal professional services		32,807	29,000	113%
Lake/wetland - 91,013 95,000 96% Drainage pipe annual inspection and cleaning - 107,141 45,000 238% Lake bank remediation - 18,675 50,000 37% 2019 Note - capital outlay - 89,739 90,000 100% Capital outlay 70,643 583,853 674,000 87% Roadway RM/traffic calming 1,200 33,508 35,000 96% Aeration repair 7,206 18,834 - N/A Contingencies 782 2,768 25,000 3% Total other contractual 80,248 950,531 1,019,000 93% Net change in fund balances (80,974) 102,333 36,480 Fund balances - beginning 475,434 292,127 299,406 Fund balances - ending 475,434 292,127 299,406 Fund balances - ending 271,120 271,120 271,120 Unassigned 271,120 271,120 271,120 Unassigned 123,340 123,340 64,766	Other contractual				
Drainage pipe annual inspection and cleaning - 107,141 45,000 238% Lake bank remediation - 18,675 50,000 37% 2019 Note - capital outlay - 89,739 90,000 100% Capital outlay 70,643 583,853 674,000 87% Roadway RM/traffic calming 1,200 33,508 35,000 96% Aeration repair 7,206 18,834 - N/A Contingencies 782 2,768 25,000 3% Total other contractual 80,248 950,531 1,019,000 93% Net change in fund balances (80,974) 102,333 36,480 Fund balances - beginning 475,434 292,127 299,406 Fund balances - ending 475,434 292,127 299,406 Fundsigned 271,120 271,120 271,120 Unassigned 271,120 271,120 271,120 Unassigned 123,340 64,766	Field management	417	5,000	5,000	100%
Lake bank remediation - 18,675 50,000 37% 2019 Note - capital outlay - 89,739 90,000 100% Capital outlay 70,643 583,853 674,000 87% Roadway RM/traffic calming 1,200 33,508 35,000 96% Aeration repair 7,206 18,834 - N/A Contingencies 782 2,768 25,000 3% Total other contractual 80,248 950,531 1,019,000 93% Net change in fund balances (80,974) 102,333 36,480 Fund balances - beginning 475,434 292,127 299,406 Fund balances - ending 475,434 292,127 299,406 Fund balances - ending 271,120 271,120 271,120 Unassigned 271,120 271,120 271,120 Unassigned 123,340 64,766	Lake/wetland	-	91,013	95,000	96%
2019 Note - capital outlay - 89,739 90,000 100% Capital outlay 70,643 583,853 674,000 87% Roadway RM/traffic calming 1,200 33,508 35,000 96% Aeration repair 7,206 18,834 - N/A Contingencies 782 2,768 25,000 3% Total other contractual 80,248 950,531 1,019,000 93% Net change in fund balances (80,974) 102,333 36,480 Fund balances - beginning 475,434 292,127 299,406 Fund balances - ending 475,434 292,127 299,406 Fund balances - ending 271,120 271,120 271,120 Working capital 271,120 271,120 271,120 Unassigned 123,340 123,340 64,766	Drainage pipe annual inspection and cleaning	-	107,141	45,000	238%
Capital outlay 70,643 583,853 674,000 87% Roadway RM/traffic calming 1,200 33,508 35,000 96% Aeration repair 7,206 18,834 - N/A Contingencies 782 2,768 25,000 3% Total other contractual 80,248 950,531 1,019,000 93% Net change in fund balances (80,974) 102,333 36,480 Fund balances - beginning 475,434 292,127 299,406 Fund balances - ending 475,434 292,127 299,406 Fund balances - ending 271,120 271,120 271,120 Working capital 271,120 271,120 271,120 Unassigned 123,340 123,340 64,766		-	18,675	50,000	37%
Roadway RM/traffic calming 1,200 33,508 35,000 96% Aeration repair 7,206 18,834 - N/A Contingencies 782 2,768 25,000 3% Total other contractual 80,248 950,531 1,019,000 93% Net change in fund balances (80,974) 102,333 36,480 Fund balances - beginning 475,434 292,127 299,406 Fund balances - ending 475,434 292,127 299,406 Fund balances - ending 271,120 271,120 271,120 Unassigned 271,120 271,120 271,120 Unassigned 123,340 123,340 64,766	2019 Note - capital outlay	-	89,739	90,000	100%
Aeration repair 7,206 18,834 - N/A Contingencies 782 2,768 25,000 3% Total other contractual 80,248 950,531 1,019,000 93% Net change in fund balances (80,974) 102,333 36,480 Fund balances - beginning 475,434 292,127 299,406 Fund balances - ending 475,434 292,127 299,406 Fund balances - ending 271,120 271,120 271,120 Unassigned 271,120 271,120 271,120 Unassigned 123,340 123,340 64,766	Capital outlay	70,643	583,853	674,000	87%
Contingencies 782 2,768 25,000 3% Total other contractual 80,248 950,531 1,019,000 93% Net change in fund balances (80,974) 102,333 36,480 Fund balances - beginning 475,434 292,127 299,406 Fund balances - ending 475,434 292,127 299,406 Fund balances - ending 271,120 271,120 271,120 Working capital 271,120 271,120 271,120 Unassigned 123,340 123,340 64,766	Roadway RM/traffic calming	1,200	33,508	35,000	96%
Total other contractual 80,248 950,531 1,019,000 93% Net change in fund balances (80,974) 102,333 36,480 Fund balances - beginning 475,434 292,127 299,406 Fund balances - ending 475,434 292,127 299,406 Fund balances - ending 271,120 271,120 271,120 Working capital 271,120 271,120 271,120 Unassigned 123,340 123,340 64,766	Aeration repair	7,206	18,834	-	N/A
Net change in fund balances Fund balances - beginning Unassigned 475,434 292,127 299,406 Fund balances - ending Assigned Working capital 271,120 271,120 271,120 Unassigned 123,340 123,340 64,766	Contingencies	782	2,768	25,000	3%
Fund balances - beginning Unassigned 475,434 292,127 299,406 Fund balances - ending Assigned Working capital 271,120 271,120 271,120 Unassigned 123,340 123,340 64,766	Total other contractual	80,248	950,531	1,019,000	93%
Unassigned 475,434 292,127 299,406 Fund balances - ending Assigned Working capital 271,120 271,120 271,120 Unassigned 123,340 123,340 64,766		(80,974)	102,333	36,480	
Assigned Working capital 271,120 271,120 271,120 Unassigned 123,340 123,340 64,766	Unassigned	475,434	292,127	299,406	
Working capital 271,120 271,120 271,120 Unassigned 123,340 123,340 64,766	•				
Unassigned <u>123,340</u> <u>123,340</u> <u>64,766</u>	<u> </u>	271,120	271,120	271,120	
	• .				
	•				

RIVER RIDGE COMMUNITY DEVELOPMENT DISTRICT STATEMENT OF REVENUES, EXPENDITURES, AND CHANGES IN FUND BALANCES: SPECIAL REVENUE FUND - SERIES 2022A FOR THE PERIOD ENDED SEPTEMBER 30, 2022

REVENUES Total revenues	Current Month	Year to Date -
EXPENDITURES Debt Service Loan commitment fee		2.425
Bank counsel	<u>-</u>	2,125 7,500
Total debt service		9,625
Other contractual Capital outlay Total other contractual Total expenditures	57,255 57,255 57,255	588,054 588,054 597,679
OTHER FINANCING SOURCES		
Loan proceeds	<u> </u>	850,000
Total other financing sources		850,000
Net change in fund balances Fund balances - beginning	(57,255)	252,321
Unassigned	309,576	-
Fund balances - ending Unassigned	252,321	252,321
Fund balances - ending	\$ 252,321	\$ 252,321
•		

RIVER RIDGE COMMUNITY DEVELOPMENT DISTRICT STATEMENT OF REVENUES, EXPENDITURES, AND CHANGES IN FUND BALANCES: SPECIAL REVENUE FUND - SERIES 2022B FOR THE PERIOD ENDED SEPTEMBER 30, 2022

REVENUES Total revenues	Current Month	Year to Date
EXPENDITURES Debt Service		
Loan commitment fee Bank counsel Total debt service	- - -	2,125 7,500 9,625
Other contractual Capital outlay Total other contractual Total expenditures	203,152 203,152 203,152	266,060 266,060 275,685
OTHER FINANCING SOURCES Loan proceeds Total other financing sources	<u>-</u>	850,000 850,000
Net change in fund balances Fund balances - beginning Unassigned Fund balances - ending	(203,152) 777,467	574,315 -
Unassigned Fund balances - ending	574,315 \$ 574,315	574,315 \$ 574,315

RIVER RIDGE COMMUNITY DEVELOPMENT DISTRICT CHECK REGISTER SEPTEMBER 2022

Туре	Num	Date	Name	Account	Paid Amount	Original Amount
Bill Pmt -Check	СВІ	09/07/2022	FEDEX	151.002 · Suntrust		-136.07
Bill	7-867-82159	09/02/2022		519.410 · Postage	-136.07	136.07
TOTAL					-136.07	136.07
Bill Pmt -Check	СВІ	09/07/2022	FPL	151.002 · Suntrust		-315.20
Bill	55697-04520 082622	09/02/2022		538.431 · Street Lig	-315.20	315.20
TOTAL					-315.20	315.20
Bill Pmt -Check	СВІ	09/07/2022	FPL	151.003 · SRF - Pel		-401.43
Bill	67220-91268 082922	09/02/2022		539.040 · Contigen	-401.43	401.43
TOTAL					-401.43	401.43
Bill Pmt -Check	СВІ	09/30/2022	FPL	151.003 · SRF - Pel		-380.71
Bill	67220-91268 092822	09/29/2022		539.040 · Contigen	-380.71	380.71
TOTAL					-380.71	380.71
Bill Pmt -Check	СВІ	09/30/2022	FPL	151.002 · Suntrust		-315.20
Bill	55697-04520 092722	09/29/2022		538.431 · Street Lig	-315.20	315.20
TOTAL					-315.20	315.20
Bill Pmt -Check	6180	09/07/2022	JOHNSON ENGIN	151.002 · Suntrust		-1,500.00
Bill	20044471-020 5	09/02/2022		538.300 · NPDES P	-1,500.00	1,500.00
TOTAL					-1,500.00	1,500.00
Bill Pmt -Check	6181	09/07/2022	WRATHELL, HUNT	151.002 · Suntrust		-4,596.58
Bill	2021-1805	09/02/2022		513.311 · Managem 519.411 · Telephone 519.470 · Printing a 539.020 · Field Man 538.336 · Q & A	-3,927.93 -30.56 -57.31 -382.04 -198.74	4,284.00 33.33 62.50 416.67 216.75

Туре	Num	Date	Name	Account	Paid Amount	Original Amount
TOTAL					-4,596.58	5,013.25
Bill Pmt -Check	6182	09/07/2022	WRATHELL, HUNT	151.003 · SRF - Pel		-416.67
Bill	2021-1805	09/02/2022		513.311 · Managem 519.411 · Telephone 519.470 · Printing a 539.020 · Field Man 538.336 · Q & A	-356.07 -2.77 -5.19 -34.63 -18.01	4,284.00 33.33 62.50 416.67 216.75
TOTAL					-416.67	5,013.25
Bill Pmt -Check	6183	09/07/2022	FIS OUTDOOR	151.220 · Series 20		-1,487.01
Bill	0007766844-001	09/02/2022		538.602 · Cap Outlay	-1,487.01	1,487.01
TOTAL					-1,487.01	1,487.01
Bill Pmt -Check	6184	09/07/2022	HANNULA LANDS	151.220 · Series 20		-16,500.00
Bill	24142	09/02/2022		538.600 · Capital O	-16,500.00	16,500.00
TOTAL					-16,500.00	16,500.00
Bill Pmt -Check	6185	09/07/2022	HERITAGE LANDS	151.220 · Series 20		-45.22
Bill	0007011797-002	09/02/2022		538.602 · Cap Outlay	-45.22	45.22
TOTAL					-45.22	45.22
Bill Pmt -Check	6186	09/07/2022	IRRIGATION CON	151.220 · Series 20		-11,250.00
Bill	21986	09/02/2022		538.602 · Cap Outlay	-11,250.00	11,250.00
TOTAL					-11,250.00	11,250.00
Bill Pmt -Check	6187	09/07/2022	SHANE WILLIS	151.220 · Series 20		-64.15
Bill	114-2484753-8507435	09/02/2022		538.602 · Cap Outlay	-64.15	64.15
TOTAL					-64.15	64.15
Bill Pmt -Check	6188	09/20/2022	EGIS INSURANCE	151.002 · Suntrust		-7,480.00

Type	Num	Date	Name	Account	Paid Amount	Original Amount
Bill	17084	09/19/2022		155.000 · Prepaid E	-7,480.00	7,480.00
TOTAL					-7,480.00	7,480.00
Bill Pmt -Check	6189	09/20/2022	HOLE MONTES, IN	151.002 · Suntrust		-736.25
Bill	89111	09/19/2022		519.320 · Engineeri 519.320 · Engineeri	-399.31 -336.94	736.25 621.25
TOTAL					-736.25	1,357.50
Bill Pmt -Check	6190	09/20/2022	WOODWARD, PIR	151.002 · Suntrust		-834.90
Bill	28100	09/19/2022		514.310 · Legal Fees	-834.90	834.90
TOTAL					-834.90	834.90
Bill Pmt -Check	6191	09/20/2022	COLLIER PAVING	151.003 · SRF - Pel		-1,200.00
Bill	10817	09/19/2022		539.466 · Roadway	-1,200.00	1,200.00
TOTAL					-1,200.00	1,200.00
Bill Pmt -Check	6192	09/20/2022	HOLE MONTES, IN	151.003 · SRF - Pel		-621.25
Bill	89111	09/19/2022		519.320 · Engineeri 519.320 · Engineeri	-336.94 -284.31	736.25 621.25
TOTAL					-621.25	1,357.50
Bill Pmt -Check	6193	09/20/2022	METRO PUMPING	151.003 · SRF - Pel		-70,643.32
Bill	50160	09/19/2022		538.602 · Cap Outlay	-70,643.32	70,643.32
TOTAL					-70,643.32	70,643.32
Bill Pmt -Check	6194	09/20/2022	HERITAGE LANDS	151.220 · Series 20		-4,031.72
Bill	0007809033-001	09/19/2022		538.602 · Cap Outlay	-1,281.72	1,281.72
Bill	0007788415-001	09/19/2022		538.602 · Cap Outlay	-2,750.00	2,750.00
TOTAL					-4,031.72	4,031.72
Bill Pmt -Check	6195	09/20/2022	IRRIGATION CON	151.220 · Series 20		-11,250.00

Туре	Num	Date	Name	Account	Paid Amount	Original Amount
Bill	21944	09/19/2022		538.602 · Cap Outlay	-11,250.00	11,250.00
TOTAL					-11,250.00	11,250.00
Bill Pmt -Check	6196	09/30/2022	LAZS LAWN SERV	151.002 · Suntrust		-731.00
Bill Bill	5951 5952	09/29/2022 09/29/2022		538.460 · Plant Rep 538.460 · Plant Rep	-546.00 -185.00	546.00 185.00
TOTAL					-731.00	731.00
Bill Pmt -Check	6197	09/30/2022	SHANE WILLIS	151.002 · Suntrust		-64.15
Bill	7461809	09/29/2022		538.465 · Roadway	-64.15	64.15
TOTAL					-64.15	64.15
Bill Pmt -Check	6198	09/30/2022	FIS OUTDOOR	151.220 · Series 20		-1,377.36
Bill Bill	0008015848-001 0008120838-001	09/29/2022 09/29/2022		538.602 · Cap Outlay 538.602 · Cap Outlay	-933.24 -444.12	933.24 444.12
TOTAL					-1,377.36	1,377.36
Bill Pmt -Check	6199	09/30/2022	IRRIGATION CON	151.220 · Series 20		-11,250.00
Bill	22605	09/29/2022		538.602 · Cap Outlay	-11,250.00	11,250.00
TOTAL					-11,250.00	11,250.00
Bill Pmt -Check	6200	09/30/2022	HANNULA LANDS	151.221 · Series 20		-203,151.90
Bill	24156	09/29/2022		538.600 · Capital O	-203,151.90	203,151.90
TOTAL					-203,151.90	203,151.90

RIVER RIDGE COMMUNITY DEVELOPMENT DISTRICT

MINUTES

DRAFT

The Board of Supervisors of the River Ridge Community Development District held Multiple Pubic Hearings and a Regular Meeting on August 23, 2022 at 1:00 p.m., in the Sound Room at the River Club Conference Center (Second Floor of Fitness Center), 4784 Pelican Sound Boulevard, Estero, Florida 33928 and via Zoom at https://us02web.zoom.us/i/86587552750 and telephonically at 1-929-205-6099, Meeting ID: 865 8755 2750 for both. Present were: Bob Schultz (via telephone) Kurt Blumenthal Assistant Secretary Kurt Blumenthal Assistant Secretary Assistant Secretary Mim Gilman Assistant Secretary Also present were: Cleo Adams District Manager Cleo Adams District Manager Also Present Willis Operations Manager Tony Pires District Counsel First Counsel First ORDER OF BUSINESS Call to Order/Roll Call Mrs. Adams called the meeting to order at 1:01 p.m. Supervisors Mountford, Blumenthal and Gilman were present. Supervisor Twombly was not present at roll call. Supervisor Schult: was attending via telephone.	1 2 3 4	F	TES OF MEETING RIVER RIDGE DEVELOPMENT DISTRICT
Room at the River Club Conference Center (Second Floor of Fitness Center), 4784 Pelican Sound Boulevard, Estero, Florida 33928 and via Zoom at https://us02web.zoom.us/i/86587552750 and telephonically at 1-929-205-6099, Meeting ID: 865 8755 2750 for both. Present were: Bob Schultz (via telephone) Terry Mountford Vice Chair Kurt Blumenthal Assistant Secretary Robert Twombly Assistant Secretary Jim Gilman Assistant Secretary Also present were: Chuck Adams District Manager Cleo Adams District Manager Tony Pires District Counsel Fire Long PSGRC General Manager Also PSGRC General Manager Call to Order/Roll Call Mrs. Adams called the meeting to order at 1:01 p.m. Supervisors Mountford, Blumenthal and Gilman were present. Supervisor Twombly was not present at roll call. Supervisor Schult.		The Board of Supervisors of the	River Ridge Community Development District held
Boulevard, Estero, Florida 33928 and via Zoom at https://us02web.zoom.us/i/86587552750 and telephonically at 1-929-205-6099, Meeting ID: 865 8755 2750 for both. Present were: Bob Schultz (via telephone) Chair Terry Mountford Vice Chair Kurt Blumenthal Assistant Secretary Robert Twombly Assistant Secretary Jim Gilman Assistant Secretary Also present were: Chuck Adams District Manager Cleo Adams District Manager Cleo Adams District Manager Cleo Adams District Counsel Fince Long PSGRC General Manager Also Present Manager Chuck Adams District Counsel Chuck Adams District Counsel Chuck Adams District Counsel Chuck Adams District Manager Cleo Adams District Counsel Chuck Adams District Counsel Cleo Adams District Counsel Chuck Adams Call to Order/Roll Call Mrs. Adams called the meeting to order at 1:01 p.m. Supervisors Mountford, Blumenthal and Gilman were present. Supervisor Twombly was not present at roll call. Supervisor Schult.	6	Multiple Pubic Hearings and a Regular Me	eeting on August 23, 2022 at 1:00 p.m., in the Sound
telephonically at 1-929-205-6099, Meeting ID: 865 8755 2750 for both. Present were: Bob Schultz (via telephone) Terry Mountford Kurt Blumenthal Robert Twombly Assistant Secretary Jim Gilman Assistant Secretary Also present were: Chuck Adams Chuck Adams District Manager Cleo Adams District Manager Cleo Adams District Manager Tony Pires District Counsel First Order Of BUSINESS Call to Order/Roll Call Mrs. Adams called the meeting to order at 1:01 p.m. Supervisors Mountford, Blumenthal and Gilman were present. Supervisor Twombly was not present at roll call. Supervisor Schult.	7	Room at the River Club Conference Center	(Second Floor of Fitness Center), 4784 Pelican Sound
10 11	8	Boulevard, Estero, Florida 33928 and via Ze	oom at https://us02web.zoom.us/j/86587552750 and
11 Present were: 12	9	telephonically at 1-929-205-6099, Meeting	g ID: 865 8755 2750 for both.
12 13 Bob Schultz (via telephone) Chair 14 Terry Mountford Vice Chair 15 Kurt Blumenthal Assistant Secretary 16 Robert Twombly Assistant Secretary 17 Jim Gilman Assistant Secretary 18 19 Also present were: 20 21 Chuck Adams District Manager 22 Cleo Adams District Manager 23 Shane Willis Operations Manager 24 Tony Pires District Counsel 25 Eric Long PSGRC General Manager 26 27 28 FIRST ORDER OF BUSINESS Call to Order/Roll Call 29 30 Mrs. Adams called the meeting to order at 1:01 p.m. Supervisors Mountford, Blumenthal	10		
Terry Mountford Vice Chair Kurt Blumenthal Assistant Secretary Robert Twombly Assistant Secretary Jim Gilman Assistant Secretary Assistant Secretary Assistant Secretary Assistant Secretary District Manager Chuck Adams District Manager Cleo Adams District Manager Tony Pires District Counsel Fire Long PSGRC General Manager FIRST ORDER OF BUSINESS Call to Order/Roll Call Mrs. Adams called the meeting to order at 1:01 p.m. Supervisors Mountford, Blumenthal and Gilman were present. Supervisor Twombly was not present at roll call. Supervisor Schult		Present were:	
15 Kurt Blumenthal Assistant Secretary 16 Robert Twombly Assistant Secretary 17 Jim Gilman Assistant Secretary 18 19 Also present were: 20 21 Chuck Adams District Manager 22 Cleo Adams District Manager 23 Shane Willis Operations Manager 24 Tony Pires District Counsel 25 Eric Long PSGRC General Manager 26 27 28 FIRST ORDER OF BUSINESS Call to Order/Roll Call 29 30 Mrs. Adams called the meeting to order at 1:01 p.m. Supervisors Mountford, Blumenthal 31 and Gilman were present. Supervisor Twombly was not present at roll call. Supervisor Schult	13	Bob Schultz (via telephone)	Chair
16 Robert Twombly Assistant Secretary 17 Jim Gilman Assistant Secretary 18 19 Also present were: 20 21 Chuck Adams District Manager 22 Cleo Adams District Manager 23 Shane Willis Operations Manager 24 Tony Pires District Counsel 25 Eric Long PSGRC General Manager 26 27 28 FIRST ORDER OF BUSINESS Call to Order/Roll Call 29 30 Mrs. Adams called the meeting to order at 1:01 p.m. Supervisors Mountford, Blumenthal 31 and Gilman were present. Supervisor Twombly was not present at roll call. Supervisor Schult	14	Terry Mountford	Vice Chair
Jim Gilman Assistant Secretary Also present were: Chuck Adams Cleo Adams District Manager Cleo Adams District Manager Assistant Secretary District Manager Operations Manager District Manager Operations Manager PSGRC General Manager Call to Order/Roll Call Mrs. Adams called the meeting to order at 1:01 p.m. Supervisors Mountford, Blumentha and Gilman were present. Supervisor Twombly was not present at roll call. Supervisor Schult	15	Kurt Blumenthal	Assistant Secretary
Also present were: Chuck Adams Cleo Adams District Manager Cleo Adams District Manager District Manager District Manager District Manager District Counsel Finst Counsel Fric Long PSGRC General Manager Call to Order/Roll Call Mrs. Adams called the meeting to order at 1:01 p.m. Supervisors Mountford, Blumenthal and Gilman were present. Supervisor Twombly was not present at roll call. Supervisor Schult	16	•	•
Also present were: Chuck Adams District Manager Cleo Adams District Manager District Manager District Manager District Manager District Manager District Counsel District Counsel PSGRC General Manager Call to Order/Roll Call Mrs. Adams called the meeting to order at 1:01 p.m. Supervisors Mountford, Blumenthal and Gilman were present. Supervisor Twombly was not present at roll call. Supervisor Schult		Jim Gilman	Assistant Secretary
Chuck Adams District Manager Cleo Adams District Manager District Manager District Manager District Manager District Manager District Counsel Fire Long District Counsel Fire Long PSGRC General Manager Call to Order/Roll Call Mrs. Adams called the meeting to order at 1:01 p.m. Supervisors Mountford, Blumenthal and Gilman were present. Supervisor Twombly was not present at roll call. Supervisor Schult			
Chuck Adams Cleo Adams District Manager Cleo Adams District Manager Distri		Also present were:	
Cleo Adams District Manager Cleo Adams District Manager District Manager District Counsel District Counsel District Counsel District Counsel District Counsel PSGRC General Manager Call to Order/Roll Call Mrs. Adams called the meeting to order at 1:01 p.m. Supervisors Mountford, Blumenthal and Gilman were present. Supervisor Twombly was not present at roll call. Supervisor Schults		Church Adama	District Manager
Shane Willis Operations Manager Tony Pires District Counsel PSGRC General Manager FIRST ORDER OF BUSINESS Call to Order/Roll Call Mrs. Adams called the meeting to order at 1:01 p.m. Supervisors Mountford, Blumenthal and Gilman were present. Supervisor Twombly was not present at roll call. Supervisor Schult:			_
Tony Pires District Counsel PSGRC General Manager FIRST ORDER OF BUSINESS Call to Order/Roll Call Mrs. Adams called the meeting to order at 1:01 p.m. Supervisors Mountford, Blumentha and Gilman were present. Supervisor Twombly was not present at roll call. Supervisor Schults			_
25 Eric Long PSGRC General Manager 26 27 28 FIRST ORDER OF BUSINESS Call to Order/Roll Call 29 30 Mrs. Adams called the meeting to order at 1:01 p.m. Supervisors Mountford, Blumentha 31 and Gilman were present. Supervisor Twombly was not present at roll call. Supervisor Schult:			
26 27 28 FIRST ORDER OF BUSINESS Call to Order/Roll Call 29 30 Mrs. Adams called the meeting to order at 1:01 p.m. Supervisors Mountford, Blumentha 31 and Gilman were present. Supervisor Twombly was not present at roll call. Supervisor Schults		•	
Mrs. Adams called the meeting to order at 1:01 p.m. Supervisors Mountford, Blumentha and Gilman were present. Supervisor Twombly was not present at roll call. Supervisor Schult.	26	Line Long	r some ceneral manager
Mrs. Adams called the meeting to order at 1:01 p.m. Supervisors Mountford, Blumenthal and Gilman were present. Supervisor Twombly was not present at roll call. Supervisor Schultz		FIRST ORDER OF BUSINESS	Call to Order/Roll Call
		Mrs. Adams called the meeting to o	order at 1:01 p.m. Supervisors Mountford, Blumenthal
32 was attending via telephone.	31	and Gilman were present. Supervisor Two	ombly was not present at roll call. Supervisor Schultz
	32	was attending via telephone.	
33	33		
On MOTION by Mr. Blumenthal and seconded by Mr. Mountford, with all in	34	On MOTION by Mr. Blumenthal :	and seconded by Mr. Mountford, with all in
favor, authorizing Mr. Schultz's attendance and full participation, via telephone,			· · · · · · · · · · · · · · · · · · ·
due to exceptional circumstances, was approved.			
37			

38

39 40 41	SECON	ID ORDER OF BUSINESS	Public Comments: Agenda Items (5 minutes per speaker)
42		There were no public comments.	
43			
44 45 46	THIRD	ORDER OF BUSINESS	Public Hearing on Adoption of Fiscal Year 2022/2023 Budget
47	A.	Proof/Affidavit of Publication	
48		The affidavit of publication was included fo	r informational purposes.
49	В.	Consideration of Resolution 2022-08, Re	elating to the Annual Appropriations and
50		Adopting the Budget for the Fiscal Year	r Beginning October 1, 2022 and Ending
51		September 30, 2023; Authorizing Budget A	mendments; and Providing an Effective Date
52		Mrs. Adams presented Resolution 2022-08	and read the title. She reviewed the proposed
53	Fiscal \	/ear 2023 budget compared to the Fiscal Year	2022 budget, highlighting line-item increases
54	and ex	plained the reasons for the increases.	
55		The Board previously asked for the assessm	ents remain flat, at \$869.24 per unit.
56		Mr. Mountford voiced his opinion that the a	ssessment amount seems excessive but, given
57	the su	rprises of the last few years, it is fathomable	
58			
59 60		On MOTION by Mr. Gilman and seconded the public hearing was opened.	by Mr. Mountford, with all in favor,
61	<u>u</u>		
62 63		No members of the public spoke.	
64			
65		On MOTION by Mr. Blumenthal and second	onded by Mr. Mountford, with all in
66		favor, the public hearing was closed.	
67	ſ		
68		On MOTION by Mr. Mountford and seco	-
69 70		favor, Resolution 2022-08, Relating to the the Budget for the Fiscal Year Beginning O	
70 71		30, 2023; Authorizing Budget Amendments	- ·
72		adopted.	, and the state of
73	<u>L</u>	-	

74 75 76 77 78 79	FOUR	TH ORDER OF BUSINESS	Public Hearing to Hear Comments and Objections on the Imposition of Maintenance and Operation Assessments to Fund the Budget for Fiscal Year 2022/2023, Pursuant to Florida Law
80	A.	Proof/Affidavit of Publication	
81	В.	Mailed Notice(s)	
82		These items were included for informati	onal purposes.
83	C.	Consideration of Resolution 2022-09, N	laking a Determination of Benefit and Imposing
84		Special Assessments for Fiscal Year	2022/2023; Providing for the Collection and
85		Enforcement of Special Assessments;	Certifying an Assessment Roll; Providing for
86		Amendments to the Assessment Roll; P	roviding a Severability Clause; and Providing an
87		Effective Date	
88		In response to a question about the N	Mailed Notice, Mr. Pires stated that the Florida
89	Legisl	ature and courts interpret the Statute to I	pe that a Mailed Notice must be sent, in addition
90	to the	e notices in the newspaper.	
91			
92 93 94		On MOTION by Mr. Blumenthal and se the public hearing was opened.	conded by Mr. Gilman, with all in favor,
95 96		No members of the public spoke.	
97		·	I any objections, comments or letters of concern
98	from	residents. Mrs. Adams replied no.	, , , , , , , , , , , , , , , , , , , ,
99		•	
100 101		On MOTION by Mr. Mountford and set the public hearing was closed.	conded by Mr. Gilman, with all in favor,
102 103 104 105		Mrs. Adams presented Resolution 2022-	09 and read the title.
106 107			conded by Mr. Gilman, with all in favor, ination of Benefit and Imposing Special

Assessments for Fiscal Year 2022/2023; Providing for the Collection and 108 109 Enforcement of Special Assessments; Certifying an Assessment Roll; Providing 110 for Amendments to the Assessment Roll; Providing a Severability Clause; and 111 Providing an Effective Date, was adopted. 112 113 114 FIFTH ORDER OF BUSINESS **Presentation of Annual Quality Assurance** 115 Audit: Lake Maintenance and Dry Retention 116 117 A. Memorandum: Lake Maintenance 118 Mr. Willis stated the CDD's lakes are healthy, overall. There was a bit of algae on the 119 perimeter of some of the lakes. Some of the photos with algae were taken at the start of the 120 summer, when the rains were first coming in after the dry season, which washed nutrients and 121 organic materials into the lake, as expected. Mr. Willis discussed work orders, the treatment 122 requirements for some of the lakes, Lake H1-A, which was the only lake out of compliance, the 123 abundance of wildlife, the littorals and Lake E3-A, which could use littorals. 124 В. **Evaluation Sheets/Photos** 125 Mr. Willis reviewed the evaluation sheets and the photographs of the lakes. **Memorandum: Dry Retention** 126 C. 127 D. **Photos** 128 Mr. Willis presented the Dry Retention audit and additional photographs of the CDD lakes. 129 He concluded that the dry retention areas look really good and nothing problematic was noted. 130 Discussion ensued regarding lake bank erosion at Lake E8-A, Lake E1-C, drainage, water 131 levels, dry retention areas and harvesting cana lilies by the River 8 Tee box. Mrs. Adams stated that she requested a cost estimate from SOLitude to trim back the wax 132 133 myrtles that are adjacent to the Florida Power & Light (FPL) ditch. 134 Mr. Krebs will re-inspect Lake E1-C for drainage concerns and report his findings. Mr. Twombly arrived at the meeting at 1:30 p.m. 135 136 SIXTH ORDER OF BUSINESS 137 **Consideration of Clarke Construction Group** 138 Inc. Proposal for Pelican Sound Seaside 139 **Grading and Location Map** 140

Consideration of License or Lease Agreement

141

Mrs. Adams presented the \$295,862.81 bid proposal from Clarke Construction Group Inc. (Clarke), for Pelican Sound Seaside Grading and Location Map.

Mr. Long stated this is the only proposal that was obtained and Staff is in the process of obtaining two other proposals to compare costs. This item is related to Lake 9 between the golf course and Seaside I and II. Mr. Long stated that Mr. Krebs prepared a map to consider raising the elevation by 1' from where the existing inlet is located near Seaside I. The intention is to have five inlets in the area in question, while avoiding disruption of the existing plants, and pitch the drains to the existing lake, which is Lake E3-C.

Mr. Krebs stated the drainage basin for that area is part of Lake E3-C. The goal is to not disturb the golf course and go north, instead of going across and beyond the range. Asked to identify the specific area, Mr. Krebs stated it is between the cart path and the buildings, which used to be an indigenous area before the PSGRC re-zoned it and cleared all the underlying palmettos. It is now a low-lying area that solely collects water. Mr. Krebs stated the only way to resolve the issue is to raise the grade and install a few inlets to collect all the water and direct it towards the lake. He coordinated with Mr. Long on a sketch and rough quantities to obtain pricing from contractors. Mr. Long stated Clarke completed the golf course renovation and re-grassing in 2015 and is very familiar with the property. Two other proposals are pending.

Mr. Krebs responded to questions regarding why installing piping in the area will not work, re-grading, The Masters property, storm drainage systems on the roadway, lake elevation, dry retention areas, the inlets, drain lines, the indigenous area that was re-zoned, obtaining permits and a Limited Development Order (LDO).

Mr. Mountford stated he is not predisposed to considering a \$295,000 budget for one area and not addressing all the other wetland water retention problem areas in the CDD without viewing the entire scope of work.

Mr. Schultz recalled that, at the last meeting, Mr. Krebs was asked for an engineering assessment for a solution to the area along Seaside and The Masters area and the Board was expecting a report, instead of a proposal. He stated this will be considered an interim discussion and requested a report from Mr. Krebs as to how to approach these issues.

170		Mr. Krebs will prepare and present a compr	ehensive draft report that examines how
171	HOAs	s are handling the issue and include additional co	st estimates.
172	•	Update: Landscape/Irrigation	
173		This item was an addition to the agenda	
174		Referencing slides, Mr. Long reported the follo	owing:
175	>	Hannula Landscaping has been on site every d	ay since the beginning of the project. Thus
176	far, th	he work has been extraction, with removal of pla	intings.
177	>	Wet checks commenced on August 22 nd .	
178	>	Plant installations are scheduled to commence	e September 6 th .
179	>	Removals are mostly completed, with the exce	eption of a couple of communities.
180	>	13 irrigation clocks, from the master landscape	e plan, have been replaced.
181		Asked if any irrigation heads had to be replace	ed and if it was budgeted, Mr. Long replied
182	affirm	matively and stated irrigation is built into the bu	udget and is being absorbed by what was
183	alread	ady approved. Realistically, any additional expens	ses are for adding more plantings to areas
184	that v	were not on the original scope.	
185	>	Landscape lighting needs to be replaced at the	entrances. One proposal was obtained for
186	\$17,0	000. Staff will obtain additional proposals.	
187	>	The wiring for irrigation will commence Augus	t 29 th .
188	>	Irrigation head installations are scheduled to	be completed September 12 th through the
189	14 th .		
190	>	Filtration for the pump station is currently und	lerway.
191			
192 193 194	SEVE		cceptance of Unaudited Financial ratements as of July 31, 2022
195	•	2022 Operations Financial Impact Analysis	
196		Mrs. Adams presented the Unaudited Financi	al Statements as of July 31, 2022 and the
197	Finan	ncial Impact Analysis Report.	
198		The financials were accepted.	
199			

200 201 202	EIGH	TH ORDER OF BUSINESS	Approval of June 28, 2022 Regular Meeting Minutes
203		Mrs. Adams presented the June 28, 2	022 Regular Meeting Minutes. The following change
204	was r	made:	
205		Line 26: Insert "(via telephone)" after	"McGiven"
206			
207 208 209			seconded by Mr. Gilman, with all in favor, Minutes, as amended, were approved.
210		Authorities and Australia trans-	
211	•	Active Action and Agenda Items	
212		Items 4, 9, 10, 11 and 12 were compl	
213		Item 4: The speed cushion was delive	·
214			until October because there are not sufficient funds
215	in the	e Fiscal Year 2022 budget to cover the p	roject costs at this time.
216		Item 12: Mr. Willis will order another	box of reflectors.
217		Mr. Shultz asked for an update on th	e complaint about the condition of the drain box in
218	front	of the Sound 9 Tee. Mr. Willis stated	Staff received a quote in June for the painting and
219	deter	mined that it will be carried over to the	e Fiscal Year 2023 budget. Mrs. Adams stated this
220	item	was deferred because of unforeseen sp	ending in the Fiscal Year 2022 budget but, now that
221	Fisca	l Year 2022 is ending, Staff can facilitat	e painting of the structure. Mr. Willis will schedule
222	paint	ing of the outfall structure adjacent to	the dry retention area.
223			
224	NINT	H ORDER OF BUSINESS	Staff Reports
225 226	Α.	District Counsel: Woodward Pires &	Lombardo, P.A.
227		There was no report.	
228	В.	District Engineer: Hole Montes, Inc.	
229		Mr. Krebs stated when he inspected	the property with Mr. Long last month, it was noted
230	that	water is collecting around the control st	ructure between Basins #5 and #6 and the lake was
231	high.	Staff will address this problem during t	he dry season by installing rip-rap.

DRAFT

RIVER RIDGE CDD

258

259

260

On MOTION by Mr. Mountford and seconded by Mr. Blumenthal, with all in

favor, the meeting adjourned at 2:23 p.m.

261			
262			
263			
264			
265			
266	Secretary/Assistant Secretary	Chair/Vice Chair	

DRAFT

RIVER RIDGE CDD

August 23, 2022

RIVER RIDGE COMMUNITY DEVELOPMENT DISTRICT

ACTIVE ACTION AND AGENDA ITEMS

RIVER RIDGE CDD

ACTIVE ACTION AND AGENDA ITEMS

From 08.23.22 Meeting – for 10.25.22 Agenda

1. CONTINUING ACTION: Speakers to identify themselves.

2. ACTION/AGENDA 10.26.21 Mr. Childers to follow up regarding a request for Florida Power & Light (FPL) to install a street light at the intersection of Pelican Sound Drive and Southern Hills Drive. 03.22.22 Travis waiting for FPL to return his call. ONGOING

3. ACTION 12.14.21 PSGRC to send periodically e-blast communications. **ONGOING**

4. ACTION

03.22.22 Mr. Baker to reinspect the curb replacement areas with Collier Paving prior to project commencing in May, and Staff to ensure affected homeowners are notified of the potential start date. 04.26.22 Mr. Krebs to call Eddie with Collier Paving to put the Gleneagles and Masters residence project on the schedule and review contract to determine if services included sidewalk grinding. 06.28.22 Mr. Baker received revised proposal from Collier Paving but further review and revisions are needed. COMPLETED after 08.23.22 meeting

5. ACTION 06.28.22 Mr. Krebs to survey and suggest alternatives for the Seaside II Drainage Structure. **08.23.22** Mr. Krebs to include the drainage structure in the Masters as well as other areas of the community and prepare and present a comprehensive Draft Report with estimated costs. **ONGOING**

6. ACTION 06.28.22 Mr. Willis to order an adequate quantity of reflectors and adhesive. When received, a box of 40 yellow road reflectors and adhesive to be sent to Pelican Sound. **08.23.22** Mr. Willis to order another box of reflectors. **COMPLETED after 08.23.22 meeting**

- **7. ACTION 08.23.22** Mr. Krebs to re-inspect Lake E1-C for drainage issues and report his findings. **ONGOING**
- 8. ACTION 08.23.22 Staff to re-inspect catch basin #166 for drainage concerns. ONGOING
- **9. ACTION 08.23.22** Mr. Willis to facilitate painting of an outfall structure adjacent to the Sound 9 Tee and have grass cord planted adjacent to the outfall structure. **ONGOING**

RIVER RIDGE COMMUNITY DEVELOPMENT DISTRICT

STAFF REPORTS CI

RIVER RIDGE CDD Key Activity Dates Updated: October 2022

Description	Reference	Submit To	Due Date	MONTH/DATE
FPL and Outfall Ditch	SOP	N/A	Quarterly reviews and maintenance performed as required. Maintenance will be completed by the end of October.	Jan/May/July/Oct
Bubble-Up Structures located between Gleneagles/Golf Course within the Dry Retention	SOP	N/A	Quarterly reviews and maintenance performed as required. Maintenance will be completed by the end of October.	Jan/May/July/Oct
Street Sweeping @ 5 MPH	SOP	N/A	Weekly December 1 through February & 2 x's per week March thru April 31, Bi weekly remainder of the year. Street Sweeper provides their gate pass to the Foreman with each visit.	January thru December
Additional Street Sweeping by Precision Cleaning	SOP	N/A	Street Sweeping of all Roadways within the Boundaries of the District. Presicion Cleaning is under contract for the weeks: Sep 15 & 29, Oct 13 & 27, Nov 10 & 24	Sep/Oct/Nov
Aeration Inspection Review and Reporting	SOP	N/A	Bi-Annual Inspections will be scheduled and completed in December 2022 and April 22, 2023.	December/April
Annual Letter to the Residents to include quarterly Letters submited by Bob Twombly.	SOP	All Residents as well as PSGRC Staff & mailed to Estero Property Owners Association	Annual news letter to be distributed to all residents during the February time frame providing past projects & accomplishments as well as upcoming events. Board of Supervisors to provide information to District Staff in a timely manner in order to be included in the Newsletter. Newsletters are to be emailed to Pelican Sound GM, Meadows Representative and Mailed to Estero Property Owners Association only.	2/25/2023
NPDES Report Filing	SOP	N/A	As mandated, the District must participate in the National Pollutant Discharge Elimination System Program. It is designed to improve storm water quality through construction activity monitoring, periodic facility review and inspection, public education, etc.	10/1/2022 - Agenda Item - Presentation in October
Lake Littoral Plantings	SOP	N/A	Review of ponds for littoral supplemental planting during annual audit. Lake E3-A identified as needing plantings during audit.	6/13/2022
Lake & Dry Retention Audit Report	SOP	N/A	Annual inspection and report of all District owned Lakes & Dry Retention. Report includes review of specific items related to water quality, lake maintenance deficiencies, littoral plant health and population, structural integrity of lake banks and pipework, aerator operation and any unauthorized activities in or adjacent to the lakes.	6/1/2023
Dry Retention Cord Grass Trimming	SOP	N/A	Annual Cord Grass trimming to be completed by the end of October.	10/1/2022

Dry Retention River Course #6	SOP	N/A	50% Mowing of Zone 1 completed in the Spring 2022; 50% mowing of Zone 1 will be compelted in the Spring 2023; with no mowing in the Spring of 2024.	2022 thru 2024
River (8) Tee Box Harvesting & H1-B Canna Lilly trimming	SOP	N/A	Harvesting completed April 22, 2022 & scheduled for October 2022. Staff to mow Canna Lilly at this location, as well as H1-B (resident side of pond) on an annual basis and may be necessary twice per year.	October/April
Lake Bank Remediation	SOP	N/A	Continue to monitor E8-C for future repairs.	6/1/2023
Certificate of District Registered Voters	190(3)(a)(d)	District receives annually from the local Supervisor of Elections	Due April 15th of each year and must be read into the record at a regularly scheduled meeting (no additional filing is required)	4/1/2023
Culvert/Interconnecting Drain Pipe Inspection and cleanout	SOP	N/A	Annual inspection and report of all District roadside catch basins, interconnect piping and outfall structures. This is an annual agenda item for Board's consideration. Proposal to clean 25% or more.	4/1/2023
Road & Gutter Inspections & Inspections of asphalt depressions	SOP	N/A	Annual Inspection to be completed by the District Engineer during the month of October. Including review of asphalt depressions in the event we need to ROV a pipe - MRI to inspect if necessary. Last inspection 11.11.21	Oct-22
Sidewalk & Line of Sight Inspections	SOP	N/A	Inspection completed in August & October by the PSGRC & by the District Engineer. Note: Sidewalk grinder to be rented @ a cost of \$750.00 per week as necessary. Last inspection May 2022.	October/April
Water Quality Sampling of Lake H1-B	SOP	N/A	Solitude Lake Management to provide a water quality analysis in order to see the parameters when the lake looks good, so if it goes bad again, we can compare what changed by obtaining an additional sample	January 2022 first sample
Annual Financial Report	190.008/218.32 & 39	Florida Department of Financial Services	45 days after the completion of the Annual Financial Audit but no more than 9 month's after the end of Fiscal Year.	6/1/2023
Proposed Budget	189.016, 189.418 & 200.065	Due to local governing authority (county or municipality)	Due to local governing authority (county or municipality) by June 15 each year. Long Range Capitol Improvements forecast to include landscape plans from the PSGRC.	6/15/2023
2023 Proposed Budget to include Golf Course Irrigation System Cost	SOP	N/A	Draft Budget to include updated Golf Course Irrigation Cost	5/1/2022
2022 Budget & Other Events	SOP	N/A	Filter & Install - Metro Pumping - \$141,287.Maxicon Wire & Ground Rod Install - Irrigation Concepts - \$195K. Controler Install - Global Irrigation Solutions - \$55,978. Landscape Renovation Projects - Hannula Landscape - \$598,432.	Commenced 6/1/2022
2023 Budget & Other Events	SOP	N/A	MRI Proposals for various pipe repairs as approved at the May 2022 meeting for a total cost \$39,900.00. Solitude Lake E-7A dye treaments January thru April - \$908.00 as approved at the April 2022 Board meeting.	10/1/2022
Assessment Roll Certification	Local County Requirement	Local County Tax Collector	For most counties, submission and certification of the annual assessment roll is due by September 15th of each year.	9/15/2023

Insurance Renewal	SOP	N/A	Bind Insurance for upcoming Fiscal year with an effective of October 1st thru	10/1/2023
			September 30th	
Adopted Budget	189.016, 189.418	Due to local	Due to local governing authority (county or municipality) by October 1st each	10/1/2023
	& 200.065	governing authority	year.	
		(county or		
		municipality)		
Qualified Public Depositor	280.17		By November 30 of each year, file annual report for the period ending	11/30/2022
Annual Report to CFO		Financial Services	September 30th.	
•		Division of		
		Treasury -		
		Collateral		
		Management		
Fiscal Year Annual District	190, 189.064 &	Florida department	Annual filing fee of \$175.00 is paid to the Florida Department of Economic	12/1/2022
Filing Fee and Update	189.018 & Chapter	of Economic	Opportunity. The filing of the Update Form is required to verify the status of the	
Form	73C-24, F.A.C.	Opportunity	Special District and to update any changes (including changes to the registered	
		(Special District	agent). Filing Fee invoice and Update Form is mailed out by the State on	
		Accountability	October 1st of each year. The fee and form are due and must be postmarked	
		Program)	by the following December 3rd.	
Letter of Explanation for	SOP	All Residents as	BOS requested staff to develop a letter to be sent to Residents explaining the	To be mailed no later than
the Assessment Levels.		well as PSGRC	increase in their assessments and is required to be distributed (30) days before	July 20th annually, and
		Staff	the Public Hearing and received by WHA, Corporate fourty days in advance of	received by WHA,
			the hearing date.	Corporate 6/26/23 as
				maybe necessary.

RIVER RIDGE COMMUNITY DEVELOPMENT DISTRICT

STAFF REPORTS CII

RIVER RIDGE COMMUNITY DEVELOPMENT DISTRICT

BOARD OF SUPERVISORS FISCAL YEAR 2022/2023 MEETING SCHEDULE

LOCATION

¹Golf Clubhouse, Lakesview Room, 4561 Pelican Sound Blvd., Estero, Florida 33928 River Club Conference Center, Sound Room (Second Floor of Fitness Center), 4784 Pelican Sound Boulevard, Estero, Florida 33928

DATE	POTENTIAL DISCUSSION/FOCUS	TIME
October 25, 2022 ¹	Regular Meeting	1:00 PM
¹ Golf Clubhouse, Lakesview	Room, 4561 Pelican Sound Blvd., Ester	o, Florida 33928
Join Zoom Meeting, https://us	s02web.zoom.us/j/82086246862 Meeting	ID: 820 8624 6862
Dial by your loca	tion 1 929 205 6099 Meeting ID: 820 8624	6862
November 8, 2022*1	Regular Meeting	1:00 PM
¹ Golf Clubhouse, Lakesview	Room, 4561 Pelican Sound Blvd., Ester	o, Florida 33928
	s02web.zoom.us/j/82086246862 Meeting	
Dial by your loca	tion 1 929 205 6099 Meeting ID: 820 8624	6862
December 13, 2022*1	Regular Meeting	1:00 PM
	Room, 4561 Pelican Sound Blvd., Ester	
	s02web.zoom.us/j/82086246862 Meeting	
	tion 1 929 205 6099 Meeting ID: 820 8624	
January 24, 2023	Regular Meeting	1:00 PM
——————————————————————————————————————	s02web.zoom.us/j/82086246862 Meeting	
Dial by your loca	tion 1 929 205 6099 Meeting ID: 820 8624	6862
February 28, 2023	Regular Meeting	1:00 PM
	s02web.zoom.us/j/82086246862 Meeting	
Dial by your loca	tion 1 929 205 6099 Meeting ID: 820 8624	6862
		4 00 00
March 28, 2023	Regular Meeting	1:00 PM
	s02web.zoom.us/j/82086246862 Meeting	
Dial by your loca	tion 1 929 205 6099 Meeting ID: 820 8624	6862
A . 11.25 2022	Day In Marilina	4 00 554
April 25, 2023	Regular Meeting	1:00 PM
	s02web.zoom.us/j/82086246862 Meeting	
שום by your loca	tion 1 929 205 6099 Meeting ID: 820 8624	0802
May 23, 2023	Regular Meeting	1:00 PM
	s02web.zoom.us/j/82086246862 Meeting	
John Zoom Miceling, mttp3.//us	IVICELING	10.020 0024 0002

June 27, 2023	Regular Meeting	1:00 PM
Join Zoom Meeting, https://us	s02web.zoom.us/j/82086246862 Meeting	ID: 820 8624 6862
Dial by your loca	tion 1 929 205 6099 Meeting ID: 820 8624	6862
July 25, 2023	Regular Meeting	1:00 PM
Join Zoom Meeting, https://us	s02web.zoom.us/j/82086246862 Meeting	ID: 820 8624 6862
Dial by your loca	tion 1 929 205 6099 Meeting ID: 820 8624	6862
August 22, 2023	Public Hearing & Regular Meeting	1:00 PM
Join Zoom Meeting, https://us	s02web.zoom.us/j/82086246862 Meeting	ID: 820 8624 6862
Dial by your loca	tion 1 929 205 6099 Meeting ID: 820 8624	6862
September 26, 2023	Regular Meeting	1:00 PM
Join Zoom Meeting, https://us	s02web.zoom.us/j/82086246862 Meeting	ID: 820 8624 6862
Dial by your loca	tion 1 929 205 6099 Meeting ID: 820 8624	6862

Exceptions

¹Meeting Location: October, November and December Meetings ⁽Golf Clubhouse, Lakesview Room, 4561 Pelican Sound Blvd., Estero, Florida 33928)

^{*}November meeting is two weeks earlier to accommodate the Thanksgiving holiday.

^{*}December meeting is two weeks earlier to accommodate the Christmas holiday.