RIVER RIDGE

COMMUNITY DEVELOPMENT DISTRICT

October 27, 2020
BOARD OF SUPERVISORS
REGULAR MEETING
AGENDA

River Ridge Community Development District OFFICE OF THE DISTRICT MANAGER

2300 Glades Road, Suite 410W • Boca Raton, Florida 33431 Phone (561) 571-0010 • Fax (561) 571-0013 • Toll-free: (877) 276-0889

October 20, 2020

Board of Supervisors
River Ridge Community Development District

Dear Board Members:

ATTENDEES:

Please identify yourself each time you speak to facilitate accurate transcription of meeting minutes.

The Board of Supervisors of the River Ridge Community Development District's Board of Supervisors will hold a Regular Meeting on October 27, 2020 at 1:00 p.m., via Zoom, at https://us02web.zoom.us/j/89481350560, Meeting ID: **894 8135 0560**, or by dialing **1-929-205-6099**, Meeting ID: **894 8135 0560**. The agenda is as follows:

- 1. Call to Order/Roll Call
- 2. Public Comments: Agenda Items (5 minutes per speaker)
- 3. Presentation by David Willems, Village of Estero Public Works Director: Possible Preliminary Water Quality Program at Outflows
- 4. Updates: SOLitude Lake Management
- 5. Discussion/Consideration: NPDES Cycle 4 Year 3 Report
- 6. Acceptance of Unaudited Financial Statements as of September 30, 2020
- 7. Approval of September 22, 2020 Virtual Public Meeting Minutes
 - Active Action and Agenda Items
- 8. Staff Reports
 - A. District Counsel: Woodward Pires & Lombardo, P.A.
 - B. District Engineer: *Hole Montes, Inc.*
 - C. District Manager: Wrathell, Hunt and Associates, LLC
 - I. Key Activity Dates
 - II. NEXT MEETING DATE: November 17, 2020 at 1:00 P.M.

Board of Supervisors River Ridge Community Development District October 27, 2020, Regular Meeting Agenda Page 2

QUORUM CHECK

James E. (Jim) Gilman	In Person	PHONE	☐ No
Bob Schultz	IN PERSON	PHONE	☐ No
Kurt Blumenthal	In Person	PHONE	☐ No
Terry Mountford	In Person	PHONE	☐ No
Larry J. Fiesel	IN PERSON	PHONE	☐ No

9. Supervisors' Requests and Public Comments (5 minutes per speaker)

10. Adjournment

"Further, please be advised that the Florida Governor's Office has declared a state of emergency due to the Coronavirus (COVID-19). As reported by the Center for Disease Control and World Health Organization, COVID-19 can spread from person-to-person through small droplets from the nose or mouth, including when an individual coughs or sneezes. These droplets may land on objects and surfaces. Other people may contract COVID-19 by touching these objects or surfaces, then touching their eyes, nose or mouth."

"That said, the District wants to encourage public participation in a safe and efficient manner. Toward that end, anyone wishing to listen and participate in the meeting may do so via Zoom details specified herein. Additionally, participants are encouraged to submit questions and comments to the District's manager at adamsc@whhassociates.com."

Please feel free to contact me directly at 239-464-7114 with any questions and/or concerns.

Sincerely,

Chesley E Adams, Jr. District Manager **OPTIONS FOR MEETING PARTICIPATION**

https://us02web.zoom.us/j/89481350560

MEETING ID: 894 8135 0560

OR

CALL IN NUMBER: 1-929-205-6099 MEETING ID: 894 8135 0560

RIVER RIDGE COMMUNITY DEVELOPMENT DISTRICT

5



SECTION I.

Annual Report Form For Individual NPDES Permits For Municipal Separate Storm Sewer Systems (RULE 62-624.600(2), F.A.C.)

- This Annual Report Form must be completed and submitted to the Department to satisfy the annual reporting requirements established in Rule 62-624.600, F.A.C.
- Submit this fully completed and signed form and any REQUIRED attachments by email to
 the NPDES Stormwater Program Administrator or to the MS4 coordinator
 (http://www.dep.state.fl.us/water/stormwater/npdes/contacts.htm). Files larger than 10MB
 may be placed on the FTP site at: ftp.dep.state.fl.us/pub/NPDES Stormwater/. After
 uploading files, email the MS4 coordinator or NPDES Program Administrator to notify
 them the report is ready for downloading; or by mail to the address in the box at right.
- Refer to the Form Instructions for guidance on completing each section.

BACKGROUND INFORMATION

Please print or type information in the appropriate areas below.

Submit the form and attachments to: Florida Department of Environmental Protection Mail Station 3585 2600 Blair Stone Road Tallahassee, Florida 32399-2400

A.	Permittee Name: River Ridge Community Development District						
В.	Permit Name: Lee County MS4						
C.	Permit Number: FLS000035-004						
D.	Annual Report Year: 🗌 Year 1 🔲 Year 2 🔯 Year 3 🔲 Year 4 🔲 Year 5 🔲 Other, specify Year:						
E.	Reporting Time Period (month/year): 05/2019 through 04/2020						
	Name of the Responsible Authority: Chesley E Adams, Jr.						
	Title: District Manager						
_	Mailing Address: 9220 Bonita Beach Rd, Suite 214						
F.	City: Bonita Springs Zip Code: 34135 County: Lee						
	Telephone Number: 239-464-7114 Fax Number: n/a						
	E-mail Address: adamsc@whassociates.com						
	Name of the Designated Stormwater Management Program Contact (if different from Section I.F above):						
	Title:						
	Department:						
G.	Mailing Address:						
	City: Zip Code: County:						
	Telephone Number: Fax Number:						
	E-mail Address:						
	E-IIIali Address.						
SECT	TION II. MS4 MAJOR OUTFALL INVENTORY (Not Applicable In Year 1)						
OLO I	· · · · · · · · · · · · · · · · · · ·						
A.	Number of outfalls ADDED to the outfall inventory in the current reporting year (insert "0" if none): 0 (Does this number include non-major outfalls? Yes No Not Applicable)						
В.	Number of outfalls REMOVED from the outfall inventory in the current reporting year (insert "0" if none): 0 (Does this number include non-major outfalls?						
C.	Is the change in the total number of outfalls due to lands annexed or vacated? Yes No Not Applicable						

SECT	ION III. PART V.B. ASSESSMENT PROGRAM
Α.	Provide a brief statement as to the status of water quality monitoring plan implementation. Status may include sampling frequency changes, monitoring location changes, or sampling waiver conditions. **DEP Note: If permittee participates in a collaborative monitoring plan, permittee may refer to a joint response as defined by the interlocal agreement. Name and date of the approved plan: Lee County Water Monitoring Program, 1992 Status: Water quality monitoring for River Ridge CDD uses data from the Lee County Water Monitoring Program since implementation in 1992. Lee County's 47A-4GR water quality monitoring station on Estero River is used to monitor the water quality from River Ridge CDD to U.S. Waters. Monitoring typically occurs monthly for the following constituents: Chlorophyll-a, Biochemical Oxygen Demand, Cadmium, Chloride, Color, Specific Conductance, Copper, Dissolved Oxygen, Fecal Coliform, Enterococci, Ammonia, Nitrite, Nitrate, Nitrate+Nitrite, Ortho-Phosphorus, Lead, pH, Silica, Temperature, Total Kjeldahl Nitrogen, Total Nitrogen, Total Phosphorus, Total Suspended Solids, Turbidity, and Zinc.
В.	Provide a brief discussion of the monitoring and loading results to date which includes a summary of the water quality monitoring data and / or stormwater pollutant loading changes from the reporting year. DEP Note: Results must be specific to the permittee's SWMP. See Attachment 2
C.	Attach a monitoring data summary as required by the permit. An analysis of the data discussing changes in water quality and/or stormwater pollutant loading from previous reporting years. <u>DEP Note:</u> Analysis must be specific to the permittee's SWMP. See Attachment 1

SECT	TION IV. FISCAL ANALYSIS
A.	Total expenditures for the NPDES stormwater management program for the current reporting year: \$203,000
В.	Total budget for the NPDES stormwater management program for the subsequent reporting year: \$213,000
	Did subsequent program resources decrease from the current reporting period? Y \(\subseteq \text{N X} \)
	If program resources decreased, provide a discussion of the impacts on the implementation of the SWMP.
C.	

SECTION V. MATERIALS TO BE SUBMITTED WITH THIS ANNUAL REPORT FORM Only the following materials are to be submitted to the Department along with this fully completed and signed Annual Report Form (check the appropriate box to indicate whether the item is attached or is not applicable): **Attachment** Attached **Required Attachments Permit Citation** N/A Number/Title Any additional information required to be submitted in this current \boxtimes annual reporting year in accordance with Part III.A of your permit Part III.A that is not otherwise included in Section VII below. If program resources have decreased from the previous year, a \bowtie Part II.F discussion of the impacts on the implementation of the SWMP. An explanation of why the minimum inspection frequency in \boxtimes Part II.A.1 Table II.A.1.a. was not met, if applicable. A list of the flood control projects that did not include stormwater \bowtie treatment and an explanation for each of why it did not (if Part III.A.4 applicable). A monitoring data summary as directed in Section III.C above \boxtimes П Part VI.B.2. 1 and in accordance with Rule 62-624.600(2)(c), F.A.C. YEAR 1 ONLY: An inventory of all known major outfalls and a \bowtie map depicting the location of the major outfalls (hard copy or CD-Part III.A.1 ROM) in accordance with Rule 62-624.600(2)(a), F.A.C. YEAR 2: A summary review of codes and regulations to reduce \bowtie Part III.A.2 the stormwater impact from development. Year 3 ONLY: The estimates of pollutant loadings and event \boxtimes \Box mean concentrations for each major outfall or each major Part V.A 2 watershed in accordance with Rule 62-624.600(2)(b), F.A.C. \bowtie YEAR 3: Summary of TMDL Monitoring Results (if applicable). Part VIII.B.2 \boxtimes YEAR 3: Bacteria Pollution Control Plan (if applicable). Part VIII.B.3 YEAR 4: A follow-up report on plan implementation of changes to \bowtie codes and regulations to reduce the stormwater impact from Part III.A.2 development. YEAR 4: A report on any amendments to the applicable legal \boxtimes Part III.A.7.a authority (if applicable). YEAR 4: Permit re-application information in accordance with Rule 62-624.420(2), F.A.C. Part V.B.3 The monitoring plan (with revisions, if applicable). \boxtimes If the total annual pollutant loadings have not decreased Part V.A.3 over the past two permit cycles, revisions to the SWMP, as appropriate. \boxtimes YEAR 4: TMDL Supplemental SWMP (if applicable). Part VIII.B.3 DO NOT SUBMIT ANY OTHER MATERIALS (such as records and logs of activities, monitoring raw data, public outreach materials, etc.) SECTION VI. **CERTIFICATION STATEMENT AND SIGNATURE** The Responsible Authority listed in Section I.F above must sign the following certification statement, as per Rule 62-620.305, F.A.C: I certify under penalty of law that this document and all attachments were prepared under my direction or supervision in accordance with a system designed to assure that qualified personnel properly gathered and evaluated the information submitted. Based upon

The Responsible Authority listed in Section I.F above must sign the following certification statement, as per Rule 62-620.305, F.A.C: I certify under penalty of law that this document and all attachments were prepared under my direction or supervision in accordance with a system designed to assure that qualified personnel properly gathered and evaluated the information submitted. Based upon my inquiry of the person or persons who manage the system, or those persons directly responsible for gathering the information, the information submitted is, to the best of my knowledge and belief, true, accurate and complete. I am aware that there are significant penalties for submitting false information, including the possibility of fine and imprisonment for knowing violations. Name of Responsible Authority (type or print): Chesley E. Adams jr. Title: Manager/Secretary Signature: Date: / /

SECTION VII.	STORMWATER MANAGEMENT PROGRAM (SWMP) SUMM	ARY TA	BLE						
A.	В.				C.		D.	E.	F.
Permit Citation/ SWMP Element	Permit Requirement/Quantifiable SWMP Ac	tivity			Number Activition Perform	es	Documentation / Record	Entity Performing the Activity	Comments
Part III.A.1	Structural Controls and Stormwater Collection Systems Operation								
	Report the current known inventory.								
	Report the number of inspection and maintenance activities of the total inventory of each type of structure inspected and maintenance.	onducted intained.	d for eac	h applid	cable type	of struc	ture included in Ta	ble II.A.1.a, and the	percentage of
	Note: Delete structures that are not in your MS4's inventory. The permittee may choose its own unit of measurement for each structural control to be consistent with the unit of measurement in the documentation. Unit options include: miles, linear feet, acres, etc.							ol to be	
	Type of Structure	Number of Structures	Number of Inspections	Percent Inspected	Number of Maintenance Activities	Percent Maintained			
	Wet retention systems	18	18	100	18	100	Lake Reports	SOLitude	
	Major outfalls	2	2	100	2		Cycle 4, Year 3 Weir Inspection	Johnson Engineering	Inspected YR 3
	Weirs or other control structures	4	4	100	0	0	Well Inspection	Linginieening	
	pipes / culverts (feet)	5924	0	0	0	0			Inspected YR 3
	Inlets / catch basins / grates	135	0	0	0	0	Management Report	District Management	Inspected YR 3
	Ditches / conveyance swales (miles)	2.2	1	100	1	100		a.ia.ga.iia	Inspected YR 3
	If the minimum inspection frequencies set forth in Table II.A.1.a. were not met, provide as an attachment an explanation of why they were not and a description of the actions that will be taken to ensure that they will be met.								

SECTION VII.	STORMWATER MANAGEMENT PROGRAM (SWMP) SUMMARY TABLE									
A.	B.	C.	D.	E.	F.					
Permit Citation/ SWMP Element	Permit Requirement/Quantifiable SWMP Activity	Number of Activities Performed	Documentation / Record	Entity Performing the Activity	Comments					
	Provide an evaluation of the Stormwater Management Program according to Part V	I.B.3 of the permit.								
Part III.A.1	Strengths: Active storm water maintenance program in place									
Summary	Limitations: None									
	SWMP revisions implemented to address limitations: N/A									
Part III.A.2	Areas of New Development and Significant Redevelopment	Areas of New Development and Significant Redevelopment								
Part III.A.3	Roadways									
	Report on the litter control program, including the frequency of litter collection, an escovered by the activities, and an estimate of the quantity of litter collected.	stimate of the total r	number of road mile	s cleaned or amour	nt of area					
İ										
	Note: If the permittee does not contract activities, delete CONTRACTOR activities.									
	PERMITTEE Litter Control: Frequency of litter collection	0			Landscape					
	PERMITTEE Litter Control: Estimated amount of area maintained (If)	0			Contractor					
	PERMITTEE Litter Control: Estimated amount of litter collected (cy)	0			Blower					
	CONTRACTOR Litter Control: Frequency of litter collection	Weekly	Contracted							
	CONTRACTOR Litter Control: Estimated amount of area maintained (If)	31,620	District Map	Greenscapes/L						
	CONTRACTOR Litter Control: Estimated amount of litter collected (cy)	7.7	Contractor Log	az	52 x 30-gal bags					
	OPTIONAL: If an Adopt-A-Road or similar program is implemented, report the total number of road miles cleaned and an estimate of the quantity of litter collected. If you do not participate in an Adopt-A-Road program, report "0".									
	Trash Pick-up Events: Total miles cleaned	0			Landscape					
	Trash Pick-up Events: Estimated amount of litter collected (cy)	0			contractors in					
	Adopt-A-Road: Total miles cleaned	0			neighborhoods					
	Adopt-A-Road: Estimated amount of litter collected (cy)	0			pick-up litter					
	Report on the street sweeping program, including the frequency of the sweeping, to total nitrogen and total phosphorus loadings that were removed by the collection of explanation of why not in column F.									
	Frequency of street sweeping	Bi-weekly	Sweeping log	Bayside CDD						
	Total miles swept	26	Road map	District Mgmt						
	Estimated quantity of sweeping material collected (cy)	6.5	Sweeping log	District Mignit						
	Total phosphorous loadings removed (pounds)	5			FSA Calculato					
	Total nitrogen loadings removed (pounds)	9		1	YR 3					
	Report the equipment yards and maintenances shops that support road maintenance	ce activities, and the	e number of inspect	ions conducted for e	each facility.					
	Name of Facility	Number of Inspections								
	None on site	n/a								

SECTION VII.	STORMWATER MANAGEMENT PROGRAM (SWMP) SUMMARY TABLE								
A.	B.	C.	D.	E.	F.				
Permit Citation/ SWMP Element	Permit Requirement/Quantifiable SWMP Activity	Number of Activities Performed	Documentation / Record	Entity Performing the Activity	Comments				
	Provide an evaluation of the Stormwater Management Program according to Part V	I.B.3 of the permit.		-					
Part III.A.3	Strengths: Active street sweeping program in-place								
Summary	Limitations: None SWMP revisions implemented to address limitations: N/A								
Part III.A.4	Flood Control Projects								
	Report the total number of flood control projects that were constructed by the permit NOT include stormwater treatment. The permittee shall provide a list of the projects of why it was not.	where stormwater	treatment was not i	ncluded with an exp	lanation for each				
	Report on any stormwater retrofit planning activities and the associated implementa existing drainage systems that do not have treatment BMPs.	tion of retrofitting p	rojects to reduce sto	ormwater pollutant l	oads from				
	Flood control projects completed during the reporting period	0							
	Flood control projects completed that did <u>not</u> include stormwater treatment	0							
	Stormwater retrofit projects planned/under construction Stormwater retrofit projects completed	0			No projects				
	If there were projects that did not include stormwater treatment, provide as an				— ' '				
	attachment a list of the projects and an explanation for each of why it did not.								
	Provide an evaluation of the Stormwater Management Program according to Part V	I.B.3 of the permit.							
Part III.A.4	Strengths: Entire stormwater system constructed to SFWMD ERP criteria with	n finished floors a	bove 100-vear, 3-d	av storm event					
Summary	Limitations: None			uy otomi ovom					
	SWMP revisions implemented to address limitations: N/A								
Part III.A.5	Municipal Waste Treatment, Storage, and Disposal Facilities Not Covered by a	n NPDES Stormw	ater Permit						
	Report the facilities and the number of the inspections conducted for each facility.								
	Name of Facility	Number of							
		Inspections							
	None on site	n/a							
	Provide an evaluation of the Stormwater Management Program according to Part V	I.B.3 of the permit.							
Part III.A.5	Strengths: None								
Summary	Limitations: None								
	SWMP revisions implemented to address limitations: N/A								
Part III.A.6	Pesticides, Herbicides, and Fertilizer Application								
	Report the number of permittee personnel applicators and contracted commercial a	pplicators of pestici	des and herbicides	who are FDACS ce	rtified / licensed.				
	Report the number of permittee personnel who have been trained through the Gree applicators of fertilizer who are FDACS certified / licensed.	n Industry BMP Pro	ogram and the numb	er of contracted co	mmercial				

SECTION VII.	STORMWATER MANAGEMENT PROGRAM (SWMP) SUMMARY TABLE				
A.	B.	C.	D.	E.	F.
Permit Citation/ SWMP Element	Permit Requirement/Quantifiable SWMP Activity	Number of Activities Performed	Documentation / Record	Entity Performing the Activity	Comments
	PERSONNEL: FDACS public applicators of pesticides/herbicides	0			Contracted
	CONTRACTORS: FDACS certified / licensed applicators of fertilizer	2	Copies of		
	CONTRACTORS: FDACS commercial applicators of pesticides/ herbicides	2	licenses and	River Ridge	
	PERSONNEL: Green Industry BMP Program training completed	2	certifications	CDD/Master HOA	
	CONTRACTORS: Green Industry BMP Program training completed	2]		contracted
	Report on the public education and outreach activities that are performed or sponsocitizens to reduce their use of pesticides, herbicides and fertilizers including the type distributed, and the number of Web site visits (if applicable).	e and number of ac	tivities conducted, th		of materials
	Brochures/Flyers/Fact sheets distributed	208,732	S:\NPDES\Annu al Reports\Cycle	DNR, Kurt	Fertilize Smart Campaign(Billb
	Public displays (e.g., kiosks, storyboards, posters, etc.)	3	4, Year 3 2019-	Hacelrode, khacelrode@le	oards, tv spots, direct mail)
	Radio or television Public Service Announcements (PSAs)	812	2020\Public	egov.com	,
			Education\2019 fertilize Smart Campaign	Kurt Hacelrode, khacelrode@le egov.com	Residents of
	Special events: Number conducted	0			RR CDD may participate in
	Number of visitors to stormwater-related pages	88,638	Jeff Bristow JBristow@leego v.com 7/14/20 Kurt Harclerode KHarclerode@le egov.com 9/13/20 Stephen Brown BROWNSH@lee gov.com 7/28/20		the Lee County Public Education and Outreach Program. RR CDD is part of an Interlocal agreement with Lee County for
	FYN: Brochure/Flyers/Fact sheets distributed	4257	S:\Natural		Public Education and
	FYN: Newspapers & newsletters: Number of articles/notices published	10,667	Resources\NPD		Outreach
	FYN: Newsletters: Number of newsletters distributed	30,000	ES\Annual	FYN, Stephen	Program and
	FYN: Seminars/Workshops: Number conducted	75	Reports Cycle 4, Year 3, 2019-	Brown	Training
	FYN: Seminars/Workshops: Number of participants FYN: Special events: Number conducted	2,272	Year 3, 2019- 2020\Lee		Program
	FYN: Special events: Number of participants	2,047	County Ext.		
	- I - Spoolal of other transport of puritorpulito	2,047	Services.docx		

SECTION VII.	STORMWATER MANAGEMENT PROGRAM (SWMP) SUMMARY TABLE							
A.	В.	C.	D.	E.	F.			
Permit Citation/ SWMP Element	Permit Requirement/Quantifiable SWMP Activity	Number of Activities Performed	Documentation / Record	Entity Performing the Activity	Comments			
	Provide an evaluation of the Stormwater Management Program according to Part V	I.B.3 of the permit.						
Part III.A.6	Strengths: Contractors operating within District Boundaries need Lee Co	unty licensing/cei	rtifications					
Summary	Limitations: None							
	SWMP revisions implemented to address limitations: N/A							
Part III.A.7.a	Illicit Discharges and Improper Disposal — Inspections, Ordinances, and Enfo	rcement Measure	s					
	Report amendments in Year 4.							
	Year 4 ONLY: Attach a report on amendments to applicable legal authority							
Part III.A.7.c	Illicit Discharges and Improper Disposal — Investigation of Suspected Illicit D	ischarges and/or	Improper Disposal					
	Report on the proactive inspection program, including the number of inspections con number and type of enforcement actions taken.	nducted by the peri	mittee, the number o	of illicit activities fou	nd, and the			
	Proactive inspections for suspected illicit discharges	0						
	Inspections performed by Lee County SQG Program	0			ILA with Lee			
	Illicit discharges found during a proactive inspection	0			County			
	NOV/WL/citation/fines issued for illicit discharges found during proactive inspection	0			Enforcement			
	Report on the reactive investigation program as it relates to responding to reports of suspected illicit discharges, including the number of reports received, the number of investigations conducted, the number of illicit activities found, and the number and type of enforcement actions taken.							
	Reports of suspected illicit discharges received	0						
	Reactive investigations of reports of suspected illicit discharges etc.	0						
	Illicit discharges etc. found during reactive investigation	0			None reported			
	NOV/WL/citation/fines issued for illicit discharges etc. found during reactive investigation	0						
	Report the type of training activities, and the number of permittee personnel and contractors trained (both in-house and outside training) within the reporting year.							
	Personnel trained	0			No on site District personnel			
	Contractors trained	2	Lake Report		•			
Part III.A.7.d	Illicit Discharges and Improper Disposal — Spill Prevention and Response							
	Report on the spill prevention and response activities, including the number of spills	addressed.						
	Hazardous and non-hazardous material spills responded to	0						
	Report the type of training activities, and the number of permittee personnel and coryear.	ntractors trained (be	oth in-house and ou	tside training) withir	the reporting			

SECTION VII.	STORMWATER MANAGEMENT PROGRAM (SWMP) SUMMARY TABLE							
A.	B.	C.	D.	E.	F.			
Permit Citation/ SWMP Element	Permit Requirement/Quantifiable SWMP Activity	Number of Activities Performed	Documentation / Record	Entity Performing the Activity	Comments			
	Personnel trained	0			No on-site District personnel			
	Contractors trained	0			Estero Fire District			
Part III.A.7.e	Illicit Discharges and Improper Disposal — Public Reporting							
	Report on the public education and outreach activities that are performed or sponso public reporting of suspected illicit discharges and improper disposal of materials, in of materials distributed, and the number of Web site visits (if applicable).							
	Publicize the Lee County Complaint Hotline	1	District Website	District Manager				
	Brochures/Flyers/Fact sheets distributed	0						
	Neighborhood presentations: Number conducted	0						
	Neighborhood presentations: Number of participants	0						
	Newspapers & newsletters: Number of articles/notices published	0						
	Newsletters: Number of newsletters distributed	0			ILA with Lee			
	Public displays (e.g., kiosks, storyboards, posters, etc.)	0			County fo			
	Radio or television Public Service Announcements (PSAs)	0			Public			
	School presentations: Number conducted	0			Education an			
	School presentations: Number of participants	0			Outreach			
	Seminars/Workshops: Number conducted	0						
	Seminars/Workshops: Number of participants	0						
	Special events: Number conducted	0						
	Special events: Number of participants	0						
	Number of visitors to stormwater-related pages	0			Not tracked			
Part III.A.7.f	Illicit Discharges and Improper Disposal — Oils, Toxics, and Household Hazardous Waste Control							
	Report on the public education and outreach activities that are performed or sponso proper use and disposal of oils, toxics, and household hazardous waste, including the materials distributed, the amount of waste collected / recycled / properly disposed, a	ne type and number	of activities conduc	cted, the type and n				
	Publicize the Lee County Home Chemical Collection Program	1	District Website	District Manager				
	Brochures/Flyers/Fact sheets distributed	0		Ŭ				
	Neighborhood presentations: Number conducted	0			ILA with Lee			
	Neighborhood presentations: Number of participants	0			County for			
	Newspapers & newsletters: Number of articles/notices published	0			Public			
	Newsletters: Number of newsletters distributed	0			Education ar			
	Public displays (e.g., kiosks, storyboards, posters, etc.)	0			Outreach			
	Radio or television Public Service Announcements (PSAs)	0						

SECTION VII.	STORMWATER MANAGEMENT PROGRAM (SWMP) SUMMARY TABLE					
A.	B.		C.	D.	E.	F.
Permit Citation/ SWMP Element	Permit Requirement/Quantifiable SWMP Activity	Ac Per	nber of tivities formed	Documentation / Record	Entity Performing the Activity	Comments
	School presentations: Number conduct	ed	0			
	School presentations: Number of participar		0			
	Seminars/Workshops: Number conduct		0			
	Seminars/Workshops: Number of participar		0			
	Special events: Number conduct		0			
	Special events: Number of participar		0			-
	Storm sewer inlets newly marked/replace		0			
	Number of visitors to stormwater-related pag	es	0			Not Tracked
Part III.A.7.g	Illicit Discharges and Improper Disposal — Limitation of Sanitary Sewer Se	eepage				
	Report on the type and number of activities undertaken to reduce or eliminate S found and the number resolved, and the name of the owner of the sanitary sewe infiltration incidents into the MS4.	er system w				
	Owner of the sanitary sewer syste				T	1
	Activity to reduce/eliminate SSOs and I&I: (Sanitary sewer pipe inspect					
	for infiltration (linear fee	,,				Owned and
	Activity to reduce/eliminate SSOs and I&I: (Sanitary sewer pipe seale lined, and / or replaced (linear fee					operated by
	Activity to reduce/eliminate SSOs and I&I: (Sanitary sewer line brea					Lee County
	repaire					Utilities
	Activity to reduce/eliminate SSOs and I&I: (Septic systems remove	,	0			-
	SSO incidents discover		0	CDD	CDD	
	SSO incidents resolv	ed	0	Management log	Management	
	Inflow / infiltration incidents discover	ed	0			
	Inflow / infiltration incidents resolve	ed	0			
	For activities required by Part III.A.7: Provide an evaluation of the Stormwater M	lanagemen	Program a	according to Part VI.I	3.3 of the permit.	
Part III.A.7	Strengths: Gated entrances reduce risk					
Summary	Limitations: None					
	SWMP Revisions implemented to address limitations: N/A					
Part III.A.8.a	Industrial and High-Risk Runoff — Identification of Priorities and Procedur	es for Insp	ections			
	Report on the high risk facilities inventory, including the type and total number o	f high risk fa	acilities and	the number of facili	ties newly added ea	ach year.
	Report on the high risk facilities inspection program, including the number of ins	pections co	nducted ar	nd the number and ty	pe of enforcement	actions taken.
	Type of Facility	O Number of	Inspections Enforcement Actions			

SECTION VII.	STORMWATER MANAGEMENT PROGRAM (SWMP) SUMMARY	TABLE				
A.	В.		C.	D.	E.	F.
Permit Citation/ SWMP Element	Parmit Radiliramant/Ciliantitiania SWMP Activity	1	Number of Activities Performed	Documentation / Record	Entity Performing the Activity	Comments
	Operating municipal					
	Hazardous waste treatment, storage, disposal and (HWTSDR)	facilities				None in District
	EPCRA Title III, Section 313 facilit	<u> </u>				
	Facilities determined as high risk by the p	•				
Part III.A.8.b						
	Report the number of high risk facilities sampled.					
		ilities sampled	0			None in district
	For activities required by Part III.A.8: Provide an evaluation of the	Stormwater Mana	igement Program a	ccording to Part VI.I	B.3 of the permit.	
Part III.A.8	Strengths: None					
Summary	Limitations: None					
	SWMP revisions implemented to address limitations: N/A					
Part III.A.9.a	Construction Site Runoff — Site Planning and Non-Structural <u>Not applicable to CDDs, WCDs, and DD</u>	and Structural E	Best Management	Practices		
Part III.A.9.b	Construction Site Runoff — Inspection and Enforcement					
	Report on the inspection program for privately-operated and permi reporting year, the number of inspections of active construction site enforcement actions / referrals taken.					
	PERMITTEE SITES: Active cor	struction sites	0			
	PERMITTEE SITES: Pre-, During, and Post inspection sites for E&S and waste	ctions of active control BMPs	0			District
	PERMITTEE SITES: Percentage of active construction	sites inspected	0			Substantially
	PRIVATE SITES: Active con		0			built-out, No
	PRIVATE SITES: Pre-, During, and Post inspections of active sites for E&S and waste	control BMPs	0			District project sites
	PRIVATE SITES: Percentage of active construction	-	0			
	Enfor	cement Action	0			
Part III.A.9.c	Construction Site Runoff — Site Operator Training					
Part III.A.9.c	Construction Site Runoff — Site Operator Training Report the type of training activities, the number of inspectors, site	plan reviewers a	nd site operators tr	ained (both in-house	e and outside trainir	ng).
Part III.A.9.c		DEP	Annual	ained (both in-house	e and outside trainin	ng).
Part III.A.9.c		-		ained (both in-house	e and outside trainin	2 previously
Part III.A.9.c	Report the type of training activities, the number of inspectors, site	DEP Certification	Annual	ained (both in-house	e and outside trainin	

SECTION VII.	STORMWATER MANAGEMENT PROGRAM (SWMP) SUMMARY TABLE							
A.	B.	C.	D.	E.	F.			
Permit Citation/ SWMP Element	Parmit Radiliramant/Ciliantitiania SWMP Activity	Number of Activities Performed	Documentation / Record	Entity Performing the Activity	Comments			
	For activities required by Part III.A.9: Provide an evaluation of the Stormwater Management Program according to Part VI.B.3 of the permit.							
Part III.A.9	Strengths: Construction 100% complete							
Summary	Limitations: None							
	SWMP revisions implemented to address limitations: N/A							

SEC	CTION VIII. CHANG	SES TO THE STORMWATER MANAGEMENT PROGRAM (SWMP) ACTIVITIES (Not Applicable In Year 4)
Α.	Permit Citation/ SWMP Element	Proposed Changes to the Stormwater Management Program Activities Established as Specific Requirements Under Part III.A of the Permit (Including the Rationale for the Change) — REQUIRES DEP APPROVAL PRIOR TO CHANGE IF PROPOSING TO REPLACE OR DELETE AN ACTIVITY.
В	Permit Citation/ SWMP Element	Changes to the Stormwater Management Program Activities NOT Established as Specific Requirements Under Part III.A of the Permit (Including the Rationale for the Change)
В.		

SEC	TION IX.	TMDL Status Rep	ort						
			arizing the status of the fall prioritized for TM		clude a list of prioritiz	zed TMDLs and their n	nonitoring and imp	elementation schedule	e; and include the
A.	WBID Number	Segment/ Waterbody/ Basin	Pollutant of Concern	TMDL DEP / EPA	Percent Reduction (WLA)	Priority Rank	Priority Outfall	Monitoring Summary / BPCP Due Date	Supplemental SWMP Due Date
	No TMDL Waterbody					1		(Year 3 AR)	(Year 4 AR; N/A) if BPCP)
		 	 		_	+			
	TMDL water by Year 3: Subm	body during the rep nit a Monitoring dat		umulatively since the of the office (if applicable).		ve occurred for the pol ntal SWMP was implen		n being discharged fr	om the MS4 to the
В.	WBID Number	Pollutant of Concern	Monitoring Summary / BPCP Submitted	Supplemental SWMP Submitted	F	Projected load reduct	tions OR Actual I	oad reductions to da	ate
			(Year 3 AR)	(Year 4 AR; N/A if BPCP)					
			 						
C.					<u> </u>				
	Provide a brie	ef statement as to t	the status of TMDL i	implementation accord	ding to Part VIII.B. o	of the permit (e.g. statu	s of monitoring to	validate WLA):	
	The receiving	ı water for River Ri	idae Community De	velonment District stor	rmwater system is th	he Estero River. A r evi	iew of the weh link	rs contained in the NF	PDFS permit to
	assist in the id	dentification of loca	al EPA established o		DLs was conducted a	and the Estero River is			
		, ,							

Provide a brief statement as to the status of monitoring plan implementation:

Water quality monitoring for River Ridge CDD uses data from the Lee County Water Monitoring Program at station 47A-4GR. This station is located on the Estero River in Lee County, Florida. Monitoring at this station occurs monthly and is analyzed for Chlorophyll-a, Biochemical Oxygen Demand, Cadmium, Chloride, Color, Specific Conductance, Copper, Dissolved Oxygen, Fecal Coliform, Enterococci, Ammonia, Nitrite, Nitrate, Nitrate+Nitrite, Ortho-Phosphorus, Lead, pH, Silica, Temperature, Total Kjeldahl Nitrogen, Total Nitrogen, Total Phosphorus, Total Suspended Solids, Turbidity, and Zinc.

Reporting year summary:

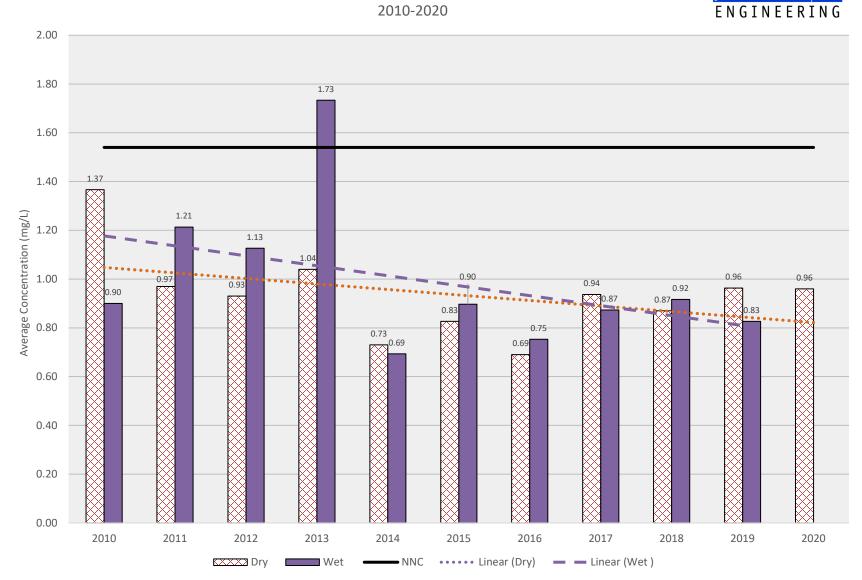
River Ridge CDD uses data from Lee County monitoring station 47A-4GR to determine water quality. 47A-4GR is located nearby the community on the Estero River. Total nitrogen (TN), total phosphorus (TP), chlorophyll-a (Chl-a), and biochemical oxygen demand (BOD) data have been analyzed to summarize water quality. The wet and dry season concentrations were reviewed for the reporting period and include July, August, and September of 2019, and January, February, and March of 2020. The average concentrations observed in the wet season of 2019 were less than or equal to the average concentrations from the previous wet season: TN (0.83 mg/L down from 0.92 mg/L), TP (0.02 mg/L down from 0.05 mg/L), Chl-a (1.1 mg/m³ down from 9.5 mg/m³), and BOD (0.9 mg/L for both years). TN and TP were both well below their respective Numeric Nutrient Criteria (NNC) threshold values of 1.54 mg/L and 0.12 mg/L respectively. Chl-a was also well below the threshold of 20 mg/L. The wet season value for BOD was only 0.9 mg/L. The dry season value for BOD was 0.7 mg/L. No NNC exists for BOD. Dry season concentrations for TN, TP, Chl-a, and BOD were also less than or equal to the average concentrations from the previous year: TN (0.96 mg/L for both years), TP (0.04 mg/L down from 0.06 mg/L), Chl-a (6.6 mg/m³ down from 14.6 mg/m³), and BOD (0.7 mg/L down from 1.2 mg/L).

Long-term summary:

Water quality for River Ridge was analyzed using samples collected from nearby Lee County monitoring station 47A-4GR on the Estero River over a 10-year period from the wet season of 2010 through the dry season of 2020. Wet season trends for TN, TP, and BOD concentrations show a slight decrease over the 10-year period, while trends Chl-a show a slight increase. Dry season concentrations of TN, TP, Chl-a, and BOD show decreasing trends.

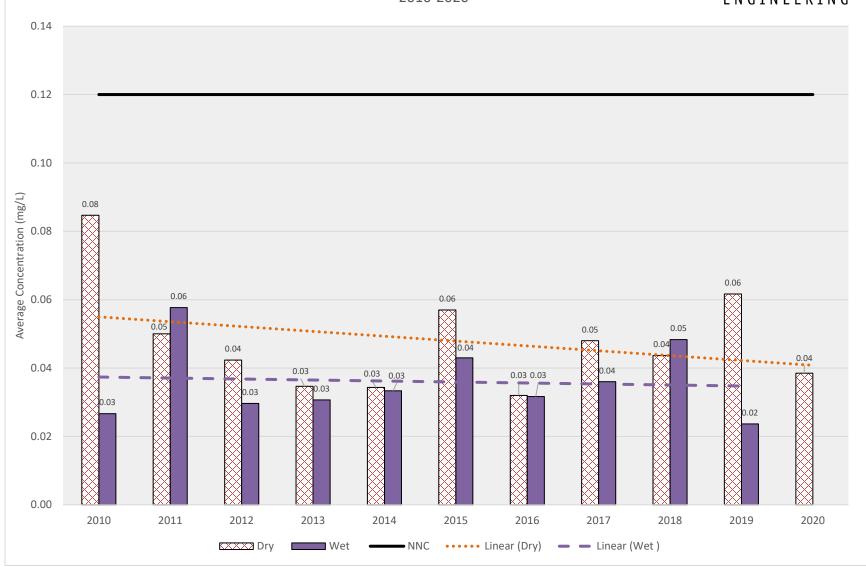


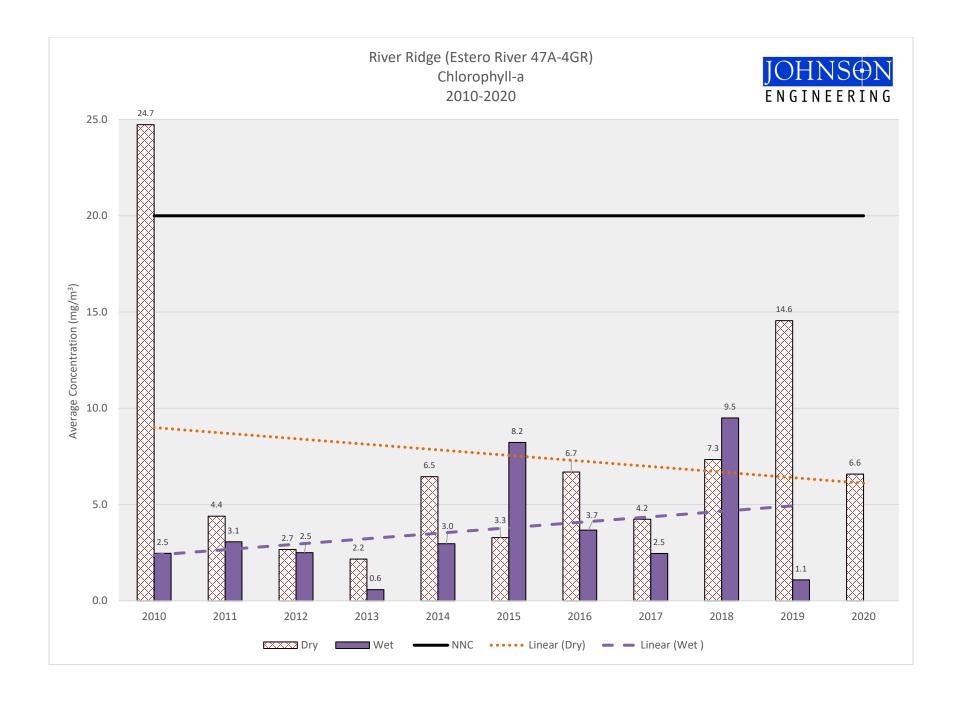







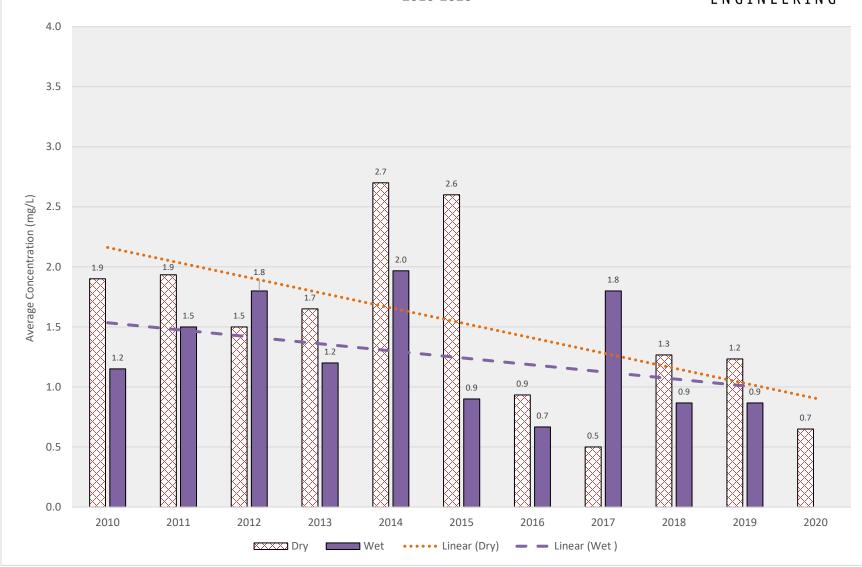












River Ridge Community Development District Cycle 4 Year 3 Annual Loading (lbs/yr) From Stormwater for River Ridge CDD

			CONST	ITUENT		
	BOD	TSS	TP	TN	Cu	Zn
LD Residential	0.0	0.0	0.0	0.000	0.000	0.000
SF Residential	2,008.6	8,917.0	91.6	569.104	4.261	15.825
MF Residential	2,488.1	16,011.5	114.5	483.801	2.073	18.200
Low Commercial	722.4	5,810.5	18.5	110.431	1.548	6.915
High Commercial	0.0	0.0	0.0	0.000	0.000	0.000
Light Industrial	0.0	0.0	0.0	0.000	0.000	0.000
Highway	0.0	0.0	0.0	0.000	0.000	0.000
General Agriculture	0.0	0.0	0.0	0.000	0.000	0.000
Pasture	0.0	0.0	0.0	0.000	0.000	0.000
Citrus	0.0	0.0	0.0	0.000	0.000	0.000
Row Crops	0.0	0.0	0.0	0.000	0.000	0.000
Undeveloped Natural	113.8	682.7	8.1	91.439	0.000	0.000
Mining/Extractive	0.0	0.0	0.0	0.000	0.000	0.000
Annual Loading	5,333.0	31,421.8	232.7	1,254.8	7.9	40.9

Note: The Cycle 4 Land Uses are identical to the Cycle 3 Land Uses. Pollutant Loading Calculation is equal.

RIVER RIDGE COMMUNITY DEVELOPMENT DISTRICT

6

RIVER RIDGE COMMUNITY DEVELOPMENT DISTRICT FINANCIAL STATEMENTS UNAUDITED SEPTEMBER 30, 2020

RIVER RIDGE COMMUNITY DEVELOPMENT DISTRICT BALANCE SHEET GOVERNMENTAL FUNDS SEPTEMBER 30, 2020

	General Fund		Special Revenue Fund		Total Governmental Funds	
ASSETS						
Cash						
SunTrust						
Operating	\$	63,171	\$	-	\$	63,171
Loan account 2019		-		75,316		75,316
SRF - Pelican Sound		-		158,442		158,442
Florida Community Bank						
Note reserve 2016		-		10,000		10,000
Note reserve 2019		-		10,000		10,000
Prepaid expense		7,433				7,433
Total assets	\$	70,604	\$	253,758	\$	324,362
LIABILITIES						
Liabilities	•	0.400	•	0.400	•	0.040
Accounts payable	\$	3,186	\$	6,126	\$	9,312
Accrued wages payable		1,077				1,077
Total liabilities		4,263		6,126		10,389
FUND BALANCE						
Unassigned		66,341		247,632		313,973
Total fund balance		66,341		247,632		313,973
				,		· · · · · ·
Total liabilities and fund balance	\$	70,604	\$	253,758	\$	324,362

RIVER RIDGE COMMUNITY DEVELOPMENT DISTRICT STATEMENT OF REVENUES, EXPENDITURES, AND CHANGES IN FUND BALANCES - GENERAL FUND FOR THE PERIOD ENDED SEPTEMBER 30, 2020

	Current	Year		% of
	Month	to Date	Budget	Budget
REVENUES				
Assessment levy	\$	- \$ 216,688	\$ 214,346	101%
Interest & miscellaneous		1,642	750	219%
Total revenues		1 218,330	215,096	102%
EXPENDITURES				
Administrative				
Supervisors	1,07	7 9,258	10,918	85%
Management/accounting	4,28	4 51,408	51,408	100%
Audit		- 4,544	7,100	64%
Special assessment preparation		- 6,500	6,500	100%
Legal fees	764	4,764	10,000	48%
Engineering	2,434	17,622	10,000	176%
NPDES reporting filing	5,150	17,575	13,000	135%
Telephone	33	3 400	400	100%
Postage	1,49	5 2,564	1,000	256%
Insurance		- 7,049	6,986	101%
Printing & binding	62	2 750	750	100%
Legal advertising	1,890	3,105	1,000	311%
Office expenses & supplies	160	166	-	N/A
Contingencies	10	3 219	4,000	5%
Subscriptions & memberships		- 175	175	100%
Website maintenance		- 705	705	100%
ADA website compliance		- 199	200	100%
Property taxes		<u>-</u> 9	<u> </u>	N/A
Total administrative	17,37	1 127,012	124,142	102%
Field services				
Other contractual - field management				
Q&A	21	7 2,601	2,601	100%
Contingencies			1,000	0%
Other contractual	7,33	5 45,215	40,000	113%
Street lighting	57		4,500	113%
Plant replacement		- 765	4,000	19%
Street sweeping	10,000	10,000	10,000	100%
Roadway repairs	·		2,500	0%
Aquascaping		- 11,949	20,000	60%
Total field services	18,12	7 75,608	84,601	89%

RIVER RIDGE COMMUNITY DEVELOPMENT DISTRICT STATEMENT OF REVENUES, EXPENDITURES, AND CHANGES IN FUND BALANCES - GENERAL FUND FOR THE PERIOD ENDED SEPTEMBER 30, 2020

	Current Month	Year to Date	Budget	% of Budget
Other fees and charges				
Property appraiser	-	1,571	1,725	91%
Tax collector	-	2,277	2,588	88%
Total other fees and charges		3,848	4,313	89%
Subtotal expenditures: general	35,498	206,468	213,056	97%
Net change in fund balances Fund balances - beginning	(35,497)	11,862	2,040	
Unassigned	101,838	54,479	39,524	
Fund balances - ending				
Unassigned	66,341	66,341	41,564	
Fund balances - ending	\$ 66,341	\$ 66,341	\$ 41,564	

RIVER RIDGE

COMMUNITY DEVELOPMENT DISTRICT STATEMENT OF REVENUES, EXPENDITURES, AND CHANGES IN FUND BALANCES: SPECIAL REVENUE FUND - PELICAN SOUND PROGRAM FOR THE PERIOD ENDED SEPTEMBER 30, 2020

	Current Month	Year to Date	Budget	% of Budget
REVENUES				
Assessment levy: Pelican Sound	\$ -	\$ 473,684	\$ 473,500	100%
Interest & miscellaneous: Pelican Sound	2	141	500	28%
Total revenues	2	473,825	474,000	100%
EXPENDITURES				
Professional services				
Audit	-	2,556	4,000	64%
Legal	-	691	5,000	14%
Engineering	-	-	20,000	0%
Contingencies	55	607	-	N/A
Total professional services	55	3,854	29,000	13%
Other contractual				
Field management	417	5,000	5,000	100%
Lake/wetland	18,723	81,756	95,000	86%
Drainage pipe annual inspection and cleaning	-	50,461	35,000	144%
Lake bank remediation	-	14,987	30,000	50%
Capital outlay		178,476	90,000	198%
Roadway resurfacing- loan repayment	-	131,308	140,000	94%
Roadway RM/traffic calming	-	16,668	15,000	111%
Contingencies	-	1,020	35,000	2%
Total other contractual	19,140	479,676	445,000	108%
Total expenditures	19,195	483,530	474,000	102%
Net change in fund balances	(19,193)	(9,705)	_	
Fund balances - beginning				
Unassigned	266,825	257,337	143,968	
Fund balances - ending				
Unassigned	247,632	247,632	143,968	
Fund balances - ending	\$ 247,632	\$ 247,632	\$ 143,968	

RIVER RIDGE COMMUNITY DEVELOPMENT DISTRICT CHECK REGISTER SEPTEMBER 2020

River Ridge CDD Check Detail September 2020

Туре	Num	Date	Name	Account	Paid Amount	Original Amount
Bill Pmt -Check	СВР	09/22/2020	FPL	151.002 · Suntrust		-287.59
Bill	55697-04520 082720	09/21/2020		538.431 · Street Lig	-287.59	287.59
TOTAL					-287.59	287.59
Bill Pmt -Check	5897	09/22/2020	EGIS INSURANCE & RISK ADVISORS	151.002 · Suntrust		-7,433.00
Bill	11831	09/21/2020		155.000 · Prepaid E	-7,433.00	7,433.00
TOTAL					-7,433.00	7,433.00
Bill Pmt -Check	5898	09/22/2020	HOLE, MONTES, INC.	151.002 · Suntrust		-38.75
Bill	82984	09/21/2020		519.320 · Engineeri	-38.75	38.75
TOTAL					-38.75	38.75
Bill Pmt -Check	5899	09/22/2020	NEWS PRESS	151.002 · Suntrust		-1,890.43
Bill	0003486396	09/21/2020		519.480 · Legal Adv	-1,890.43	1,890.43
TOTAL					-1,890.43	1,890.43
Bill Pmt -Check	5900	09/22/2020	SOLITUDE LAKE MANAGEMENT	151.003 · SRF - Pel		-8,199.00
Bill Bill	PI-A00471060 PI-A00476169	09/21/2020 09/21/2020		539.021 · Lake/Wet 539.021 · Lake/Wet	-7,449.00 -750.00	7,449.00 750.00
TOTAL					-8,199.00	8,199.00
Bill Pmt -Check	5901	09/24/2020	BAYSIDE IMPROVEMENT DISTRICT	151.002 · Suntrust		-10,000.00
Bill	2020	09/24/2020		538.500 · Street Sw	-10,000.00	10,000.00
TOTAL					-10,000.00	10,000.00
Bill Pmt -Check	5902	09/24/2020	FEDEX	151.002 · Suntrust		-6.99
Bill	7-084-13318	09/24/2020		519.410 · Postage	-6.99	6.99
TOTAL					-6.99	6.99

River Ridge CDD Check Detail September 2020

Туре	Num	Date	Name	Account	Paid Amount	Original Amount
Bill Pmt -Check	5903	09/24/2020	JOHNSON ENGINEERING, INC.	151.002 · Suntrust		-5,150.00
Bill Bill	200444741-018 9 20044471-018-8	09/24/2020 09/24/2020		538.300 · NPDES P 538.300 · NPDES P	-3,370.00 -1,780.00	3,370.00 1,780.00
TOTAL					-5,150.00	5,150.00
Bill Pmt -Check	5904	09/24/2020	LAZS LAWN SERVICE INC.	151.002 · Suntrust		-4,209.00
Bill	2721	09/24/2020		538.340 · Other Co	-4,209.00	4,209.00
TOTAL					-4,209.00	4,209.00
Bill Pmt -Check	5905	09/24/2020	PRESSTIGE PRINTING	151.002 · Suntrust		-1,409.11
Bill	132771	09/24/2020		519.410 · Postage	-1,409.11	1,409.11
TOTAL					-1,409.11	1,409.11
Bill Pmt -Check	5906	09/24/2020	WOODWARD, PIRES AND LOMBAR	151.002 · Suntrust		-504.90
Bill Bill	9620 9357	09/24/2020 09/24/2020		514.310 · Legal Fees 514.310 · Legal Fees	-489.30 -15.60	489.30 15.60
TOTAL					-504.90	504.90
Bill Pmt -Check	5907	09/24/2020	WRATHELL, HUNT AND ASSOCIATE	151.002 · Suntrust		-4,796.50
Bill	2019-1495	09/24/2020		513.311 · Managem 519.411 · Telephone 519.470 · Printing a 538.336 · Q & A 539.020 · Field Man	-4,098.77 -31.89 -59.80 -207.38 -398.66	4,284.00 33.33 62.50 216.75 416.67
TOTAL					-4,796.50	5,013.25
Bill Pmt -Check	5908	09/24/2020	M.R.I. UNDERWATER SPECIALISTS,	151.003 · SRF - Pel		0.00
TOTAL					0.00	0.00
Bill Pmt -Check	5909	09/24/2020	SOLITUDE LAKE MANAGEMENT	151.003 · SRF - Pel		-7,524.00
Bill	PI-A00457856	09/24/2020		539.021 · Lake/Wet	-7,449.00	7,449.00

River Ridge CDD Check Detail September 2020

Туре	Num	Date	Name	Account	Paid Amount	Original Amount
Bill	PI-A00465925	09/24/2020		539.021 · Lake/Wet	-75.00	75.00
TOTAL					-7,524.00	7,524.00
Bill Pmt -Check	5910	09/24/2020	WRATHELL, HUNT AND ASSOCIATE	151.003 · SRF - Pel		-216.75
Bill	2019-1495	09/24/2020		513.311 · Managem 519.411 · Telephone 519.470 · Printing a 538.336 · Q & A 539.020 · Field Man	-185.23 -1.44 -2.70 -9.37 -18.01	4,284.00 33.33 62.50 216.75 416.67
TOTAL					-216.75	5.013.25

RIVER RIDGE COMMUNITY DEVELOPMENT DISTRICT

DRAFT

MINUTES OF MEETING 1 2 **RIVER RIDGE** 3 COMMUNITY DEVELOPMENT DISTRICT 4 5 The Board of Supervisors of the River Ridge Community Development District held a 6 Virtual Public Meeting on September 22, 2020 at 1:00 p.m., via Zoom, at 7 https://us02web.zoom.us/j/81766528376?pwd=bXdRaHd3dTBrSHIRVmExbVhCNzM4UT09, and 1-929-205-6099, Meeting ID 817 6652 8376, Passcode: 361718 for both. 8 9 10 Present were: 11 12 **Bob Schultz** Chair 13 Terry Mountford Vice Chair 14 Larry Fiesel **Assistant Secretary** Kurt Blumenthal 15 **Assistant Secretary** James Gilman 16 **Assistant Secretary** 17 18 Also present were: 19 20 **Chuck Adams** District Manager 21 Cleo Adams Assistant District Manager 22 Tammie Smith **Operations Manager** 23 **Tony Pires District Counsel** 24 Charlie Krebs District Engineer 25 Jim Dougherty **SOLitude Lake Management** 26 Eric Long **PSGRC General Manager** 27 John Graft Resident/PSGRC Board President 28 29 30 Call to Order/Roll Call FIRST ORDER OF BUSINESS 31 32 Mrs. Adams called the meeting to order at 1:00 p.m. Supervisors Schultz, Mountford, 33 Gilman and Blumenthal were present. Supervisor Fiesel was not present at roll call. In 34 consideration of the COVID-19 pandemic, this meeting was being held virtually, via Zoom, and telephonically, as permitted under the Florida Governor's Executive Orders, which allow local 35 governmental public meetings to occur virtually and telephonically. The meeting was advertised 36 to be held virtually and telephonically and the meeting agenda was posted on the District's 37

Mr. Fiesel joined the meeting.

38

39

website.

members of the Pelican Sound Community to partake in the initial discussions on September

28th. Mr. Krebs was directed to attend the meeting, on behalf of the CDD.

70

71

72

	RIVER	RIDGE CDD	DRAFT		September 22, 202	20
73 74 75 76 77 78 79	FOUR	TH ORDER OF BUSINESS	Des Reg Sup 202 Dat	gular Meetings pervisors of the 20/2021 and Prote te	Times and Locations for the Board of District for Fiscal Ye oviding for an Effective	or of ar ve
80	6 11	Mrs. Adams presented Resoluti		d read the title.	Mr. Pires asked for th	ıe
81	follow	ving change to Resolution 2020-07				
82 83		Section 2: Insert "The Village of	Estero" after "L	ee County"		
84 85 86 87 88		On MOTION by Mr. Fiesel an Resolution 2020-07, as amende Regular Meetings of the Board 2020/2021 and Providing for an	ed, Designating I of Superviso	Dates, Times a	and Locations for	
89 90 91 92	FIFTH	ORDER OF BUSINESS	Sta	ceptance of tements as of A	_	
93		Mrs. Adams presented the Ur			-	
94	Assess	sment revenue collections were a	102%. Mrs. A	dams responded	d to a question regardir	ηg
95 96	"Lake	bank remediation" items in the Cl	eck Register. T	he financials we	re accepted.	
97 98 99	SIXTH	ORDER OF BUSINESS	• •	proval of August arings and Meet	t 25, 2020 Virtual Pub ing Minutes	lic
100		Mrs. Adams presented the A	igust 25, 2020) Virtual Public	Hearings and Meeting	ng
101	Minut	es. The following change was mad	e:			
102		Line 165: Change "\$198%" to "1)8%"			
103		Line 182: Insert "Mr. Mountford	' before "asked	"		
104		Mr. Mountford asked about the	letter to resid	ents informing t	hem of the change fro	m
105	the o	riginally proposed Fiscal Year 202	1 budget to N	1r. Blumenthal's	alternative budget. M	1r.
106	Adam	s stated the letter would be comp	eted and maile	d in the coming	week.	
107						
108 109 110		On MOTION by Mr. Gilman and August 25, 2020 Virtual Public were approved.	-			

RIVER RIDGE CDD

Active Action and Agenda Items

- 112 Items 1, 2, 3, 4, 5, 6, 7 and 8 were ongoing.
- 113 Item 4: Mr. Krebs was still trying to meet with a Collier Paving representative to 114 conduct a walkthrough and review pricing. He would contact Mr. DeMarco.
 - Item 5: The sign was approved for installation but was not installed as of last week, when the control structures were checked. Mr. Krebs would email Jim at Lykens.
 - Item 6: Mr. Adams recommended renting a grinder for \$750 per week versus purchasing one for \$5,000 to \$6,000. Mr. Long stated that all sidewalks were currently being pressure-washed and, afterwards, a visual inspection would be conducted and, if needed, a grinder would be requested.

121

111

115

116

117

118

119

120

SEVENTH ORDER OF BUSINESS

Staff Reports

122123124

125

126

127

128

129

130

131

132

A. District Counsel: Woodward Pires & Lombardo, P.A.

Mr. Pires stated he previously provided Mr. Adams with the Attorney General's opinion regarding a request that Mr. Pires submitted on behalf of his client, Gateway Services CDD. The question was regarding whether or not, with respect to roads owned or dedicated back to the Gateway Services CDD, the District may transfer, deed, convey or otherwise dispose of the roads and gatehouses from a single residential community to a not-for-profit POA, HOA or condominium association. The Attorney General's opinion and summary was that a District does not have the authority to sell, transfer or otherwise dispose of District roads to a not-for-profit organization. Mr. Pires would email the opinion to Management for distribution.

133 B. District Engineer: Hole Montes, Inc.

- 134 Mr. Krebs reported the following:
- 135 The water management system was inspected after a recent storm.
- 136 > The new control structures were operating properly; water was pouring out of them.
- The water, except for the Pinehurst entrance, receded to a grade elevation. Water was still pouring out of the inlets at the Pinehurst entrance and moving north.
- The dry detention areas on the north side of Pelican Sound were still full of water and the water and grades on Pelican Sound Boulevard were at the inlets so that area was not receding as well as the other basin.

166167

142

143

144

145

146

147

148

149

150

151

152

153

154

155

156

157

158

159

160

161

162

163

164

165

NINTH ORDER OF BUSINESS Adjournment

168169170

There being nothing further to discuss, the meeting adjourned.

171

172173

On MOTION by Mr. Fiesel and seconded by Mr. Gilman, with all in favor, the meeting adjourned at 1:48 p.m.

	RIVER RIDGE CDD	DRAFT	September 22, 2020
174			
175			
176			
177			
178			
179			
180	Secretary/Assistant Secretary	Chair/Vice Chair	

RIVER RIDGE CDD

ACTIVE ACTION AND AGENDA ITEMS

From 09.22.20 Meeting – for 10.27.20 Agenda

1.	CONTINUING	ACTION: Speakers to identify themselves.
2.	CONTINUING	AGENDA: Traffic calming discussion. As of 09.24.19 Mr. Childers to remind residents about 15 MPH zone, etc.
3.	ACTION	09.24.19 The work required on Corkscrew would be postponed until the spring. Repair of broken and tarred pavers would be scheduled in the meantime. As of 12.10.19 long range plan is complete. As of 06.23.20 work was postponed until spring of 2022. ONGOING
4.	ACTION	As of 08.25.20 Mr. Krebs reviewed the Collier Paving proposal, confirming that that the asphalt is \$3,200, excluding mobilization and \$14,000 in sidewalk repairs is almost completed. He would discuss the whereabouts of the 150' of removed sidewalk and pricing with the contractor and provide an update at the next meeting. ONGOING
5.	ACTION	05.26.20 Mr. Krebs to have verbiage added to existing speed limit signs to warn drivers to Yield Ahead. As of 8.25.20 The proposal was executed and forwarded to the contractor ONGOING
6.	ACTION	08.25.20 Mr. Ad ams to draft a letter to the Residents within Pelican Sound regarding the reduction in the budget and the changes that were made, to include the long-range plan through 2022. Letter to be sent via email though Eric Long, PSGRC. ONGOING
7.	ACTION	06.23.20 The Club to do an additional sidewalk inspection, in addition to the semi-annual sidewalk inspections, so that the sidewalks are inspected at least quarterly. Mr. Adams to obtain pricing for a grinder for sidewalk repairs. As of 9.22.20 The District could either rent a grinder for \$750 per week or purchase one for \$5,000 or \$6,000. ONGOING
8.	ACTION	06.23.20 Mrs. Adams to review Lake E8-A on a yearly basis specific to bank erosion concerns. ONGOING
9.	ACTION	09.22.20 Mr. Krebs to attend a Go-to Meeting with the Village of Estero on September 28, 2020 at 10:00 a.m. and report back to the Board.

ONGOING

RIVER RIDGE CDD

ACTIVE ACTION AND AGENDA ITEMS

From 09.22.20 Meeting – for 10.27.20 Agenda

10. ACTION/AGENDA 09.22.20 Mrs. Adams to pre-order the MRI Inspection and pipe cleaning at 35% for \$43,450. Add the Culvert Inspection and Pipe Cleanout as an annual agenda item for Board approval and to the Key Activity Dates. ONGOING

11. ACTION

9.22.20 Staff to inspect two locations in Pelican Sound, at 21250 Pelican Sound Drive and 21730 Sound Way, where the street surface is compromised and report their findings. **ONGOING**

RIVER RIDGE COMMUNITY DEVELOPMENT DISTRICT

86



Wrathell, Hunt and Associates, LLC

TO: River Ridge Board of Supervisors

FROM: Cleo Adams – Assistant District Manager

DATE: October 27, 2020

SUBJECT: Field Operations

<u>Lake/Wetland Contract</u>: The contract with Solitude Lake Maintenance is set to expire December 31st. Solitude has indicated that they will hold their fees should the board not go out to RFP. The current contract is \$89,388.00 – this includes the lease agreement.

<u>Culvert/Interconnecting Pipes Project</u>: As approved at last month's meeting, this project commenced in October, and is scheduled to be completed in the next two weeks. The total cost is \$46,450.00, against a budget of \$35K.

<u>Note:</u> The Board will need to revisit this exercise in the Spring, to determine how this will be paid for under the 20/21 budget. The inspections are on the schedule to be completed in April 2021.

Update from Annual Audit:

<u>Lake E8-C</u> required regrading. The cost to complete this project was \$450.00. Littorals will be installed under our 20/21 budget.

<u>Littoral Planting</u>: Staff identified Lakes E8A, H1-B, H1-A, E3-C and E1-E. Cost to install \$6,720.00 and will be scheduled under the new budget.

<u>Aeration Reporting:</u> As previously discussed, Solitude has implemented a monthly reporting document for the Technicians in the field.

<u>Dry Retention:</u> Removal of our populated Pond Apple trees will be scheduled under the 20/21 budget for a cost of \$7,600.00. And will be completed after the rainy season this fall.

RIVER RIDGE COMMUNITY DEVELOPMENT DISTRICT

RIVER RIDGE CDD Key Activity Dates Updated: October 2020

Description	Reference	Submit To	Due Date	MONTH/DATE
FPL and Outfall Ditch	SOP	N/A	Quarterly reviews and maintenance performed as required. Maintenance completed 8/25/20	Jan/May/ July/Oct
Bubble-Up Structures located between Gleneagles/Golf Course within the Dry Detention	SOP	N/A	Quarterly reviews and maintenance performed as required. Maintenance completed 8/25/20	Jan/May/July/Oct
Street Sweeping @ 5 MPH	SOP	N/A	Weekly December 1 through February & 2 x's per week March thru April 31, Bi weekly remainder of the year. Street Sweeper provides their gate pass to the Forman with each visit.	January thru December
Aeration Inspection Review and Reporting	SOP	N/A	Bi-Annual Inspection will be scheduled in July with the second inspection schedule in November.	November/July 2021
Annual Letter to the Residents		All Residents as well as PSGRC Staff	Annual news letter to be distributed to all residents during the January/February time frame providing past projects & accomplishments as well as upcoming events. Board of Supervisors to provide information to District Staff in a timely manner in order to be included in the Newsletter. Newsletter are to be emailed to Pelican Sound GM, Meadows Representaive and Mailed to Estero Property Owners Association only.	2/15/2021
NPDES Report Filing	SOP	N/A	As mandated, the District must participate in the National Pollutant Discharge Elimination System Program. It is designed to improve storm water quality through construction activity monitoring, periodic facility review and inspection, public education, etc.	10/1/2020 - Agenda Item - Presentation in October
Lake Littoral Plantings	SOP	N/A	Review of ponds for littoral supplemental planting was completed on June 23rd. Staff has obtained cost to plant E8-A, H1-B, H1-A, E3-C and E1-E - \$6,720.00. This project to be scheduled under the 2020/21 Budget.	10/1/2020
Lake & Dry Retention Audit Report	SOP	N/A	Annual inspection and report of all District owned lakes & Dry Retention. Report includes review of specific items related to water quality, lake maintenance deficiencies, littoral plant health and population, structural integrity of lake banks and pipework, aerator operation and any unauthorized activities in or adjacent to the lakes.	6/1/2021
Lake Bank Remediation	SOP	N/A	Continue to monitor E8-C for future repairs.	6/1/2021
Certificate of District Registered Voters	190(3)(a)(d)	District receives annually from the local Supervisor of Elections	Due April 15th of each year and must be read into the record at a regularly scheduled meeting (no additional filing is required)	4/15/2021

Culvert/Interconnecting Drain Pipe Inspection and cleanout	SOP	N/A	Annual inspection and report of all District roadside catch basins, interconnect piping and outfall structures. Culvert/Catch basins project. Inspections to commence on Monday, June 29th and completed on Friday, July 3rd. Cleaning to follow upon receipt of the report/proposal. Note: Moving forward, this is to be yearly agenda item for Board's consideration. Yearly cleaning to be completed in May.	June 2020 Inspection/Cleaning October 2020
Corkscrew Projects	SOP	N/A	Project to be scheduled in May 2021 - Pavers at Round-about	May-21
Road & Gutter Inspections	SOP	N/A	Annual Inspection to be completed by the District Engineer during the month of October.	October 2020.
Sidewalk Inspections	SOP	N/A	Semi-Annual Inspection complete in May 2020 by the PSGRC, and by the District Engineer November 2020. Club requested to conduct one additional inspection. Note: Sidewalk grinder to be rented @ a cost of \$750.00 per week as necessary.	January/May/November
(8) Tee Box Canna Lilly	SOP	N/A	Staff to mow Canna Lilly at this location on an annual basis as may be necessary at the end of rainy season.	10/1/2020
Annual Financial Report	190.008/218.32 & 39	Florida Department of Financial Services	45 days after the completion of the Annual Financial Audit but no more than 9 month's after the end of Fiscal Year.	6/1/2021
Proposed Budget	189.016, 189.418 & 200.065	Due to local governing authority (county or municipality)	Due to local governing authority (county or municipality) by June 15 each year. Long Range Capitol Improvements forecast to include landscape plans from the PSGRC.	6/15/2021
Assessment Roll Certification	Local County Requirement		For most counties, submission and certification of the annual assessment roll is due by September 15th of each year.	9/15/2020
Insurance Renewal	SOP	N/A	Bind Insurance for upcoming Fiscal year with an effective of October 1st thru September 30th	10/1/2020
Adopted Budget	189.016, 189.418 & 200.065	Due to local governing authority (county or municipality)	Due to local governing authority (county or municipality) by October 1st each year.	10/1/2020

RIVER RIDGE COMMUNITY DEVELOPMENT DISTRICT

RIVER RIDGE COMMUNITY DEVELOPMENT DISTRICT

BOARD OF SUPERVISORS FISCAL YEAR 2020/2021 MEETING SCHEDULE

LOCATION

River Club Conference Center (upstairs above the Fitness Center) 4784 Pelican Sound Boulevard, Estero, Florida 33928

DATE	POTENTIAL DISCUSSION/FOCUS	TIME	ROOM
October 27, 2020	Regular Meeting	1:00 PM	Sound
	ing: https://us02web.zoom.us/j/89481350560		S 0560
Dial by	your location: 1-929-205-6099 Meeting I	D: 894 8135 0560	
November 17, 2020*	Regular Meeting	1:00 PM	Sound
D	Day In 1840 March	4 00 554	6
December 8, 2020**	Regular Meeting	1:00 PM	Sound
January 26, 2021	Regular Meeting	1:00 PM	Sound
February 23, 2021	Regular Meeting	1:00 PM	Sound
March 23, 2021	Regular Meeting	1:00 PM	Sound
April 27, 2021	Regular Meeting	1:00 PM	Sound
May 25, 2021	Regular Meeting	1:00 PM	Sound
June 22, 2021	Regular Meeting	1:00 PM	Sound
July 27, 2021	Regular Meeting	1:00 PM	Sound
August 24, 2021	Public Hearing & Regular Meeting	1:00 PM	Sound
748431 27, 2021	i danc ireating & Regular Meeting	1.001141	Journa
September 28, 2021	Regular Meeting	1:00 PM	Sound

*Exceptions

November meeting is two weeks earlier to accommodate the Thanksgiving holiday. December meeting is two weeks earlier to accommodate the Christmas holiday.

In the event that the COVID-19 public health emergency prevents the meetings from occurring in-person, the District may conduct the meetings by telephone or video conferencing communications media technology pursuant to governmental orders, including but not limited to Executive Orders 20-52, 20-69, 20-150, 20-179 and 20-193 issued by Governor, and any extensions or supplements thereof, and pursuant to Section 120.54(5)(b)2., Florida Statutes.